# **SAUGUS UNION SCHOOL DISTRICT**

# **2014 General Obligation Bond Authorization**

## **Measure EE**









**Committee Members:** 

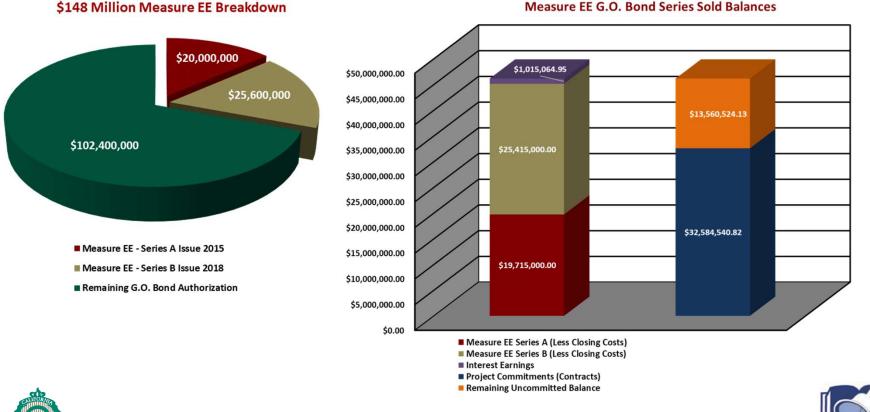
Citizen's Oversight
Committee Report

**November 7, 2019** 

Robert Aholt, Patricia Conwell, Lisa Eichman, John Estrada, Jason Warren Gibbs, Paul Lin, Collin Schoenfeld, Paul Travis, Judy Umeck

### Measure EE Overview

On November 4, 2014, the voters of the Saugus Union School District (the "District") authorized Measure EE under the Proposition 39 statutes. Measure EE authorized the issuance of \$148 million in General Obligation Bonds (the "Bonds"). The proceeds of the Bonds are intended to be used to improve District schools by upgrading instructional classrooms, improving school safety and security, repairing/replacing deteriorated roofs, lighting and electrical systems where needed.





# **Priority School Project Budget Estimates & Commitments**

		ONGOING	PROJECTS			
No.	Project #	District Project Name	Budget Estimate	Commitments Encumbrance	Expenditures	Remaining Commitments Balance
1	Future Projects	Future Projects	79,636,375.90	0.00	0.00	0.00
2	00000	Bond Project Support (FY 19/20)	175,000.00	43,771.02	(15,575.50)	28,195.52
3	90002	State New Const. & Mod. Eligibility	100,000.00	100,000.00	(80,836.25)	19,163.75
4	90006	IT Wireless Access Points (12 Sites)	269,000.00	261,809.48	(261,809.48)	0.00
5	90007	Landscaping (Bridgeport & Cedarcreek)	1,400,000.00	78,483.79	(28,823.79)	49,660.00
6	91001	Security System Upgrade - Exterior Door Locks (HE,PL,SC)	910,000.00	895,713.18	(267,312.43)	628,400.75
7	91005	Site Fencing (Plum Canyon & Rio Vista)	117,000.00	115,680.90	(70,699.95)	44,980.95
8	91006	Fire Alarm Replacement (Santa Clarita)	400,000.00	41,670.72	0.00	41,670.72
9	91009	Communication System/P.A. (Helmers)	30,000.00	24,660.20	0.00	24,660.20
10	91011	Seismic Upgrade (Rio Vista)	40,000.00	34,788.00	0.00	34,788.00
11	92008	HVAC (Rio Vista)	75,000.00	45,768.81	0.00	45,768.81
12	93002	Activity & Turf Areas (North Park, Santa Clarita)	277,760.00	243,791.66	(136,989.88)	106,801.78
13	93003	Asphalt Concrete Pavement - Play Courts (BP,HE,MV,RV,SC)	1,076,020.00	168,592.00	(71,242.40)	97,349.60
14	93006	New Stand Alone Flex Classroom (8 Sites)	3,543,000.00	982,934.27	(426,422.65)	556,511.62
15	93008	Asphalt Concrete Pavement - Parking Lots (HE,MV,RV,SC)	1,908,000.00	401,888.44	(281,878.14)	120,010.30
16	93009	Roof Replacement (Mountainview)	1,366,110.00	1,152,317.84	(925,967.54)	226,350.30
17	93013	Flooring Projects (North Park, Santa Clarita)	145,000.00	134,838.88	(127,553.63)	7,285.25
18	93015	Interior/Exterior Painting (NP,RO,SC,SK)	135,700.00	116,100.00	(110,820.00)	5,280.00
19	93035	Classroom Building Addition (Rosedell, Helmers, Plum Canyon)	33,500,000.00	11,196,963.11	(113,614.45)	11,083,348.66
20	93038	New Multipurpose Building (Cedarcreek)	6,357,500.00	330,751.29	(217,806.29)	112,945.00
21	Salaries & Benefits	Measure EE Staff (FY 19/20)	400,000.00	75,483.13	(75,483.13)	0.00
22	COMPLETE	**COMPLETED PROJECTS	\$16,138,534.10	\$16,138,534.10	(\$16,115,359.48)	\$23,174.62
		*** GRAND TOTALS :	\$148,000,000.00	<u>\$32,584,540.82</u>	(\$19,328,194.99)	<u>\$13,256,345.83</u>

<sup>\*</sup> All records per District data as of 10/17/2019





<sup>\*\*</sup> Completed projects detailed starting on Page 38

<sup>\*\*\*</sup> Does not include interest earned

## **Project updates**

**Project Update Since Last COC Meeting on September 12, 2019** 

### **IT Wireless Access Points**

### **Description of Projects**

The district has recently gone one to one in our Chromebooks in 3rd through 6th grade, and increased the ratio in TK - 2nd grade. To make this project possible, we needed to upgrade the wireless access points throughout the district.

Project Start Date: June 2019
Project Completion Date: October 2019





### Landscaping – Bridgeport & Cedarcreek

#### **Description of Projects**

#### **Bridgeport:**

The Bridgeport quad has irrigation and drainage issues. The quad has been redesigned to fix these issues as well as install outdoor learning areas, a sensory garden for the Special Education program and drought tolerant plants.

Project Start Date: July 2020
Project Completion Date: January 2021

#### Cedarcreek:

Verde Design, Inc. & SGH Architects will design and engineer an edible school yard at Cedarcreek. The project includes chicken coops, fencing, pavilion (Ramada), greenhouse, and an edible garden.

Project Start Date: 2020-2021
Project Completion Date: August 2021





# Landscaping – Bridgeport & Cedarcreek

## **Bridgeport Landscaping Design**

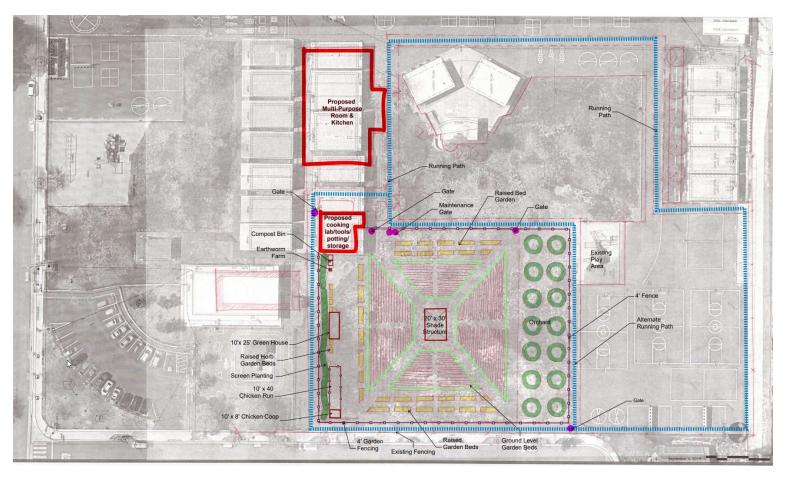






# Landscaping – Bridgeport & Cedarcreek

### **Cedarcreek Landscaping Design**







## Fencing Project - Rio Vista

### **Description of Projects**

The current back chain link fence at Rio Vista Elementary School is 4' high. For safety and security, the qualified bidder will remove the existing 4' high fence and install a new black vinyl wrapped 8' high fence.

Project Start Date: July 2019
Project Completion Date: August 2019

#### Rio Vista Fencing - During









# Fencing Project - Rio Vista

### Rio Vista Fencing - After









## Fencing Project - Plum Canyon

#### **Description of Projects**

To increase security, new fencing is to be added to the front of the school to create a single point of entry. Future shade structures will be added to the student pickup and drop off area.

Project Start Date: June 2020
Project Completion Date: August 2020

Pictures will be provided as substantial progress is made





### Fire Alarm Replacement - Santa Clarita

### **Description of Projects**

The fire alarm at Santa Clarita is old and in need of replacement. Gonzalez Goodale Architects will engineer the replacement of the entire campus-wide fire alarm system bringing it up to the current code. The system will cover the permanent buildings, portables and the CDP building.

Project Start Date: April 2019
Project Completion Date: August 2021

Pictures will be provided as substantial progress is made





## Communication/P.A System - Helmers

#### **Description of Projects**

This system allows for emergency notifications, as well as paging. A new bell system was also installed.

Project Start Date: September 2019
Project Completion Date: October 2019







### Seismic Upgrade – Rio Vista

### Description of Projects

Assembly Bill (AB) 300, enacted in 1999, required the Department of General Services to survey the State's public school buildings (Kindergarten through grade 12) for earthquake safety, and to submit a report of its findings to the Legislature. AB 300 list for Saugus USD identifies seven (7) SUSD campuses requiring seismic evaluation and potential seismic structural upgrade.

One of the schools to be evaluated is Rio Vista. HMC will be doing the AB300 seismic evaluation report for the five (5) classroom buildings A, B, C, D and E.

The seismic evaluation is scheduled to begin September 2019.





### **HVAC - Rio Vista**

### **Description of Projects**

Remove and replace the HVAC equipment in Building C.

Project Start Date: December 2019
Project Completion Date: January 2020

Pictures will be provided as substantial progress is made





## Activity & Turf Areas – James Foster

#### **Description of Projects**

The existing play equipment at the kindergarten yard at James Foster Elementary School is on top of partial sand and rubberized mat surface. The mat surface is beyond its life expectancy and is in need of replacement.

Project Start Date: May 2019
Project Completion Date: August 2019

#### James Foster Activity & Turf Areas - After











## Activity & Turf Areas – North Park

#### **Description of Projects**

The play equipment and surfacing at the kindergarten yard at North Park Elementary School is old and needs to be replaced to meet current code.

Project Start Date: June 2019
Project Completion Date: August 2019

#### North Park Activity & Turf Areas - After










## Activity & Turf Areas - Santa Clarita

### **Description of Projects**

The existing play equipment at the kindergarten yard at James Foster Elementary School is on top of partial sand and rubberized mat surface. The mat surface is beyond its life expectancy and is in need of replacement. The play equipment was replaced to meet current code.

Project Start Date: May 2019
Project Completion Date: August 2019

#### Santa Clarita Activity & Turf Areas - After









Asphalt Pavement - Play Courts - Bridgeport, Helmers, Mountainview, Rio Vista, Santa Clarita

#### **Description of Projects**

Patch, infill large cracks, slurry coat, and repaint the asphalt hardcourts at Bridgeport, Helmers, Mountainview, Rio Vista and Santa Clarita

Project Start Date: June 2019
Project Completion Date: August 2019

#### **Mountainview Asphalt Pavement Play Courts**

Before













Asphalt Pavement - Play Courts - Bridgeport, Helmers, Mountainview, Rio Vista, Santa Clarita

Mountainview Asphalt Pavement Play Courts - After









### **New Stand Alone Flex Classroom**

### **Description of Projects**

The district hired SGH Architects, HMC Group and Gonzalez Goodale Architects to engineer the flex building location and site work for the new modular flex classroom at Cedarcreek, Highlands, Mountainview, and Santa Clarita. The district hired JTS Modular, Inc. to construct the stand alone flex classroom for Cedarcreek.

Project Start Date: November 2017
Project Completion Date: December 2019

#### Cedarcreek Flex Classroom Construction - During







## **New Stand Alone Flex Classroom**

Flex Classroom Construction - During











Asphalt Pavement - Parking Lots - Helmers, Mountainview, Rio Vista, Santa Clarita

#### **Description of Projects**

Patch, infill large cracks, slurry coat, and restripe the asphalt parking lots at Helmers, Mountainview, Rio Vista and Santa Clarita

Project Start Date: June 2019
Project Completion Date: August 2019

#### **Mountainview Parking Lot**

#### **Before**



#### After







Asphalt Pavement - Parking Lots - Helmers, Mountainview, Rio Vista, Santa Clarita

**Helmers Parking Lot - After** 



Santa Clarita Parking Lot - After







### Roof Replacement – Mountainview

#### **Description of Projects**

The roof on the buildings at Mountainview are constantly being repaired and are in dire need of replacement. Per the Master Plan, the roofs are to be replaced. The scope of the work includes removal and replacement of all existing roofing material, flashing and roof hatches. This project is being done in phases. Phase I was completed during Spring Break. Remaining work will be done during Summer 2019.

Project Start Date: March 2019
Project Completion Date: October 2019

#### Mountainview Roof Replacement – During Construction












# Roof Replacement – Mountainview

### Mountainview Roof Replacement – After







## Flooring Projects - Bridgeport, North Park, Santa Clarita

#### **Description of Projects**

Bridgeport: Remove and replace the flooring, base and walk off mats in two kindergarten rooms and the MPR. Remove and

replace carpet on stage area.

North Park & Santa Clarita: Remove and replace the flooring, base and walk off mats in the MPR. Remove and replace carpet on stage area.

Project Start Date: June 2019
Project Completion Date: August 2019

#### Bridgeport Flooring - After








# Flooring Projects - Bridgeport, North Park, Santa Clarita

#### **North Park**

Flooring - After



Stage - After







# Flooring Projects - Bridgeport, North Park, Santa Clarita

#### Santa Clarita

Flooring - After



Stage - After







## Painting Projects - North Park, Rosedell, Santa Clarita

#### **Description of Projects**

North Park: Paint skylights in the MPR

Rosedell: Painting partial exterior fencing, doors, door frames, window frames & fascia trim throughout the campus.

Santa Clarita: The interior of the multi-purpose building at Santa Clarita Elementary School is in need of painting. The Contractors will be

painting the interior walls, window frames, and doors of the MPR and portables classrooms 16-25.

Project Start Date: May 2019
Project Completion Date: December 2019

#### North Park Skylight - After







# Painting Projects - North Park, Rosedell, Santa Clarita

Rosedell Fencing Painting - During



Rosedell Fencing Painting - After



Rosedell Painting of Exterior Trim - During







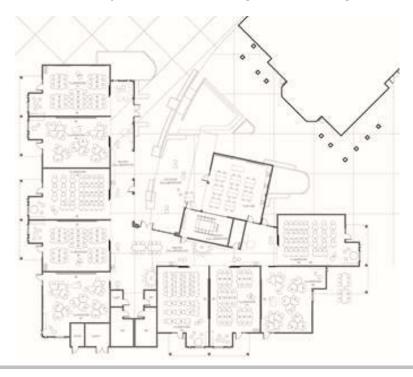
## Classroom Building Addition – Plum Canyon

#### **Description of Projects**

The district hired HMC Architects to design and engineer the site for a new one story, 10 classroom building, including a flex classroom. The scope of the building include classrooms, break out spaces, restrooms, storage, outdoor learning area and ADA parking.

Project Start Date: August 2019
Project Completion Date: February 2021

#### Plum Canyon Classroom Building Addition - Design







## Classroom Building Addition – Plum Canyon

#### **Description of Projects**

The district hired HMC Architects to design and engineer the site for a new one story, 10 classroom building, including a flex classroom. The scope of the building include classrooms, break out spaces, restrooms, storage, outdoor learning area and ADA parking.

Project Start Date: August 2019
Project Completion Date: February 2021

#### Plum Canyon Classroom Building Addition - During









# **Ongoing Projects**

# **Ongoing Measure EE Projects**





# Measure EE Projects by School Campus

	IT WIRELESS ACCESS POINT PROJECTS					
No.	<b>Project Number</b>	District School Campus Name	Budget Estimate	<b>Project Commitments</b>	Remaining Budget	
1	90006-0000000	District Office - IT Wireless Access Points	23,000.00	22,452.22	547.78	
2	90006-0100000	Cedarcreek - IT Wireless Access Points	18,000.00	17,749.33	250.67	
3	90006-0200000	Highlands - IT Wireless Access Points	19,000.00	18,141.92	858.08	
4	90006-0250000	Mountainview - IT Wireless Access Points	29,000.00	28,208.61	791.39	
5	90006-0300000	Rio Vista - IT Wireless Access Points	21,000.00	20,651.56	348.44	
6	90006-0350000	Rosedell - IT Wireless Access Points	25,000.00	24,913.79	86.21	
7	90006-0400000	Santa Clarita - IT Wireless Access Points	26,000.00	25,393.79	606.21	
8	90006-0450000	Charles Helmers - IT Wireless Access Points	19,000.00	18,164.38	835.62	
9	90006-0550000	James Foster - IT Wireless Access Points	22,000.00	21,044.15	955.85	
10	90006-0650000	Plum Canyon - IT Wireless Access Points	23,000.00	22,011.56	988.44	
11	90006-0700000	North Park - IT Wireless Access Points	23,000.00	22,978.97	21.03	
12	90006-0750000	Bridgeport - IT Wireless Access Points	21,000.00	20,099.20	900.80	
		TOTAL:	<u>\$269,000.00</u>	<u>\$261,809.48</u>	<u>\$7,190.52</u>	

	LANDSCAPING PROJECTS					
No.	<b>Project Number</b>	District School Campus Name	Budget Estimate	<b>Project Commitments</b>	Remaining Budget	
1	90007-0100000	Cedarcreek - Landscaping	750,000.00	1,162.50	748,837.50	
2	90007-0750000	Bridgeport - Landscaping	650,000.00	77,321.29	572,678.71	
		TOTAL:	<u>\$1,400,000.00</u>	<u>\$78,483.79</u>	<u>\$1,321,516.21</u>	

	SECURITY SYSTEM UPGRADE/EXTERIOR DOOR LOCKS PROJECTS						
No.	<b>Project Number</b>	District School Campus Name	Budget Estimate	<b>Project Commitments</b>	Remaining Budget		
1	91001-0400000	Santa Clarita - Security System Upgrade - Exterior Door Locks	330,000.00	324,892.47	5,107.53		
2	91001-0450000	Charles Helmers - Security System Upgrade - Exterior Door Locks	275,000.00	271,069.63	3,930.37		
3	91001-0650000	Plum Canyon - Security System Upgrade - Exterior Door Locks	305,000.00	299,751.08	5,248.92		
		TOTAL:	<u>\$910,000.00</u>	<u>\$895,713.18</u>	<u>\$14,286.82</u>		





# Measure EE Projects by School Campus

	SITE FENCING PROJECTS				
No.	<b>Project Number</b>	District School Campus Name	Budget Estimate	<b>Project Commitments</b>	Remaining Budget
1	91005-0300000	Rio Vista - Site Fencing	82,000.00	81,594.90	405.10
2	91005-0650000	Plum Canyon - Fencing	35,000.00	34,086.00	914.00
		TOTAL:	<u>\$117,000.00</u>	<u>\$115,680.90</u>	<u>\$1,319.10</u>

	FIRE ALARM REPLACEMENT PROJECTS						
No.	<b>Project Number</b>	District School Campus Name	Budget Estimate	<b>Project Commitments</b>	Remaining Budget		
1	91006-0400000	Santa Clarita - Fire Alarm Replacement	400,000.00	41,670.72	358,329.28		
	-	TOTAL:	<u>\$400,000.00</u>	<u>\$41,670.72</u>	<u>\$358,329.28</u>		

	COMMUNICATION/P.A PROJECTS					
No.	<b>Project Number</b>	District School Campus Name	Budget Estimate	<b>Project Commitments</b>	Remaining Budget	
1	91009-0450000	Charles Helmers - Communication System/P.A.	30,000.00	24,660.20	5,339.80	
		TOTAL:	<u>\$30,000.00</u>	<u>\$24,660.20</u>	<u>\$5,339.80</u>	

	SEISMIC UPGRADE PROJECTS					
No.	<b>Project Number</b>	District School Campus Name	Budget Estimate	<b>Project Commitments</b>	Remaining Budget	
1	91011-0300000	Seismic Upgrade - Rio Vista	40,000.00	34,788.00	5,212.00	
	-	TOTAL:	<u>\$40,000.00</u>	<u>\$34,788.00</u>	<u>\$5,212.00</u>	

	HVAC PROJECTS					
No.	<b>Project Number</b>	District School Campus Name	Budget Estimate	<b>Project Commitments</b>	Remaining Budget	
1	92008-0300000	Rio Vista - HVAC	75,000.00	45,768.81	29,231.19	
		TOTAL:	<u>\$75,000.00</u>	<u>\$45,768.81</u>	<u>\$29,231.19</u>	

	ACTIVITY & TURF AREA PROJECTS					
No.	<b>Project Number</b>	District School Campus Name	Budget Estimate	<b>Project Commitments</b>	Remaining Budget	
1	93002-0400000	Santa Clarita - Activity & Turf Areas	138,880.00	132,885.83	5,994.17	
2	93002-0700000	North Park - Activity & Turf Areas	138,880.00	110,905.83	27,974.17	
	-	TOTAL:	<u>\$277,760.00</u>	<u>\$243,791.66</u>	<u>\$33,968.34</u>	





## Measure EE Projects by School Campus

	ASPHALT CONCRETE PAVEMENT - PLAY COURTS PROJECTS					
No.	<b>Project Number</b>	District School Campus Name	Budget Estimate	<b>Project Commitments</b>	Remaining Budget	
1	93003-0250000	Mountainview - Asphalt Concrete Pavement - Play Courts	559,850.00	22,172.00	537,678.00	
2	93003-0300000	Rio Vista - Asphalt/Concrete Pavement - Play Courts	106,400.00	20,655.00	85,745.00	
3	93003-0400000	Santa Clarita - Asphalt/Concrete Pavement - Play Courts	116,900.00	93,600.00	23,300.00	
4	93003-0450000	Charles Helmers - Asphalt/Concrete Pavement - Play Courts	232,450.00	13,665.00	218,785.00	
5	93003-0750000	Bridgeport - Asphalt/Concrete Pavement - Play Courts	60,420.00	18,500.00	41,920.00	
		TOTAL:	<u>\$1,076,020.00</u>	<u>\$168,592.00</u>	<u>\$907,428.00</u>	

	NEW STAND ALONE FLEX CLASSROOM					
No.	<b>Project Number</b>	District School Campus Name	Budget Estimate	<b>Project Commitments</b>	Remaining Budget	
1	93006-0100000	Cedarcreek - New Flex Classroom	1,590,000.00	0.00	1,590,000.00	
2	93006-0200000	Highlands - New Flex Classroom	279,000.00	713,431.68	-434,431.68	
3	93006-0250000	Mountainview - New Flex Classroom	279,000.00	59,195.75	219,804.25	
4	93006-0300000	Rio Vista - New Flex Classroom	279,000.00	42,000.00	237,000.00	
5	93006-0400000	Santa Clarita - New Flex Classroom	279,000.00	51,306.84	227,693.16	
6	93006-0700000	North Park - New Flex Classroom	279,000.00	42,000.00	237,000.00	
7	93006-0750000	Bridgeport - New Flex Classroom	279,000.00	39,000.00	240,000.00	
8	93006-0800000	Tesoro - New Flex Classroom	279,000.00	36,000.00	243,000.00	
		TOTAL:	<u>\$3,543,000.00</u>	<u>\$982,934.27</u>	<u>\$2,560,065.73</u>	

	ASPHALT CONCRETE PAVEMENT - PARKING LOT PROJECTS					
No.	<b>Project Number</b>	District School Campus Name	Budget Estimate	<b>Project Commitments</b>	Remaining Budget	
1	93008-0250000	Mountainview - Asphalt Concrete Pavement - Parking Lot	474,000.00	24,996.00	449,004.00	
2	93008-0300000	Rio Vista - Asphalt Concrete Pavement - Parking Lot	639,000.00	13,770.00	625,230.00	
3	93008-0400000	Santa Clarita - Asphalt Concrete Pavement - Parking Lot	785,000.00	354,012.44	430,987.56	
4	93008-0450000	Charles Helmers - Asphalt Concrete Pavement - Parking Lot	10,000.00	9,110.00	890.00	
		TOTAL:	<u>\$1,908,000.00</u>	<u>\$401,888.44</u>	<u>\$1,506,111.56</u>	





## Measure EE Projects by School Campus

ROOF REPLACEMENT PROJECTS					
No.	Project Number	District School Campus Name	Budget Estimate	<b>Project Commitments</b>	Remaining Budget
1	93009-0250000	Mountainview - Roof Replacement	\$1,366,110.00	\$1,152,317.84	\$213,792.16
		TOTAL:	<u>\$1,366,110.00</u>	<u>\$1,152,317.84</u>	<u>\$213,792.16</u>

	FLOORING PROJECTS					
No.	<b>Project Number</b>	District School Campus Name	Budget Estimate	<b>Project Commitments</b>	Remaining Budget	
1	93013-0400000	Santa Clarita - Flooring Project	\$45,000.00	\$41,648.27	\$3,351.73	
2	93013-0700000	North Park - Flooring Project	\$100,000.00	\$93,190.61	\$6,809.39	
		TOTAL:	<u>\$145,000.00</u>	<u>\$134,838.88</u>	<u>\$10,161.12</u>	

	INTERIOR/EXTERIOR PAINT PROJECTS				
No.	Project Number	District School Campus Name	Budget Estimate	<b>Project Commitments</b>	Remaining Budget
1	93015-0350000	Rosedell - Interior/Exterior Paint	\$30,000.00	\$24,800.00	\$5,200.00
2	93015-0400000	Santa Clarita - Interior/Exterior Paint	\$50,000.00	\$37,600.00	\$12,400.00
3	93015-0500000	Skyblue Mesa - Interior/Exterior Paint	\$55,000.00	\$53,000.00	\$2,000.00
4	93015-0700000	North Park - Interior/Exterior Paint	\$700.00	\$700.00	\$0.00
		TOTAL:	<u>\$135,700.00</u>	<u>\$116,100.00</u>	<u>\$19,600.00</u>

	CLASSROOM BUILDING ADDITION					
No.	Project Number	District School Campus Name	Budget Estimate	Project Commitments	Remaining Budget	
1	93035-0350000	Rosedell - Classroom Building Addition	\$11,250,000.00	\$333,268.00	\$10,916,732.00	
2	93035-0450000	Charles Helmers - Classroom Building Addition	\$10,250,000.00	\$412,748.80	\$5,725,251.20	
3	93035-0650000	Plum Canyon - Classroom Building Addition	\$12,000,000.00	\$10,450,946.31	\$1,549,053.69	
		TOTAL:	\$33,500,000.00	<u>\$11,196,963.11</u>	<u>\$18,191,036.89</u>	

	NEW MULTIPURPOSE BUILDING					
No.	<b>Project Number</b>	District School Campus Name	Budget Estimate	<b>Project Commitments</b>	Remaining Budget	
1	93038-0100000	Cedarcreek - New Multipurpose Building	\$6,357,500.00	\$330,751.29	\$6,026,748.71	
		TOTAL:	\$6,357,500.00	\$330,751.29	\$6,026,748.71	

<sup>\*</sup>Per District Data as of 10/17/2019





## **Completed Projects**

## **Completed Measure EE Projects**





### **COMPLETED MEASURE EE PROJECTS**

PROJECT#	PROJECT DESCRIPTION	COMPLETION DATE	EXPENDITURES
90004-0000000	Science Classroom Performa	JUNE 2019	38,252.19
00000-0000000	Bond Project Support (FY 15/16, FY 16/17, FY 17/18, FY 18/19)	JUNE 2019	240,297.19
Salaries & Benefits	Measure EE Staff (FY 15/16, FY 16/17, FY 17/18, FY 18/19)	JUNE 2019	1,086,893.10
91001-0000000	District Wide - Exterior Door Locks	JANUARY 2019	37,741.67
92022-0000000	IT Servers & Power Upgrade	OCTOBER 2017	216,159.39
92021-0000000	Interactive Flat Panels	JANUARY 2017	34,093.98
90001-0000000	Long Range Comprehensive Master Plan	AUGUST 2016	177,522.01
91002-0000000	New Phone System	MAY 2016	112,484.22
93001-0000000	HVAC Zone Upgrade for District Office 2nd Floor	APRIL 2016	10,850.00
92001-0000000	District - Switch Replacement & Connectivity (IT)	DECEMBER 2015	376,622.67
		DISTRICT OFFICE TOTAL	\$2,330,916.42
93004-0750000	Bridgeport - Shade Structure	SEPTEMBER 2019	156,123.08
90003-0750000	Bridgeport - Site Specific Master Plan	MARCH 2019	5,288.51
91001-0750000	Bridgeport - Exterior Door Locks	SEPTEMBER 2018	200,179.00
91003-0750000	Bridgeport - Lobby Remodel/Single Point of Entry	SEPTEMBER 2017	49,001.04
92021-0750000	Bridgeport - Interactive Flat Panels	JANUARY 2017	271,656.42
92006-0750000	Bridgeport - HVAC EMS	AUGUST 2016	71,653.00
93013-0750000	Bridgeport - Building A Flooring	JULY 2016	196,136.78
91002-0750000	Bridgeport - New Phone System	MAY 2016	21,950.04
92001-0750000	Bridgeport - Switch Replacement/Connectivity (IT)	DECEMBER 2015	138,722.30
		BRIDGEPORT ELEMENTARY TOTAL	\$1,110,710.17
90003-0100000	Codemands City Consider Manager Plan	MARCH 2019	7.735.00
92004-0100000	Cedarcreek - Site Specific Master Plan	JUNE 2018	38,500.00
	Cedarcreek - Survey Underground Utilities		,
91001-0100000	Cedarcreek - Exterior Door Locks Cedarcreek - Interactive Flat Panels	MAY 2018 JANUARY 2017	96,098.74
92021-0100000		MAY 2016	159,345.10
91002-0100000	Cedarcreek - New Phone System		17,904.95
92001-0100000	Cedarcreek - Switch Replacement/Connectivity (IT)	DECEMBER 2015	109,726.43
		CEDARCREEK ELEMENTARY TOTAL	\$429,310.22
93006-0450000	Charles Helmers - New Flex Classroom *	SEPTEMBER 2019	39,000.00
90005-0450000	Charles Helmers - Window Tint/Blinds	SEPTEMBER 2019	5,063.93
90003-0450000	Charles Helmers - Site Specific Master Plan	MARCH 2019	5,288.50
92021-0450000	Charles Helmers - Interactive Flat Panels	JANUARY 2017	239,741.43
92002-0450000	Charles Helmers - Site Grading & Drainage	DECEMBER 2016	57,805.54
93013-0450000	Charles Helmers - Upper/Lower Pods Flooring	JULY 2016	55,499.40
98301-0000000	Charles Helmers - HVAC, Roof & Fire Alarm	JUNE 2016	3,808,819.90
91002-0450000	Charles Helmers - New Phone System	MAY 2016	21,449.52
92001-0450000	Charles Helmers - Switch Replacement/Connectivity	DECEMBER 2015	148,614.58
	* This project was combined with the Helmers New Building Project	CHARLES HELMERS ELEMENTARY TOTAL	\$4,381,282.80





### **COMPLETED MEASURE EE PROJECTS**

PROJECT#	PROJECT DESCRIPTION	COMPLETION DATE	EXPENDITURES
90003-0150000	Emblem - Site Specific Master Plan	MARCH 2019	8,010.00
91001-0150000	Emblem - Exterior Door Locks	JANUARY 2019	60,826.12
92021-0150000	Emblem - Interactive Flat Panels	JANUARY 2017	277,580.20
91002-0150000	Emblem - New Phone System	MAY 2016	21,829.92
92001-0150000	Emblem - Switch Replacement & Connectivity (IT)	DECEMBER 2015	180,339.20
		EMBLEM ELEMENTARY TOTAL	\$548,585.44
90003-0200000	Highlands - Site Specific Master Plan	MARCH 2019	7,500.00
91001-0200000	Highlands - Exterior Door Locks	MARCH 2018	96,556.88
91007-0200000	Highlands - Reconfig Front of School/Single Point of Entry	MARCH 2017	10,797.00
92021-0200000	Highlands - Interactive Flat Panels	JANUARY 2017	140,556.25
92002-0200000	Highlands - Site Drainage	AUGUST 2016	133,018.73
91002-0200000	Highlands - New Phone System	MAY 2016	17,872.43
92001-0200000	Highlands - Switch Replacement & Connectivity (IT)	DECEMBER 2015	137,451.23
		HIGHLANDS ELEMENTARY TOTAL	\$543,752.52
93002-0550000	James Foster - Activity & Turf Areas	SEPTEMBER 2019	48,014.08
93015-0550000	James Foster - Interior/Exterior Painting	JUNE 2019	54,600.00
91009-0550000	James Foster - Communication System/PA	MARCH 2019	27,772.66
90003-0550000	James Foster - Site Specific Master Plan	MARCH 2019	6,358.20
91003-0550000	James Foster - Lobby Remodel/Single Point of Entry	JANUARY 2019	638,314.43
91001-0550000	James Foster - Security System Upgrade - Exterior Door Locks	AUGUST 2017	159,556.18
92021-0550000	James Foster - Interactive Flat Panels	JANUARY 2017	194,832.74
91002-0550000	James Foster - New Phone System	MAY 2016	17,612.01
92001-0550000	James Foster - Switch Replacement & Connectivity (IT)	DECEMBER 2015	127,834.20
	,	JAMES FOSTER ELEMENTARY TOTAL	\$1,274,894.50
93015-0070000	Maintenance & Operations - Interior/Exterior Paint	SEPTEMBER 2019	31,800.00
93009-0070000	Maintenance & Operations - Roof Replacement	JANUARY 2019	100,525.00
91002-0070000	Maintenance & Operations - New Phone System	MAY 2016	5,370.64
92001-0070000	Maintenance & Operations - Switch Replacement & Connectivity (IT)	DECEMBER 2015	25,407.13
	, , , ,	MAINTENANCE/OPERATIONS TOTAL	\$163,102.77
91001-0250000	Mountainview - Security System Upgrade - Exterior Door Locks	MAY 2019	578,999.52
93031-0250000	Mountainview - Security System Opgrade - Exterior Door Locks  Mountainview - Replace Exterior Door Locks & Hardware	MARCH 2019	102,500.00
90003-0250000	Mountainview - Replace Exterior Door Locks & Hardware  Mountainview - Site Specific Master Plan	MARCH 2019	6.840.00
91009-0250000	Mountainview - Site Specific Master Plan  Mountainview - Communication System/PA	FEBRUARY 2019	26,211.08
91009-0250000	Mountainview - Communication System/PA  Mountainview - Site Fencing	SEPTEMBER 2017	29,481.00
92021-0250000	Mountainview - Site Fencing  Mountainview - Interactive Flat Panels	JANUARY 2017	259,820.62
91002-0250000		JANUARY 2017 MAY 2016	, , , , , , , , , , , , , , , , , , ,
92001-0250000	Mountainview - New Phone System  Mountainview - Switch Replacement & Connectivity (IT)	DECEMBER 2015	22,446.65 141,658.24
22001-0230000	mountaining w - Switch replacement & connectivity (11)		
		MOUNTAINVIEW ELEMENTARY TOTAL	\$1,167,957.11





### **COMPLETED MEASURE EE PROJECTS**

PROJECT#	PROJECT DESCRIPTION	COMPLETION DATE	EXPENDITURES
93033-0700000	North Park - Vinyl Wall Fabric Replacement	JULY 2019	27,533.00
90003-0700000	North Park - Site Specific Master Plan	MARCH 2019	5,288.50
91001-0700000	North Park - Security System Upgrade - Exterior Door Locks	MARCH 2019	190,889.70
91003-0700000	North Park - Lobby Remodel/Single Point of Entry	SEPTEMBER 2017	45,562.82
92021-0700000	North Park - Interactive Flat Panels	JANUARY 2017	232,477.87
91002-0700000	North Park - New Phone System	MAY 2016	21,217.55
92001-0700000	North Park - Switch Replacement/Connectivity (IT)	DECEMBER 2015	126,705.51
		NORTH PARK ELEMENTARY TOTAL	\$649,674.95
90003-0650000	Plum Canyon - Site Specific Master Plan	MARCH 2019	7,500.00
91004-0650000	Plum Canyon - Parking Lot Control Gates	JANUARY 2017	8,450.00
92021-0650000	Plum Canyon - Interactive Flat Panels	JANUARY 2017	198,201.64
91002-0650000	Plum Canyon - New Phone System	MAY 2016	18,852.30
92001-0650000	Plum Canyon - Switch Replacement/Connectivity (IT)	DECEMBER 2015	128,118.97
		PLUM CANYON ELEMENTARY TOTAL	\$361,122.91
90003-0300000	Rio Vista - Site Specific Master Plan	MARCH 2019	6,247.50
91001-0300000	Rio Vista - Exterior Door Locks	MARCH 2018	140,530.09
92021-0300000	Rio Vista - Interactive Flat Panels	JANUARY 2017	190,267.19
91002-0300000	Rio Vista - New Phone System	MAY 2016	24,294.82
92001-0300000	Rio Vista - Switch Replacement & Connectivity (IT)	DECEMBER 2015	126,299.79
		RIO VISTA ELEMENTARY TOTAL	\$487,639.39
93006-0350000	Rosedell - Flex Classroom *	JUNE 2019	38,895.12
90003-0350000	Rosedell - Site Specific Master Plan	MARCH 2019	7,500.00
91001-0350000	Rosedell - Exterior Door Locks	MAY 2018	114,734.51
92021-0350000	Rosedell - Interactive Flat Panels	JANUARY 2017	250,219.85
91002-0350000	Rosedell - New Phone System	MAY 2016	20,081.40
92001-0350000	Rosedell - Switch Replacement & Connectivity (IT)	DECEMBER 2015	135,424.86
	* This project was combined with the Rosedell New Building Project	ROSEDELL ELEMENTARY TOTAL	\$566,855.74
90003-0400000	Santa Clarita - Site Specific Master Plan	MARCH 2019	6,180.00
91007-0400000	Santa Clarita - Reconf Front of School/Single Point of Entry	MARCH 2017	53,989.00
92021-0400000	Santa Clarita - Interactive Flat Panels	JANUARY 2017	193,247.04
91002-0400000	Santa Clarita - New Phone System	MAY 2016	19,990.98
92001-0400000	Santa Clarita - Switch Replacement & Connectivity	DECEMBER 2015	108,816.84
		SANTA CLARITA ELEMENTARY TOTAL	\$382,223.86





### **COMPLETED MEASURE EE PROJECTS**

PROJECT#	PROJECT DESCRIPTION	COMPLETION DATE	EXPENDITURES
93006-0500000	Skyblue Mesa - New Flex Classroom *	SEPTEMBER 2019	35,500.00
93013-0500000	Skyblue Mesa - Flooring	AUGUST 2019	32,872.45
90003-0500000	Skyblue Mesa - Site Specific Master Plan	MARCH 2019	5,652.50
91001-0500000	Skyblue Mesa - Exterior Door Locks	MAY 2018	139,360.09
91009-0500000	Skyblue Mesa - Communication/P.A. System	APRIL 2017	1,989.38
92021-0500000	Skyblue Mesa - Interactive Flat Panels	JANUARY 2017	172,371.19
91002-0500000	Skyblue Mesa - New Phone System	MAY 2016	17,595.75
92001-0500000	Skyblue Mesa - Switch Replacement/Connectivity (IT)	DECEMBER 2015	123,769.57
	* This project was combined with the Skyblue Mesa New Building Project	SKYBLUE MESA ELEMENTARY TOTAL	\$529,110.93
91007-0800000	Tesoro - Single Point of Entry Fence	JUNE 2019	34,956.95
91001-0800000	Tesoro - Exterior Door Locks	JANUARY 2019	194,580.80
92021-0800000	Tesoro - Interactive Flat Panels	JANUARY 2017	190,131.74
91002-0800000	Tesoro - New Phone System	MAY 2016	17,966.06
92001-0800000	Tesoro - Switch Replacement & Connectivity	DECEMBER 2015	122,148.93
		TESORO ELEMENTARY TOTAL	\$559,784.48
91001-0850000	West Creek - Exterior Door Locks	JANUARY 2019	110,737.11
92021-0850000	West Creek - Interactive Flat Panels	JANUARY 2017	295,625.22
91002-0850000	West Creek - New Phone System	MAY 2016	21,095.33
92001-0850000	West Creek - Switch Replacement & Connectivity (IT)	DECEMBER 2015	200,977.61
		WEST CREEK ELEMENTARY TOTAL	\$628,435.27

\*Per District Data as of 10/17/2019





MEASURE EE COMPLETED PROJECTS TOTAL \$16,115,359.48

## **Expenditure Backup**

## **Expenditure Backup**





	Encumbrances, Expenses and Current Liabilities					
VENDOR	ENCUMBRANCE	EXPENDITURE	BALANCE	DESCRIPTION		
	00000-0000000 - Bond Project Support					
AALRR	\$3,552.39	(\$3,552.39)	\$0.00	Legal Costs		
Amazon.com	\$93.36	(\$93.36)	\$0.00	Materials and Supplies		
Atkinson, Andelson, Loya, Rudd	\$2,966.25	(\$2,966.25)	\$0.00	Legal/Auditors		
Bowie, Arneson, Wiles & Giannone	\$14,750.00	(\$14,750.00)	\$0.00	Legal/Auditors		
California Financial Services	\$167,500.00	(\$147,187.48)	\$20,312.52	Project Planning Support		
Golden State Labor	(\$0.00)	\$0.00	(\$0.00)	Contracted Services		
Koppel & Gruber Public Finance	\$8,910.45	(\$6,027.45)	\$2,883.00	Consultant Costs		
La County Registrar-Recorder	\$0.00	\$0.00	\$0.00	Other Planning Costs		
Office Depot	\$1,903.26	(\$1,903.26)	\$0.00	Materials and Supplies		
Orbach Huff Suarez & Henderson	\$142.50	(\$142.50)	\$0.00	Legal Costs		
Procore Technologies, Inc	\$60,000.00	(\$60,000.00)	\$0.00	Technology Costs		
U.S. Bank	\$1,250.00	(\$1,250.00)	\$0.00	Other Planning Costs		
Vavrinek, Trine, Day & Co., LLP	\$23,000.00	(\$18,000.00)	\$5,000.00	Legal/Auditors		
	\$284,068.21	(\$255,872.69)	\$28,195.52	Project Totals for 00000-0000000 - Bond Project Support		
		90001-0000000 -	Long Range Com	prehensive Master Plan		
HMC Architects, Inc	\$177,522.01	(\$177,522.01)				
·	\$177,522.01	(\$177,522.01)	\$0.00	Project Totals for 90001-0000000 - Long Range Comprehensive Master Plan		
		90002-000000	00 - State New Con	st. & Mod. Eligibility		
School Facility Consultants	\$100,000.00	(\$80,836.25)	\$19,163.75	Consultant Costs		
	\$100,000.00	(\$80,836.25)	\$19,163.75	Project Totals for 90002-0000000 - State New Const. & Mod. Eligibility		
		90003-0100000	- Cedarcreek - Site	e Specific Master Plan		
Rachlin Partners, Inc.	\$7,735.00	(\$7,735.00)	\$0.00	Architect Fees		
	\$7,735.00	(\$7,735.00)	\$0.00	Project Totals for 90003-0100000 - Cedarcreek - Site Specific Master Plan		
		90003-015000	00 - Emblem - Site	Specific Master Plan		
Gonzalez Goodale Architects	\$8,010.00	(\$8,010.00)	\$0.00	Architect Fees		
	\$8,010.00	(\$8,010.00)	· ·	Project Totals for 90003-0150000 - Emblem - Site Specific Master Plan		
90003-0200000 - Highlands - Site Specific Master Plan						
HMC Architects, Inc	\$7,500.00	(\$7,500.00)	\$0.00	Architect Fees		
	\$7,500.00	(\$7,500.00)		Project Totals for 90003-0200000 - Highlands - Site Specific Master Plan		
		90003-0250000 -	Mountainview - Si	te Specific Master Plan		
Gonzalez Goodale Architects	\$6,840.00	(\$6,840.00)	\$0.00	Architect Fees		

\$6,840.00

(\$6,840.00)

\$0.00 Project Totals for 90003-0250000 - Mountainview - Site Specific Master Plan

	Encumbrances, Expenses and Current Liabilities					
VENDOR	ENCUMBRANCE	EXPENDITURE	BALANCE	DESCRIPTION		
		90003-0300000	- Rio Vista - Site	Specific Master Plan		
Rachlin Partners, Inc.	\$6,247.50	(\$6,247.50)	\$0.00	Architect Fees		
	\$6,247.50	(\$6,247.50)	\$0.00	Project Totals for 90003-0300000 - Rio Vista - Site Specific Master Plan		
		90003-0350000	- Rosedell - Site	Specific Master Plan		
HMC Architects, Inc	\$7,500.00	(\$7,500.00)	\$0.00	Architect Fees		
	\$7,500.00	(\$7,500.00)	\$0.00	Project Totals for 90003-0350000 - Rosedell - Site Specific Master Plan		
		90003-0400000 -	Santa Clarita - Sit	te Specific Master Plan		
Gonzalez Goodale Architects	\$6,180.00	(\$6,180.00)	\$0.00	Architect Fees		
	\$6,180.00	(\$6,180.00)	\$0.00	Project Totals for 90003-0400000 - Santa Clarita - Site Specific Master Plan		
				Site Specific Master Plan		
DLR Group, Inc	\$5,288.50	(\$5,288.50)	\$0.00			
	\$5,288.50	(\$5,288.50)	\$0.00	Project Totals for 90003-0450000 - Charles Helmers - Site Specific Master Plan		
				te Specific Master Plan		
Rachlin Partners, Inc.	\$5,652.50	(\$5,652.50)	\$0.00	Architect Fees		
	\$5,652.50	(\$5,652.50)	\$0.00	Project Totals for 90003-0500000 - Skyblue Mesa - Site Specific Master Plan		
		90003-0550000 - 、	James Foster - Si	te Specific Master Plan		
ARC Document Solutions, Llc	\$178.20	(\$178.20)	\$0.00	Contracted Services		
Gonzalez Goodale Architects	\$6,180.00	(\$6,180.00)	\$0.00	Architect Fees		
	\$6,358.20	(\$6,358.20)	\$0.00	Project Totals for 90003-0550000 - James Foster - Site Specific Master Plan		
		90003-0650000 - I	Plum Canyon - Si	te Specific Master Plan		
HMC Architects, Inc	\$7,500.00	(\$7,500.00)	\$0.00	Architect Fees		
	\$7,500.00	(\$7,500.00)	\$0.00	Project Totals for 90003-0650000 - Plum Canyon - Site Specific Master Plan		
	90003-0700000 - North Park - Site Specific Master Plan					
DLR Group, Inc	\$5,288.50	(\$5,288.50)	\$0.00	Architect Fees		
	\$5,288.50	(\$5,288.50)	\$0.00	Project Totals for 90003-0700000 - North Park - Site Specific Master Plan		
	90003-0750000 - Bridgeport - Site Specific Master Plan					
DLR Group, Inc	\$5,288.51	(\$5,288.51)	\$0.00	Architect Fees		
	\$5,288.51	(\$5,288.51)	\$0.00	Project Totals for 90003-0750000 - Bridgeport - Site Specific Master Plan		
		90004-0000	000 - Science Cla	ssroom Performa		
ARC Document Solutions, Llc	\$111.74	(\$111.74)	\$0.00	Contracted Services		

Encumbrances, Expenses and Current Liabilities

**BALANCE** 

**ENCUMBRANCE** 

\$24,913.79

(\$24,913.79)

**EXPENDITURE** 

HMC Architects, Inc	\$15,000.00	(\$15,000.00)	\$0.00	Architect Fees				
JTS Modular	\$23,140.45	(\$23,140.45)	\$0.00	Portable/Modular Building Designer/Builder				
	\$38,252.19	(\$38,252.19)	\$0.00	Project Totals for 90004-0000000 - Science Classroom Performa				
90005-0450000 - Charles Helmers - Window Tint/Blinds								
Blinds & Shutters Of All Kinds, Inc.	\$3,971.57	(\$3,971.57)	\$0.00	Blinds and Shutters				
Xlint Tint of Anaheim, Inc.	\$1,092.36	(\$1,092.36)	\$0.00	Window Tint Installer				
	\$5,063.93	(\$5,063.93)	\$0.00	Project Totals for 90005-0450000 - Charles Helmers - Window Tint/Blinds				
		90006-00	00000 - IT Wireles:	s Access Points				
Convergeone	\$22,452.22	(\$22,452.22)	\$0.00	Technology Costs				
	\$22,452.22	(\$22,452.22)	\$0.00	Project Totals for 90006-0000000 - IT Wireless Access Points				
	90006-0100000 - Cedarcreek - IT Wireless Access Points							
Convergeone	\$13,327.33	(\$13,327.33)	\$0.00	Technology Costs				
George Kwiter	\$4,422.00	(\$4,422.00)	\$0.00	General Contractor				
	\$17,749.33	(\$17,749.33)	\$0.00	Project Totals for 90006-0100000 - Cedarcreek - IT Wireless Access Points				
		90006-0200000	- Highlands - IT W	lireless Access Points				
Convergeone	\$12,359.92	(\$12,359.92)	\$0.00					
G & Y General Contractors	\$5,782.00	(\$5,782.00)	\$0.00	General Contractor				
	\$18,141.92	(\$18,141.92)	\$0.00	Project Totals for 90006-0200000 - Highlands - IT Wireless Access Points				
	-							
		90006-0250000 - 1	Mountainview - IT	Wireless Access Points				
Convergeone	\$21,066.61	(\$21,066.61)	\$0.00	Technology Costs				
G & Y General Contractors	\$7,142.00	(\$7,142.00)	\$0.00	General Contractor				
	\$28,208.61	(\$28,208.61)	\$0.00	Project Totals for 90006-0250000 - Mountainview - IT Wireless Access Points				
	· · · · · · · · · · · · · · · · · · ·							
		90006-0300000	- Rio Vista - IT Wi	reless Access Points				
Convergeone	\$16,229.56	(\$16,229.56)	\$0.00	Technology Costs				
G & Y General Contractors	\$4,422.00	(\$4,422.00)	\$0.00	General Contractor				
	\$20,651.56	(\$20,651.56)	\$0.00	Project Totals for 90006-0300000 - Rio Vista - IT Wireless Access Points				
		90006-0350000	- Rosedell - IT Wi	reless Access Points				
Convergeone	\$19,131.79	(\$19,131.79)	\$0.00	Technology Costs				
G & Y General Contractors	\$5,782.00	(\$5,782.00)	\$0.00	·				

90006-0400000 - Santa Clarita - IT Wireless Access Points

**VENDOR** 

\$0.00 Project Totals for 90006-0350000 - Rosedell - IT Wireless Access Points

DESCRIPTION

	Encumbrances, Expenses and Gurrent Elabinates							
VENDOR	ENCUMBRANCE	EXPENDITURE	BALANCE	DESCRIPTION				
Convergeone	\$19,131.79	(\$19,131.79)	\$0.00	Technology Costs				
G & Y General Contractors	\$6,262.00	(\$6,262.00)	\$0.00	General Contractor				
	\$25,393.79	(\$25,393.79)	\$0.00	Project Totals for 90006-0400000 - Santa Clarita - IT Wireless Access Points				
	90006-0450000 - Charles Helmers - IT Wireless Access Points							
Convergeone	\$18,164.38	(\$18,164.38)	\$0.00	Technology Costs				
	\$18,164.38	(\$18,164.38)	\$0.00	Project Totals for 90006-0450000 - Charles Helmers - IT Wireless Access Points				
		90006-0550000	James Foster - IT	Wireless Access Points				
Convergeone	\$15,262.15	(\$15,262.15)	\$0.00	Technology Costs				
G & Y General Contractors	\$5,782.00	(\$5,782.00)	\$0.00	General Contractor				
	\$21,044.15	(\$21,044.15)	\$0.00	Project Totals for 90006-0550000 - James Foster - IT Wireless Access Points				
		90006-0650000 -	Plum Canyon - IT	Wireless Access Points				
Convergeone	\$16,229.56	(\$16,229.56)	\$0.00	Technology Costs				
G & Y General Contractors	\$5,782.00	(\$5,782.00)	\$0.00	General Contractor				
	\$22,011.56	(\$22,011.56)	\$0.00	Project Totals for 90006-0650000 - Plum Canyon - IT Wireless Access Points				
		90006-0700000	- North Park - IT W	/ireless Access Points				
Convergeone	\$17,196.97	(\$17,196.97)	\$0.00	Technology Costs				
G & Y General Contractors	\$5,782.00	(\$5,782.00)	\$0.00	General Contractor				
	\$22,978.97	(\$22,978.97)	\$0.00	Project Totals for 90006-0700000 - North Park - IT Wireless Access Points				
		90006-0750000	- Bridgeport - IT W	/ireless Access Points				
Convergeone	\$20,099.20	(\$20,099.20)	\$0.00	Technology Costs				
	\$20,099.20	(\$20,099.20)	\$0.00	Project Totals for 90006-0750000 - Bridgeport - IT Wireless Access Points				
		90007-010	00000 - Cedarcree	k - Landscaping				
Verde Design	\$1,162.50	(\$1,162.50)	\$0.00	Landscape Designer				
	\$1,162.50	(\$1,162.50)	\$0.00	Project Totals for 90007-0100000 - Cedarcreek - Landscaping				
90007-0750000 - Bridgeport - Landscaping								
ARC Document Solutions, Llc	\$150.94	(\$150.94)	\$0.00	Contracted Services				
Signal Multimedia	\$1,736.60	(\$1,736.60)	\$0.00					
Verde Design	\$25,773.75	(\$25,773.75)	\$0.00					
	\$27,661.29	(\$27,661.29)	\$0.00	Project Totals for 90007-0750000 - Bridgeport - Landscaping				
	9100	01-0000000 - Distr	ict Wide - Sec Sys	s. Upgrade - Ext. Door Locks				

\$0.00 | Contracted Services

(\$305.45)

\$305.45

ARC Document Solutions, Llc

Encumbrances, Expenses and Current Liabilities

VENDOR	ENCUMBRANCE	EXPENDITURE	BALANCE	DESCRIPTION
Kratos Public Safety & Security	\$9,661.54	(\$9,661.54)	\$0.00	Security Door Locks
Redrock Security & Cabling, Inc.	\$22,166.03	(\$22,166.03)	\$0.00	Security Door Locks
Traka USA, LLC	\$5,608.65	(\$5,608.65)	\$0.00	Key Cabinet/Locker System Installer
	\$37,741.67	(\$37,741.67)	\$0.00	Project Totals for 91001-0000000 - District Wide - Sec Sys. Upgrade - Ext. Door Locks

### 91001-0000811 - BR (Holding) - Sec. Sys. Upgrade - Ext. Door Locks

Traka USA, LLC	\$0.00	\$0.00	\$0.00	Key Cabinet/Locker System Installer
	\$0.00	\$0.00	\$0.00	Project Totals for 91001-0000811 - BR (Holding) - Sec. Sys. Upgrade - Ext. Door Locks

### 91001-0100000 - Cedarcreek - Sec. Sys. Upgrade - Ext. Door Locks

Access Hardware Supply Inc	\$4,399.16	(\$4,399.16)	\$0.00	Materials and Supplies
Kratos Public Safety & Security	\$86,090.96	(\$86,090.96)	\$0.00	Security Door Locks
Traka USA, LLC	\$5,608.62	(\$5,608.62)	\$0.00	Key Cabinet/Locker System Installer
	\$96,098.74	(\$96,098.74)	\$0.00	Project Totals for 91001-0100000 - Cedarcreek - Sec. Sys. Upgrade - Ext. Door Locks

### 91001-0150000 - Emblem - Sec. Sys. Upgrade - Ext. Door Locks

ARC Document Solutions, Llc	\$5.16	(\$5.16)	\$0.00	Contracted Services
Redrock Security & Cabling, Inc.	\$60,605.00	(\$60,605.00)	\$0.00	Security Door Locks
Signal Multimedia	\$215.96	(\$215.96)	\$0.00	Advertising
Traka USA, LLC	\$0.00	\$0.00	\$0.00	Key Cabinet/Locker System Installer
	\$60,826.12	(\$60,826.12)	\$0.00	Project Totals for 91001-0150000 - Emblem - Sec. Sys. Upgrade - Ext. Door Locks

### 91001-0200000 - Highlands - Sec. Sys. Upgrade - Ext. Door Locks

				_ • •
Access Hardware Supply Inc	\$1,167.58	(\$1,167.58)	\$0.00	Materials and Supplies
Integrated Security & Communications	\$13,856.66	(\$13,856.66)	\$0.00	Security Door Locks
Redrock Security & Cabling, Inc.	\$4,312.50	(\$4,312.50)	\$0.00	Security Door Locks
Traka USA, LLC	\$5,608.62	(\$5,608.62)	\$0.00	Key Cabinet/Locker System Installer
Tutela, Inc.	\$71,611.52	(\$71,611.52)	\$0.00	Security Door Locks
	\$96,556.88	(\$96,556.88)	\$0.00	Project Totals for 91001-0200000 - Highlands - Sec. Sys. Upgrade - Ext. Door Locks

### 91001-0250000 - Mountainview - Sec. Sys. Upgrade - Ext. Door Locks

ARC Document Solutions, Llc	\$92.18	(\$92.18)	\$0.00	Contracted Services
Dan Lyman Construction	\$556,658.72	(\$556,658.72)	\$0.00	Door and Door Lock Installer
Golden State Labor	\$3,035.00	(\$3,035.00)	\$0.00	Contracted Services
Mariscal Painting	\$12,500.00	(\$12,500.00)	\$0.00	Painting Contractor
Signal Multimedia	\$1,105.00	(\$1,105.00)	\$0.00	Advertising
Traka USA, LLC	\$5,608.62	(\$5,608.62)	\$0.00	Key Cabinet/Locker System Installer
	\$578,999.52	(\$578,999.52)	\$0.00	Project Totals for 91001-0250000 - Mountainview - Sec. Sys. Upgrade - Ext. Door Locks

91001-0300000 - Rio Vista - Sec. Sys. Upgrade - Ext. Door Locks

Encumbrances, Expenses and Current Liabilities

VENDOR	ENCUMBRANCE	EXPENDITURE	BALANCE	DESCRIPTION
Access Hardware Supply Inc	\$4,750.12	(\$4,750.12)	\$0.00	Materials and Supplies
Redrock Security & Cabling, Inc.	\$130,171.35	(\$130,171.35)	\$0.00	Security Door Locks
Traka USA, LLC	\$5,608.62	(\$5,608.62)	\$0.00	Key Cabinet/Locker System Installer
	\$140,530.09	(\$140,530.09)	\$0.00	Project Totals for 91001-0300000 - Rio Vista - Sec. Sys. Upgrade - Ext. Door Locks

### 91001-0350000 - Rosedell - Sec. Sys. Upgrade - Ext. Door Locks

Access Hardware Supply Inc	\$3,326.47	(\$3,326.47)	\$0.00	Materials and Supplies
Redrock Security & Cabling, Inc.	\$105,799.42	(\$105,799.42)	\$0.00	Security Door Locks
Traka USA, LLC	\$5,608.62	(\$5,608.62)	\$0.00	Key Cabinet/Locker System Installer
	\$114,734.51	(\$114,734.51)	\$0.00	Project Totals for 91001-0350000 - Rosedell - Sec. Sys. Upgrade - Ext. Door Locks

### 91001-0400000 - Santa Clarita - Sec. Sys. Upgrade - Ext Door Locks

ARC Document Solutions, Llc	\$5.16	(\$5.16)	\$0.00	Contracted Services
Redrock Security & Cabling, Inc.	\$319,278.69	(\$90,994.43)	\$228,284.26	Security Door Locks
Traka USA, LLC	\$5,608.62	(\$5,608.62)	\$0.00	Key Cabinet/Locker System Installer
	\$324,892.47	(\$96,608.21)	\$228,284.26	Project Totals for 91001-0400000 - Santa Clarita - Sec. Sys. Upgrade - Ext Door Locks

### 91001-0450000 - Charles Helmers - Sec Sys Upgrade - Ext Door Locks

Redrock Security & Cabling, Inc.	\$265,461.01	(\$75,656.38)	\$189,804.63	Security Door Locks
Traka USA, LLC	\$5,608.62	(\$5,608.62)	\$0.00	Key Cabinet/Locker System Installer
	\$271,069.63	(\$81,265.00)	\$189,804.63	Project Totals for 91001-0450000 - Charles Helmers - Sec Sys Upgrade - Ext Door Locks

### 91001-0500000 - Skyblue Mesa - Sec. Sys. Upgrade - Ext. Door Locks

		•	•	
Access Hardware Supply Inc	\$3,312.34	(\$3,312.34)	\$0.00	Materials and Supplies
Kratos Public Safety & Security	\$136,047.75	(\$136,047.75)	\$0.00	Security Door Locks
Traka USA, LLC	\$0.00	\$0.00	\$0.00	Key Cabinet/Locker System Installer
	\$139,360.09	(\$139,360.09)	\$0.00	Project Totals for 91001-0500000 - Skyblue Mesa - Sec. Sys. Upgrade - Ext. Door Locks

### 91001-0550000 - James Foster - Sec. Sys. Upgrade - Ext. Door Locks

Access Hardware Supply Inc	\$1,167.58	(\$1,167.58)	\$0.00	Materials and Supplies
Kratos Public Safety & Security	\$152,311.23	(\$152,311.23)	\$0.00	Security Door Locks
Redrock Security & Cabling, Inc.	\$468.75	(\$468.75)	\$0.00	Security Door Locks
Traka USA, LLC	\$5,608.62	(\$5,608.62)	\$0.00	Key Cabinet/Locker System Installer
	\$159,556.18	(\$159,556.18)	\$0.00	Project Totals for 91001-0550000 - James Foster - Sec. Sys. Upgrade - Ext. Door Locks

### 91001-0650000 - Plum Canyon - Sec. Sys. Upgrade - Ext. Door Locks

Redrock Security & Cabling, Inc.	\$294,142.46	(\$83,830.60)	\$210,311.86	Security Door Locks
Traka USA, LLC	\$5,608.62	(\$5,608.62)	\$0.00	Key Cabinet/Locker System Installer
	\$299,751.08	(\$89,439.22)	\$210,311.86	Project Totals for 91001-0650000 - Plum Canyon - Sec. Sys. Upgrade - Ext. Door Locks

Encumbrances, Expenses and Current Liabilities							
VENDOR	ENCUMBRANCE	<b>EXPENDITURE</b>	BALANCE	DESCRIPTION			
	910	01-0700000 - Nor	th Park - Sec. Svs.	Upgrade - Ext. Door Locks			
Kratos Public Safety & Security	\$185,065.12	(\$185,065.12)	\$0.00	Security Door Locks			
Signal Multimedia	\$215.96	(\$215.96)	\$0.00	Advertising			
Traka USA, LLC	\$5,608.62	(\$5,608.62)	\$0.00	Key Cabinet/Locker System Installer			
·	\$190,889.70	(\$190,889.70)	\$0.00				
	91001-0750000 - Bridgeport - Sec. Sys. Upgrade - Ext. Door Locks						
ARC Document Solutions, Llc	\$5.16	(\$5.16)	\$0.00	Contracted Services			
Redrock Security & Cabling, Inc.	\$194,349.26	(\$194,349.26)	\$0.00	Security Door Locks			
Signal Multimedia	\$215.96	(\$215.96)	\$0.00	Advertising			
Traka USA, LLC	\$5,608.62	(\$5,608.62)	\$0.00	Key Cabinet/Locker System Installer			
	\$200,179.00	(\$200,179.00)	\$0.00	Project Totals for 91001-0750000 - Bridgeport - Sec. Sys. Upgrade - Ext. Door Locks			
	9.		esoro - Sec. Sys. U	lpgrade - Ext. Door Locks			
Redrock Security & Cabling, Inc.	\$192,064.84	(\$192,064.84)	\$0.00	Security Door Locks			
Santa Clarita Elevators	\$2,300.00	(\$2,300.00)	\$0.00	Elevator Costs			
Signal Multimedia	\$215.96	(\$215.96)	\$0.00	Advertising			
Traka USA, LLC	\$0.00	\$0.00	\$0.00	Key Cabinet/Locker System Installer			
	\$194,580.80	(\$194,580.80)	\$0.00	Project Totals for 91001-0800000 - Tesoro - Sec. Sys. Upgrade - Ext. Door Locks			
				. Upgrade - Ext. Door Locks			
ARC Document Solutions, Llc	\$5.15	(\$5.15)	\$0.00				
Redrock Security & Cabling, Inc.	\$110,516.00	(\$110,516.00)	\$0.00	Security Door Locks			
Signal Multimedia	\$215.96	(\$215.96)	\$0.00	Advertising			
Traka USA, LLC	\$0.00	\$0.00	\$0.00	Key Cabinet/Locker System Installer			
	\$110,737.11	(\$110,737.11)	\$0.00	Project Totals for 91001-0850000 - West Creek - Sec. Sys. Upgrade - Ext. Door Locks			
		91002-000000	0 - District Office -	New Phone System			
Bowie, Arneson, Wiles & Giannone	\$1,665.00	(\$1,665.00)	\$0.00	Legal/Auditors			
Sigmanet, Inc	\$110,819.22	(\$110,819.22)	\$0.00	Technology Costs			
	\$112,484.22	(\$112,484.22)	\$0.00	Project Totals for 91002-0000000 - District Office - New Phone System			
91002-0000007 - Maintenance/Operations - New Phone System							
Sigmanet, Inc	\$5,370.64	(\$5,370.64)	\$0.00	Technology Costs			
	\$5,370.64	(\$5,370.64)	\$0.00	Project Totals for 91002-0000007 - Maintenance/Operations - New Phone System			
		91002-01000	00 - Cedarcreek - I	New Phone System			
Sigmanet, Inc	\$17,904.95	(\$17,904.95)	\$0.00	Technology Costs			
			****				

\$17,904.95

(\$17,904.95)

\$0.00 Project Totals for 91002-0100000 - Cedarcreek - New Phone System

		Encumbr	ances, Expenses and	Current Liabilities			
VENDOR	ENCUMBRANCE	EXPENDITURE	BALANCE	DESCRIPTION			
		91002-0150	0000 - Emblem - Ne	ew Phone System			
Sigmanet, Inc	\$21,829.92	(\$21,829.92)	\$0.00	Technology Costs			
	\$21,829.92	(\$21,829.92)	\$0.00	Project Totals for 91002-0150000 - Emblem - New Phone System			
	91002-0200000 - Highlands - New Phone System						
Sigmanet, Inc	\$17,872.43	(\$17,872.43)	\$0.00	Technology Costs			
	\$17,872.43	(\$17,872.43)	\$0.00	Project Totals for 91002-0200000 - Highlands - New Phone System			
		91002-025000	0 - Mountainview ·	- New Phone System			
Sigmanet, Inc	\$22,446.65	(\$22,446.65)	\$0.00	Technology Costs			
	\$22,446.65	(\$22,446.65)	\$0.00	Project Totals for 91002-0250000 - Mountainview - New Phone System			
				ew Phone System			
Sigmanet, Inc	\$24,294.82	(\$24,294.82)	· ·	Technology Costs			
	\$24,294.82	(\$24,294.82)	\$0.00	Project Totals for 91002-0300000 - Rio Vista - New Phone System			
		91002-0350	000 - Rosedell - N	ew Phone System			
Sigmanet, Inc	\$20,081.40	(\$20,081.40)	\$0.00	Technology Costs			
	\$20,081.40	(\$20,081.40)	\$0.00	Project Totals for 91002-0350000 - Rosedell - New Phone System			
		91002-040000	00 - Santa Clarita -	New Phone System			
Sigmanet, Inc	\$19,990.98	(\$19,990.98)	\$0.00	Technology Costs			
	\$19,990.98	(\$19,990.98)	\$0.00	Project Totals for 91002-0400000 - Santa Clarita - New Phone System			
		91002-0450000	- Charles Helmers	s - New Phone System			
Sigmanet, Inc	\$21,449.52	(\$21,449.52)	\$0.00	Technology Costs			
	\$21,449.52	(\$21,449.52)	\$0.00	Project Totals for 91002-0450000 - Charles Helmers - New Phone System			
	91002-0500000 - Skyblue Mesa - New Phone System						
Sigmanet, Inc	\$17,595.75	(\$17,595.75)	\$0.00	Technology Costs			
	\$17,595.75	(\$17,595.75)	\$0.00	Project Totals for 91002-0500000 - Skyblue Mesa - New Phone System			
	91002-0550000 - James Foster - New Phone System						
Sigmanet, Inc	\$17,612.01	(\$17,612.01)	\$0.00	Technology Costs			
	\$17,612.01	(\$17,612.01)	\$0.00	Project Totals for 91002-0550000 - James Foster - New Phone System			
		91002-065000	0 - Plum Canyon -	New Phone System			
Sigmanet, Inc	\$18,852.30	(\$18,852.30)	\$0.00	Technology Costs			
	\$18,852.30	(\$18,852.30)	\$0.00	Project Totals for 91002-0650000 - Plum Canyon - New Phone System			

Encumbrances, Expenses and Current Liabilities

VENDOR	ENCUMBRANCE	EXPENDITURE	BALANCE	DESCRIPTION			
	91002-0700000 - North Park - New Phone System						
Sigmanet, Inc	\$21,217.55	(\$21,217.55)	\$0.00	Technology Costs			
	\$21,217.55	(\$21,217.55)	\$0.00	Project Totals for 91002-0700000 - North Park - New Phone System			
91002-0750000 - Bridgeport - New Phone System							
Sigmanet, Inc	\$21,950.04	(\$21,950.04)	\$0.00	Technology Costs			
	\$21,950.04	(\$21,950.04)	\$0.00	Project Totals for 91002-0750000 - Bridgeport - New Phone System			
	91002-0800000 - Tesoro - New Phone System						
Sigmanet, Inc	\$17,966.06	(\$17,966.06)		Technology Costs			
	\$17,966.06	(\$17,966.06)	\$0.00	Project Totals for 91002-0800000 - Tesoro - New Phone System			
91002-0850000 - West Creek - New Phone System							
Sigmanet, Inc	\$21,095.33	(\$21,095.33)	\$0.00	Technology Costs			
Sigmanet, Inc	\$21,095.33 \$21,095.33	(\$21,095.33) (\$21,095.33)		Technology Costs Project Totals for 91002-0850000 - West Creek - New Phone System			
Sigmanet, Inc	\$21,095.33	(\$21,095.33)	\$0.00				
Sigmanet, Inc  ARC Document Solutions, Llc	\$21,095.33	(\$21,095.33)	\$0.00	Project Totals for 91002-0850000 - West Creek - New Phone System  emodel/Single Point of Entry			
	\$21,095.33 91003-	(\$21,095.33) -0550000 - James F	\$0.00 Foster - Lobby R	Project Totals for 91002-0850000 - West Creek - New Phone System  emodel/Single Point of Entry			
ARC Document Solutions, LIc	\$21,095.33 <b>91003</b> - \$1,308.67	(\$21,095.33) -0550000 - James F (\$1,308.67)	\$0.00 Foster - Lobby R \$0.00	Project Totals for 91002-0850000 - West Creek - New Phone System  emodel/Single Point of Entry  Contracted Services  Blinds and Shutters			
ARC Document Solutions, Llc Blinds & Shutters Of All Kinds, Inc.	\$21,095.33 <b>91003</b> - \$1,308.67 \$1,817.77	(\$21,095.33) -0550000 - James F (\$1,308.67) (\$1,817.77)	\$0.00 Foster - Lobby R \$0.00 \$0.00	Project Totals for 91002-0850000 - West Creek - New Phone System  emodel/Single Point of Entry  Contracted Services  Blinds and Shutters			
ARC Document Solutions, Llc Blinds & Shutters Of All Kinds, Inc. CDW Government, Inc.	\$21,095.33 <b>91003</b> - \$1,308.67 \$1,817.77 \$1,786.87	(\$21,095.33)  -0550000 - James I (\$1,308.67) (\$1,817.77) (\$1,786.87)	\$0.00 Foster - Lobby R \$0.00 \$0.00 (\$0.00)	Project Totals for 91002-0850000 - West Creek - New Phone System  emodel/Single Point of Entry  Contracted Services Blinds and Shutters  Technology Costs			
ARC Document Solutions, Llc Blinds & Shutters Of All Kinds, Inc. CDW Government, Inc. Dept. of General Services	\$21,095.33 <b>91003</b> - \$1,308.67 \$1,817.77 \$1,786.87 \$8,117.29	(\$21,095.33)  -0550000 - James F (\$1,308.67) (\$1,817.77) (\$1,786.87) (\$8,117.29)	\$0.00 Foster - Lobby R \$0.00 \$0.00 (\$0.00)	Project Totals for 91002-0850000 - West Creek - New Phone System  emodel/Single Point of Entry  Contracted Services Blinds and Shutters  Technology Costs  District Support Costs			
ARC Document Solutions, Llc Blinds & Shutters Of All Kinds, Inc. CDW Government, Inc. Dept. of General Services Division Of The State Architect	\$21,095.33 91003- \$1,308.67 \$1,817.77 \$1,786.87 \$8,117.29 \$4,100.00	(\$21,095.33)  -0550000 - James F  (\$1,308.67) (\$1,817.77) (\$1,786.87) (\$8,117.29) (\$4,100.00)	\$0.00 Foster - Lobby R \$0.00 \$0.00 (\$0.00) \$0.00	Project Totals for 91002-0850000 - West Creek - New Phone System  emodel/Single Point of Entry  Contracted Services  Blinds and Shutters  Technology Costs  District Support Costs  Plan Check Fees			
ARC Document Solutions, Llc Blinds & Shutters Of All Kinds, Inc. CDW Government, Inc. Dept. of General Services Division Of The State Architect Gonzalez Goodale Architects	\$21,095.33 91003- \$1,308.67 \$1,817.77 \$1,786.87 \$8,117.29 \$4,100.00 \$18,358.00	(\$21,095.33)  -0550000 - James F (\$1,308.67) (\$1,817.77) (\$1,786.87) (\$8,117.29) (\$4,100.00) (\$17,018.20)	\$0.00 Foster - Lobby R \$0.00 \$0.00 (\$0.00) \$0.00 \$0.00 \$1,339.80	Project Totals for 91002-0850000 - West Creek - New Phone System  emodel/Single Point of Entry  Contracted Services  Blinds and Shutters  Technology Costs  District Support Costs  Plan Check Fees  Architect Fees			
ARC Document Solutions, Llc Blinds & Shutters Of All Kinds, Inc. CDW Government, Inc. Dept. of General Services Division Of The State Architect Gonzalez Goodale Architects Home Depot Credit Services	\$21,095.33 91003- \$1,308.67 \$1,817.77 \$1,786.87 \$8,117.29 \$4,100.00 \$18,358.00 \$146.73	(\$21,095.33)  -0550000 - James F (\$1,308.67) (\$1,817.77) (\$1,786.87) (\$8,117.29) (\$4,100.00) (\$17,018.20) (\$146.73)	\$0.00  Foster - Lobby R  \$0.00  \$0.00  (\$0.00)  \$0.00  \$0.00  \$1,339.80  \$0.00	Project Totals for 91002-0850000 - West Creek - New Phone System  emodel/Single Point of Entry  Contracted Services  Blinds and Shutters  Technology Costs  District Support Costs  Plan Check Fees  Architect Fees  Materials and Supplies			
ARC Document Solutions, Llc Blinds & Shutters Of All Kinds, Inc. CDW Government, Inc. Dept. of General Services Division Of The State Architect Gonzalez Goodale Architects Home Depot Credit Services Office Depot	\$21,095.33 91003- \$1,308.67 \$1,817.77 \$1,786.87 \$8,117.29 \$4,100.00 \$18,358.00 \$146.73 \$2,170.08	(\$21,095.33)  -0550000 - James F (\$1,308.67) (\$1,817.77) (\$1,786.87) (\$8,117.29) (\$4,100.00) (\$17,018.20) (\$146.73) (\$2,170.08)	\$0.00  Foster - Lobby R  \$0.00  \$0.00  (\$0.00)  \$0.00  \$0.00  \$0.00  \$0.00  \$1,339.80  \$0.00  \$0.00	Project Totals for 91002-0850000 - West Creek - New Phone System  emodel/Single Point of Entry  Contracted Services  Blinds and Shutters  Technology Costs  District Support Costs  Plan Check Fees  Architect Fees  Materials and Supplies  Materials and Supplies			
ARC Document Solutions, Llc Blinds & Shutters Of All Kinds, Inc. CDW Government, Inc. Dept. of General Services Division Of The State Architect Gonzalez Goodale Architects Home Depot Credit Services Office Depot Plumbing Authority	\$21,095.33 91003- \$1,308.67 \$1,817.77 \$1,786.87 \$8,117.29 \$4,100.00 \$18,358.00 \$146.73 \$2,170.08 \$2,871.00	(\$21,095.33)  -0550000 - James F (\$1,308.67) (\$1,817.77) (\$1,786.87) (\$8,117.29) (\$4,100.00) (\$17,018.20) (\$146.73) (\$2,170.08) (\$2,871.00)	\$0.00  Foster - Lobby R  \$0.00  \$0.00  (\$0.00)  \$0.00  \$0.00  \$1,339.80  \$0.00  \$0.00  \$0.00	Project Totals for 91002-0850000 - West Creek - New Phone System  emodel/Single Point of Entry  Contracted Services Blinds and Shutters  Technology Costs  District Support Costs  Plan Check Fees  Architect Fees  Materials and Supplies  Materials and Supplies  Plumbing Costs			
ARC Document Solutions, Llc Blinds & Shutters Of All Kinds, Inc. CDW Government, Inc. Dept. of General Services Division Of The State Architect Gonzalez Goodale Architects Home Depot Credit Services Office Depot Plumbing Authority Pyrotection Specialists, Inc.	\$21,095.33 91003- \$1,308.67 \$1,817.77 \$1,786.87 \$8,117.29 \$4,100.00 \$18,358.00 \$146.73 \$2,170.08 \$2,871.00 \$1,250.00	(\$21,095.33)  -0550000 - James F (\$1,308.67) (\$1,817.77) (\$1,786.87) (\$8,117.29) (\$4,100.00) (\$17,018.20) (\$146.73) (\$2,170.08) (\$2,871.00) (\$1,250.00)	\$0.00  Foster - Lobby R  \$0.00  \$0.00  (\$0.00)  \$0.00  \$0.00  \$1,339.80  \$0.00  \$0.00  \$0.00  \$0.00	Project Totals for 91002-0850000 - West Creek - New Phone System  emodel/Single Point of Entry  Contracted Services Blinds and Shutters  Technology Costs  District Support Costs  Plan Check Fees  Architect Fees  Materials and Supplies  Materials and Supplies  Plumbing Costs  Fire Protection			
ARC Document Solutions, LIc Blinds & Shutters Of All Kinds, Inc. CDW Government, Inc. Dept. of General Services Division Of The State Architect Gonzalez Goodale Architects Home Depot Credit Services Office Depot Plumbing Authority Pyrotection Specialists, Inc. Redrock Security & Cabling, Inc.	\$21,095.33 91003- \$1,308.67 \$1,817.77 \$1,786.87 \$8,117.29 \$4,100.00 \$18,358.00 \$146.73 \$2,170.08 \$2,871.00 \$1,250.00 \$1,916.72	(\$21,095.33)  -0550000 - James F (\$1,308.67) (\$1,817.77) (\$1,786.87) (\$8,117.29) (\$4,100.00) (\$17,018.20) (\$146.73) (\$2,170.08) (\$2,871.00) (\$1,250.00) (\$1,916.72)	\$0.00  Foster - Lobby R  \$0.00  \$0.00  (\$0.00)  \$0.00  \$1,339.80  \$0.00  \$0.00  \$0.00  \$0.00  \$0.00	Project Totals for 91002-0850000 - West Creek - New Phone System  emodel/Single Point of Entry  Contracted Services Blinds and Shutters Technology Costs District Support Costs Plan Check Fees Architect Fees Materials and Supplies Materials and Supplies Plumbing Costs Fire Protection Security Door Locks			
ARC Document Solutions, LIc Blinds & Shutters Of All Kinds, Inc. CDW Government, Inc. Dept. of General Services Division Of The State Architect Gonzalez Goodale Architects Home Depot Credit Services Office Depot Plumbing Authority Pyrotection Specialists, Inc. Redrock Security & Cabling, Inc. Signal Multimedia	\$21,095.33 91003- \$1,308.67 \$1,817.77 \$1,786.87 \$8,117.29 \$4,100.00 \$18,358.00 \$146.73 \$2,170.08 \$2,871.00 \$1,250.00 \$1,916.72 \$1,137.40	(\$21,095.33)  -0550000 - James F (\$1,308.67) (\$1,817.77) (\$1,786.87) (\$8,117.29) (\$4,100.00) (\$17,018.20) (\$146.73) (\$2,170.08) (\$2,871.00) (\$1,250.00) (\$1,916.72) (\$1,137.40)	\$0.00  Foster - Lobby R  \$0.00  \$0.00  (\$0.00)  \$0.00  \$1,339.80  \$0.00  \$0.00  \$0.00  \$0.00  \$0.00  \$0.00	Project Totals for 91002-0850000 - West Creek - New Phone System  emodel/Single Point of Entry  Contracted Services Blinds and Shutters Technology Costs District Support Costs Plan Check Fees Architect Fees Materials and Supplies Materials and Supplies Plumbing Costs Fire Protection Security Door Locks Advertising			
ARC Document Solutions, LIc Blinds & Shutters Of All Kinds, Inc. CDW Government, Inc. Dept. of General Services Division Of The State Architect Gonzalez Goodale Architects Home Depot Credit Services Office Depot Plumbing Authority Pyrotection Specialists, Inc. Redrock Security & Cabling, Inc. Signal Multimedia Spec Compliance Service	\$21,095.33 91003- \$1,308.67 \$1,817.77 \$1,786.87 \$8,117.29 \$4,100.00 \$18,358.00 \$146.73 \$2,170.08 \$2,871.00 \$1,250.00 \$1,916.72 \$1,137.40 \$3,575.00	(\$21,095.33)  -0550000 - James F (\$1,308.67) (\$1,817.77) (\$1,786.87) (\$8,117.29) (\$4,100.00) (\$17,018.20) (\$146.73) (\$2,170.08) (\$2,871.00) (\$1,250.00) (\$1,250.00) (\$1,916.72) (\$1,137.40) (\$3,575.00)	\$0.00  Foster - Lobby R  \$0.00  \$0.00  (\$0.00)  \$0.00  \$0.00  \$1,339.80  \$0.00  \$0.00  \$0.00  \$0.00  \$0.00  \$0.00  \$0.00  \$0.00  \$0.00	Project Totals for 91002-0850000 - West Creek - New Phone System  emodel/Single Point of Entry  Contracted Services Blinds and Shutters Technology Costs District Support Costs Plan Check Fees Architect Fees Materials and Supplies Materials and Supplies Plumbing Costs Fire Protection Security Door Locks Advertising DSA Inspector			

### 91003-0700000 - North Park - Lobby Remodel/Single Point of Entry

Karnak Developments, Inc	\$42,817.82	(\$42,817.82)	\$0.00	Construction Costs
Rachlin Partners, Inc.	\$2,745.00	(\$2,745.00)	\$0.00	Architect Fees
	\$45,562.82	(\$45,562.82)	\$0.00	Project Totals for 91003-0700000 - North Park - Lobby Remodel/Single Point of Entry

91003-0750000 - Bridgeport - Lobby Remodel - Single Point of Entry

Encumbrances, Expenses and Current Liabilities							
VENDOR	ENCUMBRANCE	EXPENDITURE	BALANCE	DESCRIPTION			
Karnak Developments, Inc	\$46,256.04	(\$46,256.04)	\$0.00	Construction Costs			
Rachlin Partners, Inc.	\$2,745.00	(\$2,745.00)	\$0.00	Architect Fees			
	\$49,001.04	(\$49,001.04)	\$0.00	Project Totals for 91003-0750000 - Bridgeport - Lobby Remodel - Single Point of Entry			
91004-0650000 - Plum Canyon - Parking Lot Control Gates							
Carter Fence Company Inc.	\$8,450.00	(\$8,450.00)	\$0.00	Fencing Costs			
	\$8,450.00	(\$8,450.00)	\$0.00	Project Totals for 91004-0650000 - Plum Canyon - Parking Lot Control Gates			
		91005-0250	0000 - Mountainvi	ew - Site Fencing			
Magnum Fence And Security, Inc.	\$29,481.00	(\$29,481.00)	\$0.00	Fencing Costs			
	\$29,481.00	(\$29,481.00)	\$0.00	Project Totals for 91005-0250000 - Mountainview - Site Fencing			
		91005-03	300000 - Rio Vista	- Site Fencing			
ARC Document Solutions, Llc	\$20.00	(\$20.00)	\$0.00	Contracted Services			
California Fencing	\$79,896.30	(\$69,001.35)	\$10,894.95	Fence Installer			
Signal Multimedia	\$1,678.60	(\$1,678.60)	\$0.00	Advertising			
	\$81,594.90	(\$70,699.95)	\$10,894.95	Project Totals for 91005-0300000 - Rio Vista - Site Fencing			
HMC Architects, Inc	\$34,086.00		0000 - Plum Canyo \$34,086.00				
HMC Architects, Inc	\$34,086.00	\$0.00 \$0.00		Project Totals for 91005-0650000 - Plum Canyon - Site Fencing			
		91006-0400000 -	Santa Clarita - Fi	re Alarm Replacement			
Gonzalez Goodale Architects	\$41,670.72	\$0.00	\$41,670.72				
	\$41,670.72	\$0.00	\$41,670.72	Project Totals for 91006-0400000 - Santa Clarita - Fire Alarm Replacement			
		91007-0200000 -	Highlands - Singl	e Point of Entry Fence			
Magnum Fence And Security, Inc.	\$10,797.00	(\$10,797.00)	\$0.00	Fencing Costs			
	\$10,797.00	(\$10,797.00)	\$0.00	Project Totals for 91007-0200000 - Highlands - Single Point of Entry Fence			
		91007-0400000 - S	Santa Clarita - Sing	gle Point of Entry Fence			
Magnum Fence And Security, Inc.	\$53,000.00	(\$53,000.00)	\$0.00	Fencing Costs			
Newhall-Valencia Lock & Key	\$989.00	(\$989.00)	\$0.00	Security Costs			
	\$53,989.00	(\$53,989.00)	\$0.00	Project Totals for 91007-0400000 - Santa Clarita - Single Point of Entry Fence			
		91007-0800000	- Tesoro - Single	Point of Entry Fence			
Blinds & Shutters Of All Kinds, Inc.	\$328.90	(\$328.90)	\$0.00	Blinds and Shutters			
Floor Connection, Inc.	\$0.00	\$0.00	\$0.00	Flooring Costs			
Karnak Developments, Inc	\$15,653.05	(\$15,653.05)	\$0.00	Construction Costs			

Encumbrances, Expenses and Current Liabilities

VENDOR	ENCUMBRANCE	<b>EXPENDITURE</b>	BALANCE	DESCRIPTION
Mariscal Painting	\$0.00	\$0.00	\$0.00	Painting Contractor
Office Depot	\$0.00	\$0.00	\$0.00	Materials and Supplies
Rachlin Partners, Inc.	\$0.00	\$0.00	\$0.00	Architect Fees
T. Figg Casework Installations	\$0.00	\$0.00	\$0.00	Construction Costs
The Nazerian Group	\$18,975.00	(\$18,975.00)	\$0.00	Construction Costs
Vertical V, Inc.	\$0.00	\$0.00	\$0.00	Blinds & Shutters
	\$34,956.95	(\$34,956.95)	\$0.00	Project Totals for 91007-0800000 - Tesoro - Single Point of Entry Fence

### 91009-0250000 - Mountainview - Communication System/PA

Convergeone	\$26,211.08	(\$26,211.08)	\$0.00	Technology Costs
	\$26,211.08	(\$26,211.08)	\$0.00	Project Totals for 91009-0250000 - Mountainview - Communication System/PA

### 91009-0450000 - Charles Helmers - Communication System/PA

Convergeone	\$9,660.20	\$0.00	\$9,660.20	Technology Costs
G & Y General Contractors	\$15,000.00	\$0.00	\$15,000.00	General Contractor
	\$24,660.20	\$0.00	\$24,660.20	Project Totals for 91009-0450000 - Charles Helmers - Communication System/PA

### 91009-0500000 - Communication System/PA - Skyblue Mesa

Pacificom	\$1,989.38	(\$1,989.38)	\$0.00	Technology Costs
	\$1,989.38	(\$1,989.38)	\$0.00	Project Totals for 91009-0500000 - Communication System/PA - Skyblue Mesa

### 91009-0550000 - Communication System/PA - James Foster

Convergeone	\$27,522.66	(\$27,522.66)	\$0.00	Technology Costs
Redrock Security & Cabling, Inc.	\$250.00	(\$250.00)	\$0.00	Security Door Locks
	\$27,772.66	(\$27,772.66)	\$0.00	Project Totals for 91009-0550000 - Communication System/PA - James Foster

#### 91011-0300000 - Rio Vista - Seismic

HMC Architects, Inc	\$34,788.00	\$0.00	\$34,788.00	Architect Fees
	\$34,788.00	\$0.00	\$34,788.00	Project Totals for 91011-0300000 - Rio Vista - Seismic

### 92001-0000000 - District Office - Switch Replace/Connectivity (IT)

Allconnected Inc	\$375,700.17	(\$375,700.17)	\$0.00	Technology Costs
Bowie, Arneson, Wiles & Giannone	\$922.50	(\$922.50)	\$0.00	Legal/Auditors
	\$376,622.67	(\$376,622.67)	\$0.00	Project Totals for 92001-0000000 - District Office - Switch Replace/Connectivity (IT)

### 92001-0000007 - M & O - Switch Replace/Connectivity (IT)

				·
Allconnected Inc	\$25,407.13	(\$25,407.13)	\$0.00	Technology Costs
	\$25,407.13	(\$25,407.13)	\$0.00	Project Totals for 92001-0000007 - M & O - Switch Replace/Connectivity (IT)

		Encumbrai	nces, Expenses and (	Current Liabilities			
VENDOR	ENCUMBRANCE E	XPENDITURE	BALANCE	DESCRIPTION			
92001-0100000 - Cedarcreek - Switch Replace/Connectivity (IT)							
Allconnected Inc	\$109,726.43	(\$109,726.43)	\$0.00	Technology Costs			
	\$109,726.43	(\$109,726.43)	\$0.00	Project Totals for 92001-0100000 - Cedarcreek - Switch Replace/Connectivity (IT)			
92001-0150000 - Emblem - Switch Replace/Connectivity (IT)							
Allconnected Inc	\$180,339.20	(\$180,339.20)	\$0.00				
	\$180,339.20	(\$180,339.20)		Project Totals for 92001-0150000 - Emblem - Switch Replace/Connectivity (IT)			
	9200	1-0200000 - Hia	ıhlands - Switch I	Replace/Connectivity (IT)			
Allconnected Inc	\$137,451.23	(\$137,451.23)		Technology Costs			
	\$137,451.23	(\$137,451.23)		Project Totals for 92001-0200000 - Highlands - Switch Replace/Connectivity (IT)			
	92001-	·0250000 - Mour	ntainview - Switcl	h Replace/Connectivity (IT)			
Allconnected Inc	\$141,658.24	(\$141,658.24)	\$0.00	Technology Costs			
	\$141,658.24	(\$141,658.24)	\$0.00	Project Totals for 92001-0250000 - Mountainview - Switch Replace/Connectivity (IT)			
	9200	01-0300000 - Ric	o Vista - Switch F	Replace/Connectivity (IT)			
Allconnected Inc	\$126,299.79	(\$126,299.79)	\$0.00	Technology Costs			
	\$126,299.79	(\$126,299.79)	\$0.00	Project Totals for 92001-0300000 - Rio Vista - Switch Replace/Connectivity (IT)			
	920	01-0350000 - Ro	sedell - Switch R	Replace/Connectivity (IT)			
Allconnected Inc	\$135,424.86	(\$135,424.86)	\$0.00	Technology Costs			
	\$135,424.86	(\$135,424.86)	\$0.00	Project Totals for 92001-0350000 - Rosedell - Switch Replace/Connectivity (IT)			
	92001	-0400000 - Sant	a Clarita - Switch	n Replace/Connectivity (IT)			
Allconnected Inc	\$108,816.84	(\$108,816.84)	\$0.00	Technology Costs			
	\$108,816.84	(\$108,816.84)	\$0.00	Project Totals for 92001-0400000 - Santa Clarita - Switch Replace/Connectivity (IT)			
	92001-0	450000 - Charle	es Helmers - Swit	ch Replace/Connectivity (IT)			
Allconnected Inc	\$148,614.58	(\$148,614.58)	\$0.00	Technology Costs			
	\$148,614.58	(\$148,614.58)	\$0.00	Project Totals for 92001-0450000 - Charles Helmers - Switch Replace/Connectivity (IT)			
	92001-	-0500000 - Skyb	lue Mesa - Switcl	h Replace/Connectivity (IT)			
Allconnected Inc	\$123,769.57	(\$123,769.57)	\$0.00	Technology Costs			
	\$123,769.57	(\$123,769.57)	\$0.00	Project Totals for 92001-0500000 - Skyblue Mesa - Switch Replace/Connectivity (IT)			
	92001-0550000 - James Foster - Switch Replace/Connectivity (IT)						

**Technology Costs** 

\$127,834.20

\$127,834.20

(\$127,834.20)

(\$127,834.20)

Allconnected Inc

\$0.00 Project Totals for 92001-0550000 - James Foster - Switch Replace/Connectivity (IT)

		Eliculibrai	nces, Expenses and C	Surrent Liabilities				
VENDOR	ENCUMBRANCE E	EXPENDITURE	BALANCE	DESCRIPTION				
92001-0650000 - Plum Canyon - Switch Replace/Connectivity (IT)								
Allconnected Inc	\$128,118.97	(\$128,118.97)	\$0.00	Technology Costs				
	\$128,118.97	(\$128,118.97)	\$0.00	Project Totals for 92001-0650000 - Plum Canyon - Switch Replace/Connectivity (IT)				
92001-0700000 - North Park - Switch Replace/Connectivity (IT)								
Allconnected Inc	\$126,705.51	(\$126,705.51)	\$0.00	Technology Costs				
	\$126,705.51	(\$126,705.51)	\$0.00	Project Totals for 92001-0700000 - North Park - Switch Replace/Connectivity (IT)				
	9200	)1-0750000 - Brid	daeport - Switch	Replace/Connectivity (IT)				
Allconnected Inc	\$138,722.30	(\$138,722.30)	\$0.00					
	\$138,722.30	(\$138,722.30)	\$0.00	Project Totals for 92001-0750000 - Bridgeport - Switch Replace/Connectivity (IT)				
		•						
92001-0800000 - Tesoro - Switch Replace/Connectivity (IT)								
Allconnected Inc	\$122,148.93	(\$122,148.93)	\$0.00	Technology Costs				
	\$122,148.93	(\$122,148.93)	\$0.00	Project Totals for 92001-0800000 - Tesoro - Switch Replace/Connectivity (IT)				
	9200	1-0850000 - Wes	st Creek - Switch	Replace/Connectivity (IT)				
Allconnected Inc	\$200,977.61	(\$200,977.61)	\$0.00	Technology Costs				
	\$200,977.61	(\$200,977.61)	\$0.00	Project Totals for 92001-0850000 - West Creek - Switch Replace/Connectivity (IT)				
		92002-020	0000 - Highlands	- Site Drainage				
Carter Fence Company Inc.	\$2,950.00	(\$2,950.00)	\$0.00	Fencing Costs				
PSOMAS	\$20,225.00	(\$20,225.00)	\$0.00	Contracted Services				
R.C. Becker & Son	\$108,896.25	(\$108,896.25)	\$0.00	Land Improvements				
Signal Multimedia	\$947.48	(\$947.48)	\$0.00	Advertising				
	\$133,018.73	(\$133,018.73)	\$0.00	Project Totals for 92002-0200000 - Highlands - Site Drainage				
		92002-045000	00 - Charles Helm	ers - Site Drainage				
R.C. Becker & Son	\$57,805.54	(\$57,805.54)	(\$0.00)	Land Improvements				
	\$57,805.54	(\$57,805.54)	(\$0.00)	Project Totals for 92002-0450000 - Charles Helmers - Site Drainage				
	92004-0100000 - Cedarcreek - Survey Underground Utilities							
PSOMAS	\$38,500.00	(\$38,500.00)	\$0.00	Contracted Services				
	\$38,500.00	(\$38,500.00)	\$0.00	Project Totals for 92004-0100000 - Cedarcreek - Survey Underground Utilities				
		92006-07	50000 - Bridgepo	rt - HVAC EMS				
American Building Automation, Inc.	\$71,653.00	(\$71,653.00)	\$0.00					
3 44 44 7	\$71,653.00	(\$71,653.00)	•	Project Totals for 92006-0750000 - Bridgeport - HVAC EMS				
			·					

	Encumbrances, Expenses and Current Liabilities						
VENDOR	ENCUMBRANCE	EXPENDITURE	BALANCE	DESCRIPTION			
92008-0300000 - Rio Vista - HVAC							
Sigler Wholesale	\$45,768.81	\$0.00	\$45,768.81	HVAC Supplies			
	\$45,768.81	\$0.00	\$45,768.81	Project Totals for 92008-0300000 - Rio Vista - HVAC			
		92021-0000000	- District Office - I	nteractive Flat Panels			
Bowie, Arneson, Wiles & Giannone	\$8,733.60	(\$8,733.60)	\$0.00	Legal/Auditors			
CDW Government, Inc.	\$362.96	(\$362.96)	\$0.00	Technology Costs			
Collaboration Solutions, Inc	\$1,526.00	(\$1,526.00)	\$0.00	Technology Costs			
ELB US Inc.	\$22,049.42	(\$22,049.42)	\$0.00	Technology Costs			
Signal Multimedia	\$1,422.00	(\$1,422.00)	\$0.00	Advertising			
	\$34,093.98	(\$34,093.98)	\$0.00	Project Totals for 92021-0000000 - District Office - Interactive Flat Panels			
	1			teractive Flat Panels			
CDW Government, Inc.	\$604.95	(\$604.95)	\$0.00				
Collaboration Solutions, Inc	\$6,104.00	(\$6,104.00)	\$0.00	Technology Costs			
ELB US Inc.	\$152,636.15	(\$152,636.15)	\$0.00	5.			
	\$159,345.10	(\$159,345.10)	\$0.00	Project Totals for 92021-0100000 - Cedarcreek - Interactive Flat Panels			
		92021-01500	000 - Emblem - Inte	eractive Flat Panels			
CDW Government, Inc.	\$1,374.40	(\$1,374.40)	\$0.00	Technology Costs			
Collaboration Solutions, Inc	\$10,376.80	(\$10,376.80)	\$0.00	Technology Costs			
ELB US Inc.	\$265,829.00	(\$265,829.00)	\$0.00	Technology Costs			
	\$277,580.20	(\$277,580.20)	\$0.00	Project Totals for 92021-0150000 - Emblem - Interactive Flat Panels			
		92021-020000	00 - Highlands - Int	eractive Flat Panels			
CDW Government. Inc.	\$574.70	(\$574.70)	\$0.00	Technology Costs			
Collaboration Solutions, Inc	\$5,798.80	(\$5,798.80)	\$0.00	u.			
ELB US Inc.	\$134,182.75	(\$134,182.75)	\$0.00				
	\$140,556.25	(\$140,556.25)	· ·	Project Totals for 92021-0200000 - Highlands - Interactive Flat Panels			
		· · · · · ·		nteractive Flat Panels			
CDW Government, Inc.	\$937.67	(\$937.67)	\$0.00	Technology Costs			
Collaboration Solutions, Inc	\$9,461.20	(\$9,461.20)	\$0.00	Technology Costs			
ELB US Inc.	\$249,421.75	(\$249,421.75)	\$0.00	Technology Costs			
	\$259,820.62	(\$259,820.62)	\$0.00	Project Totals for 92021-0250000 - Mountainview - Interactive Flat Panels			
		92021-03000	00 - Rio Vista - Inte	eractive Flat Panels			
CDW Government, Inc.	\$756.19	(\$756.19)	\$0.00				
Collaboration Solutions, Inc	\$7,630.00	(\$7,630.00)	\$0.00	0,			
		(* , , , , , , , , , , , , , , , , , , ,					

\$0.00 Technology Costs

\$181,881.00

(\$181,881.00)

ELB US Inc.

	Encumbrances, Expenses and Current Liabilities						
VENDOR	ENCUMBRANCE	EXPENDITURE	BALANCE	DESCRIPTION			
	\$190,267.19	(\$190,267.19)	\$0.00	Project Totals for 92021-0300000 - Rio Vista - Interactive Flat Panels			
	92021-0350000 - Rosedell - Interactive Flat Panels						
CDW Government, Inc.	\$967.92	(\$967.92)	\$0.00	Technology Costs			
Collaboration Solutions, Inc	\$9,766.40	(\$9,766.40)	\$0.00	Technology Costs			
ELB US Inc.	\$239,485.53	(\$239,485.53)	\$0.00	Technology Costs			
	\$250,219.85	(\$250,219.85)	\$0.00	Project Totals for 92021-0350000 - Rosedell - Interactive Flat Panels			
		92021-0400000	- Santa Clarita - Ir	nteractive Flat Panels			
CDW Government, Inc.	\$695.69	(\$695.69)	\$0.00	Technology Costs			
Collaboration Solutions, Inc	\$7,019.60	(\$7,019.60)	\$0.00	Technology Costs			
ELB US Inc.	\$185,531.75	(\$185,531.75)		Technology Costs			
	\$193,247.04	(\$193,247.04)	\$0.00	Project Totals for 92021-0400000 - Santa Clarita - Interactive Flat Panels			
	•	00004 0450000	211 111	Internative Flat Banda			
-				Interactive Flat Panels			
CDW Government, Inc.	\$907.43	(\$907.43)	\$0.00	Technology Costs			
Collaboration Solutions, Inc	\$9,156.00	(\$9,156.00)	\$0.00	Technology Costs			
ELB US Inc.	\$229,678.00	(\$229,678.00)		Technology Costs			
	\$239,741.43	(\$239,741.43)	\$0.00	Project Totals for 92021-0450000 - Charles Helmers - Interactive Flat Panels			
		92021-0500000 -	Skyblue Mesa - I	nteractive Flat Panels			
CDW Government, Inc.	\$756.19	(\$756.19)	\$0.00	Technology Costs			
Collaboration Solutions, Inc	\$7,630.00	(\$7,630.00)	\$0.00	Technology Costs			
ELB US Inc.	\$163,985.00	(\$163,985.00)	\$0.00	Technology Costs			
	\$172,371.19	(\$172,371.19)	\$0.00	Project Totals for 92021-0500000 - Skyblue Mesa - Interactive Flat Panels			
		92021-0550000 -	- James Foster - I	nteractive Flat Panels			
CDW Government, Inc.	\$725.94	(\$725.94)	\$0.00				
Collaboration Solutions, Inc	\$7,324.80	(\$7,324.80)	\$0.00				
ELB US Inc.	\$186,782.00	(\$186,782.00)	\$0.00	Technology Costs			
	\$194,832.74	(\$194,832.74)	\$0.00	Project Totals for 92021-0550000 - James Foster - Interactive Flat Panels			
		92021-0650000	- Plum Canyon - I	nteractive Flat Panels			
CDW Government, Inc.	\$786.44	(\$786.44)		Technology Costs			
Collaboration Solutions, Inc	\$7,935.20	(\$7,935.20)	\$0.00				
ELB US Inc.	\$189,480.00	(\$189,480.00)	\$0.00	· ·			
	\$198,201.64	(\$198,201.64)	\$0.00	Project Totals for 92021-0650000 - Plum Canyon - Interactive Flat Panels			
		92021-0700000	) - North Park - Int	teractive Flat Panels			
CDW Government, Inc.	\$937.67	(\$937.67)		Technology Costs			
, , , , , , , , , , , , , , , , , , , ,	,,,,,,,,,,,,,,,,,,,,,,,,,,,,,,,,,,,,,,,	(,,,,,,,,,,,,,,,,,,,,,,,,,,,,,,,,,,,,,,					

Encumbrances, Expenses and Current Liabilities							
VENDOR	ENCUMBRANCE	EXPENDITURE	BALANCE	DESCRIPTION			
Collaboration Solutions, Inc	\$9,461.20	(\$9,461.20)	\$0.00	Technology Costs			
ELB US Inc.	\$222,079.00	(\$222,079.00)	\$0.00	Technology Costs			
	\$232,477.87	(\$232,477.87)	\$0.00	Project Totals for 92021-0700000 - North Park - Interactive Flat Panels			
	92021-0750000 - Bridgeport - Interactive Flat Panels						
CDW Government, Inc.	\$1,058.66	(\$1,058.66)	\$0.00	Technology Costs			
Collaboration Solutions, Inc	\$10,682.00	(\$10,682.00)	\$0.00	Technology Costs			
ELB US Inc.	\$259,915.76	(\$259,915.76)		Technology Costs			
	\$271,656.42	(\$271,656.42)	\$0.00	Project Totals for 92021-0750000 - Bridgeport - Interactive Flat Panels			
92021-0800000 - Tesoro - Interactive Flat Panels							
CDW Government, Inc.	\$725.94	(\$725.94)	\$0.00	Technology Costs			
Collaboration Solutions, Inc	\$7,324.80	(\$7,324.80)	\$0.00	Technology Costs			
ELB US Inc.	\$182,081.00	(\$182,081.00)	\$0.00	Technology Costs			
	\$190,131.74	(\$190,131.74)	\$0.00	Project Totals for 92021-0800000 - Tesoro - Interactive Flat Panels			
				teractive Flat Panels			
CDW Government, Inc.	\$1,028.42	(\$1,028.42)	\$0.00	57			
Collaboration Solutions, Inc	\$10,376.80	(\$10,376.80)	\$0.00	Technology Costs			
ELB US Inc.	\$284,220.00	(\$284,220.00)	\$0.00	<u>.</u>			
	\$295,625.22	(\$295,625.22)	\$0.00	Project Totals for 92021-0850000 - West Creek - Interactive Flat Panels			
	9202	22-0000000 - Distri	ct Office New Ser	vers & Power Upgrade for IT			
Sigmanet, Inc	\$216,159.39	(\$216,159.39)	\$0.00	Technology Costs			
	\$216,159.39	(\$216,159.39)	\$0.00	Project Totals for 92022-0000000 - District Office New Servers & Power Upgrade for IT			
	930	001-0000000 - HVA	<u>.                                </u>	or District Office 2nd Floor			
Pacific Mechanical Service, Inc.	\$10,850.00	(\$10,850.00)	\$0.00				
	\$10,850.00	(\$10,850.00)	\$0.00	Project Totals for 93001-0000000 - HVAC Zone Upgrade for District Office 2nd Floor			
	93002-0400000 - Santa Clarita - Activity & Turf Areas						
ABC Playground Safety (JTD)	\$900.00	(\$900.00)	\$0.00	Playground Safety Testing			
Dave Bang Associates, Inc. Of California	\$131,985.83	(\$131,985.83)	\$0.00	Furniture & Equipment			
	\$132,885.83	(\$132,885.83)	\$0.00	Project Totals for 93002-0400000 - Santa Clarita - Activity & Turf Areas			
		93002-0550000	- James Foster -	Activity & Turf Areas			
ABC Playground Safety (JTD)	\$700.00	(\$700.00)	\$0.00	Playground Safety Testing			
			****				

\$0.00 Furniture & Equipment

\$0.00 Project Totals for 93002-0550000 - James Foster - Activity & Turf Areas

\$47,314.08

\$48,014.08

(\$47,314.08)

(\$48,014.08)

Dave Bang Associates, Inc. Of California

Encumbrances, Expenses and Current Liabilities							
VENDOR	ENCUMBRANCE	EXPENDITURE	BALANCE	DESCRIPTION			
93002-0700000 - North Park - Activity & Turf Areas							
ABC Playground Safety (JTD)	\$900.00	(\$900.00)	\$0.00	Playground Safety Testing			
Dave Bang Associates, Inc. Of California	\$110,005.83	(\$3,204.05)	\$106,801.78	Furniture & Equipment			
	\$110,905.83	(\$4,104.05)	\$106,801.78	Project Totals for 93002-0700000 - North Park - Activity & Turf Areas			
	9300	3-0250000 - Moun	tainview - Asphal	t Concrete Pavement - Play C			
Mission Paving & Sealing	\$22,172.00	(\$21,063.40)	\$1,108.60	Paving & Sealing			
	\$22,172.00	(\$21,063.40)	\$1,108.60	Project Totals for 93003-0250000 - Mountainview - Asphalt Concrete Pavement - Play C			
	93003-0300000 - Rio Vista - Asphalt/Concrete Pavement - Play Court						
Mission Paving & Sealing	\$20,655.00	(\$19,622.25)	\$1,032.75	Paving & Sealing			
	\$20,655.00	(\$19,622.25)	\$1,032.75	Project Totals for 93003-0300000 - Rio Vista - Asphalt/Concrete Pavement - Play Court			
	9300	03-0400000 - Santa	a Clarita - Asphalt	/Concrete Pavement - Play C			
Dave Bang Associates, Inc. Of California	\$0.00	\$0.00	\$0.00	Furniture & Equipment			
Gonzalez Goodale Architects	\$93,600.00	\$0.00	\$93,600.00	Architect Fees			
	\$93,600.00	\$0.00	\$93,600.00	Project Totals for 93003-0400000 - Santa Clarita - Asphalt/Concrete Pavement - Play C			
	93000	3-0450000 - Charle	es Helmers - Asph	nalt/Concrete Pavement - Play			
Mission Paving & Sealing	\$13,665.00	(\$12,981.75)	\$683.25	Paving & Sealing			
	\$13,665.00	(\$12,981.75)	\$683.25	Project Totals for 93003-0450000 - Charles Helmers - Asphalt/Concrete Pavement - Play			
				oncrete Pavement - Play Cour			
Mission Paving & Sealing	\$18,500.00	(\$17,575.00)	\$925.00				
	\$18,500.00	(\$17,575.00)	\$925.00	Project Totals for 93003-0750000 - Bridgeport - Asphalt/Concrete Pavement - Play Cour			
	93004-0750000 - Bridgeport - Shade Structure						
ARC Document Solutions, Llc	\$403.30	(\$403.30)	\$0.00	Contracted Services			
GHM Construction & Engineering	\$14,973.00	(\$14,973.00)	\$0.00	General Contractor			
Greenshine New Energy	\$22,228.78	(\$22,228.78)	\$0.00	Solar Light Poles Providers			
HMC Architects, Inc	\$49,660.00	\$0.00	\$49,660.00	Architect Fees			
Mark Beall & Associates	\$2,790.00	(\$2,790.00)	\$0.00	Landscape Architecture			
Nv5 West, Inc	\$4,854.00	(\$4,854.00)	\$0.00	Other Construction Costs			
Shade Structures	\$89,790.00	(\$89,790.00)	\$0.00	Shade Structure Contractor			
The Nazerian Group	\$18,584.00	(\$18,584.00)	\$0.00	Construction Costs			
Valley	\$2,500.00	(\$2,500.00)	\$0.00	Pest Control			
	*						

93006-0200000 - Highlands - New Flex Classroom

\$49,660.00 Project Totals for 93004-0750000 - Bridgeport - Shade Structure

\$205,783.08

(\$156,123.08)

Encumbrances, Expenses and Current Liabilities

VENDOR	ENCUMBRANCE	EXPENDITURE	BALANCE	DESCRIPTION
ARC Document Solutions, Llc	\$1,435.98	(\$1,435.98)	\$0.00	Contracted Services
California Geological Survey	\$3,600.00	(\$3,600.00)	\$0.00	Other Construction Costs
Division Of The State Architect	\$9,110.00	(\$9,110.00)	\$0.00	Plan Check Fees
Fire Ace Inc	\$175.00	(\$175.00)	\$0.00	Fire Protection
HMC Architects, Inc	\$21,060.00	(\$12,150.00)	\$8,910.00	Architect Fees
JTS Modular	\$590,000.00	(\$72,914.88)	\$517,085.12	Portable/Modular Building Designer/Builder
Koury Engineering & Testing	\$10,600.00	(\$10,600.00)	\$0.00	Testing & Surveys
Leach Group Inc.	\$5,150.00	\$0.00	\$5,150.00	DSA In-plant Inspector
Nv5 West, Inc	\$25,366.50	\$0.00	\$25,366.50	Other Construction Costs
Placeworks, Inc.	\$5,077.00	(\$5,077.00)	\$0.00	CEQA Consultant
PSOMAS	\$38,500.00	(\$38,500.00)	\$0.00	Contracted Services
Signal Multimedia	\$1,687.60	(\$1,687.60)	\$0.00	Advertising
The Signal	\$1,669.60	(\$1,669.60)	\$0.00	Advertising
	\$713,431.68	(\$156,920.06)	\$556,511.62	Project Totals for 93006-0200000 - Highlands - New Flex Classroom

### 93006-0250000 - Mountainview - New Flex Classroom

Gonzalez Goodale Architects	\$1,518.75	(\$1,518.75)	\$0.00	Architect Fees
Koury Engineering & Testing	\$10,600.00	(\$10,600.00)	\$0.00	Testing & Surveys
Placeworks, Inc.	\$5,077.00	(\$5,077.00)	\$0.00	CEQA Consultant
PSOMAS	\$42,000.00	(\$42,000.00)	\$0.00	Contracted Services
	\$59,195.75	(\$59,195.75)	\$0.00	Project Totals for 93006-0250000 - Mountainview - New Flex Classroom

#### 93006-0300000 - Rio Vista - New Flex Classroom

PSOMAS	\$42,000.00	(\$42,000.00)	\$0.00	Contracted Services
	\$42,000.00	(\$42,000.00)	\$0.00	Project Totals for 93006-0300000 - Rio Vista - New Flex Classroom

#### 93006-0350000 - Rosedell - New Flex Classroom

ARC Document Solutions, Llc	\$91.37	(\$91.37)	\$0.00	Contracted Services
HMC Architects, Inc	\$303.75	(\$303.75)	\$0.00	Architect Fees
PSOMAS	\$38,500.00	(\$38,500.00)	\$0.00	Contracted Services
	\$38,895.12	(\$38,895.12)	\$0.00	Project Totals for 93006-0350000 - Rosedell - New Flex Classroom

### 93006-0400000 - Santa Clarita - New Flex Classroom

Gonzalez Goodale Architects	\$2,025.00	(\$2,025.00)	\$0.00	Architect Fees
Koury Engineering & Testing	\$7,733.34	(\$7,733.34)	\$0.00	Testing & Surveys
Placeworks, Inc.	\$3,048.50	(\$3,048.50)	\$0.00	CEQA Consultant
PSOMAS	\$38,500.00	(\$38,500.00)	\$0.00	Contracted Services
Verde Design	\$0.00	\$0.00	\$0.00	Landscape Designer
	\$51,306.84	(\$51,306.84)	\$0.00	Project Totals for 93006-0400000 - Santa Clarita - New Flex Classroom

Encumbrances, Expenses and Current Liabilities							
VENDOR	ENCUMBRANCE	EXPENDITURE	BALANCE	DESCRIPTION			
		93006-0450000	· Charles Helmers	- New Flex Classroom			
PSOMAS	\$39,000.00	(\$39,000.00)	\$0.00	Contracted Services			
	\$39,000.00	(\$39,000.00)	\$0.00	Project Totals for 93006-0450000 - Charles Helmers - New Flex Classroom			
93006-0500000 - Skyblue Mesa - New Flex Classroom							
PSOMAS	\$35,500.00	(\$35,500.00)	\$0.00	Contracted Services			
	\$35,500.00	(\$35,500.00)	\$0.00	Project Totals for 93006-0500000 - Skyblue Mesa - New Flex Classroom			
		93006-07000	00 - North Park - N	ew Flex Classroom			
PSOMAS	\$42,000.00	(\$42,000.00)	\$0.00	Contracted Services			
	\$42,000.00	(\$42,000.00)	\$0.00	Project Totals for 93006-0700000 - North Park - New Flex Classroom			
	400 000 00			ew Flex Classroom			
PSOMAS	\$39,000.00	(\$39,000.00)	\$0.00	Contracted Services			
	\$39,000.00	(\$39,000.00)	\$0.00	Project Totals for 93006-0750000 - Bridgeport - New Flex Classroom			
		93006-0800	0000 - Tesoro - Nev	w Flex Classroom			
PSOMAS	\$36,000.00	(\$36,000.00)	\$0.00	Contracted Services			
	\$36,000.00	(\$36,000.00)	\$0.00	Project Totals for 93006-0800000 - Tesoro - New Flex Classroom			
	93008	3-0250000 - Mount	ainview - Asphalt	Concrete Pavement (Parking)			
Mission Paving & Sealing	\$24,996.00	(\$23,746.20)	\$1,249.80	Paving & Sealing			
	\$24,996.00	(\$23,746.20)	\$1,249.80	Project Totals for 93008-0250000 - Mountainview - Asphalt Concrete Pavement (Parking)			
	930	008-0300000 - Rio	Vista - Asphalt Co	encrete Pavement (Parking)			
Mission Paving & Sealing	\$13,770.00	(\$13,081.50)	\$688.50	Paving & Sealing			
	\$13,770.00	(\$13,081.50)	\$688.50	Project Totals for 93008-0300000 - Rio Vista - Asphalt Concrete Pavement (Parking)			
	93008-0400000 - Santa Clarita - Asphalt Concrete Pavement (Parking						
Golden State Labor	\$3,045.00	(\$3,045.00)	\$0.00	Contracted Services			
Knowland Construction	\$7,522.50	(\$7,522.50)	\$0.00	DSA Inspector			
Nv5 West, Inc	\$5,344.00	(\$1,019.00)	\$4,325.00	Other Construction Costs			
PSOMAS	\$18,744.00	(\$18,408.00)	\$336.00	Contracted Services			
R.C. Becker & Son	\$319,356.94	(\$206,401.44)	\$112,955.50	Land Improvements			
	\$354,012.44	(\$236,395.94)	\$117,616.50	Project Totals for 93008-0400000 - Santa Clarita - Asphalt Concrete Pavement (Parking			

### 93008-0450000 - Charles Helmers - Asphalt Concrete Pavement (Parki

Mission Paving & Sealing	\$9,110.00	(\$8,654.50)	\$455.50	Paving & Sealing
	\$9,110.00	(\$8,654.50)	\$455.50	Project Totals for 93008-0450000 - Charles Helmers - Asphalt Concrete Pavement (Parki

VENDOR	ENCUMBRANCE	EXPENDITURE	BALANCE	DESCRIPTION
	9300	9-0070000 - Mair	ntenance & Opera	ations - Roof Replacement
Affordable Inspections	\$975.00	(\$975.00)		Inspection Costs
National Roofing Consultants, Inc.	\$5,450.00	(\$5,450.00)	\$0.00	Roofing Consultants
Rey-Crest Construction	\$94,100.00	(\$94,100.00)	\$0.00	Roofing & Waterproofing Installer
	\$100,525.00	(\$100,525.00)	\$0.00	Project Totals for 93009-0070000 - Maintenance & Operations - Roof Replacement
		93009-0250000	- Mountainview	- Roof Replacement
Affordable Inspections	\$8,550.00	(\$8,550.00)	\$0.00	Inspection Costs
ARC Document Solutions, Llc	\$22.94	(\$22.94)	\$0.00	Contracted Services
Golden State Labor	\$5,566.50	(\$5,566.50)	\$0.00	Contracted Services
National Roofing Consultants, Inc.	\$34,150.00	(\$23,725.00)	\$10,425.00	Roofing Consultants
Pacific Mechanical Service, Inc.	\$8,000.00	(\$7,200.00)	\$800.00	HVAC
Pacific Single Ply Inc.	\$1,092,421.00	(\$877,295.70)	\$215,125.30	Roofing Contractor
Plumbing Authority	\$822.00	(\$822.00)	\$0.00	Plumbing Costs
Signal Multimedia	\$2,785.40	(\$2,785.40)	\$0.00	Advertising
	\$1,152,317.84	(\$925,967.54)	\$226,350.30	Project Totals for 93009-0250000 - Mountainview - Roof Replacement
Floor Connection, Inc.	\$41,648.27 \$41,648.27	(\$35,998.62) (\$35,998.62)	00000 - Santa Cla \$5,649.65 \$5,649.65	
Floor Connection, Inc.	9301 \$28,217.40	3-0450000 - Cha (\$28,217.40)		pper/Lower Pods Flooring Flooring Costs
Reliable Floor Covering, Inc.	\$27,282.00	(\$27,282.00)	\$0.00	
	\$55,499.40	(\$55,499.40)	<u>`</u>	Project Totals for 93013-0450000 - Charles Helmers - Upper/Lower Pods Flooring
Floor Connection Inc	\$55,499.40	(\$55,499.40) 93013-050	\$0.00 00000 - Skyblue N	Project Totals for 93013-0450000 - Charles Helmers - Upper/Lower Pods Flooring  Mesa - Flooring
Floor Connection, Inc.	\$55,499.40 \$32,872.45	(\$55,499.40) 93013-050 (\$32,872.45)	\$0.00 00000 - Skyblue N \$0.00	Project Totals for 93013-0450000 - Charles Helmers - Upper/Lower Pods Flooring  Mesa - Flooring  Flooring Costs
	\$55,499.40 \$32,872.45 \$32,872.45	(\$55,499.40) 93013-050 (\$32,872.45) (\$32,872.45) 93013-0	\$0.00 00000 - Skyblue N \$0.00 \$0.00	Project Totals for 93013-0450000 - Charles Helmers - Upper/Lower Pods Flooring  Mesa - Flooring  Flooring Costs  Project Totals for 93013-0500000 - Skyblue Mesa - Flooring  ark - Flooring
	\$55,499.40 \$32,872.45 \$32,872.45 \$93,190.61	(\$55,499.40) 93013-050 (\$32,872.45) (\$32,872.45) 93013-0 (\$91,555.01)	\$0.00 00000 - Skyblue N \$0.00 \$0.00 700000 - North Pa \$1,635.60	Project Totals for 93013-0450000 - Charles Helmers - Upper/Lower Pods Flooring  Mesa - Flooring  Flooring Costs  Project Totals for 93013-0500000 - Skyblue Mesa - Flooring  ark - Flooring  Flooring Costs
	\$55,499.40 \$32,872.45 \$32,872.45	(\$55,499.40) 93013-050 (\$32,872.45) (\$32,872.45) 93013-0	\$0.00 00000 - Skyblue N \$0.00 \$0.00 700000 - North Pa \$1,635.60	Project Totals for 93013-0450000 - Charles Helmers - Upper/Lower Pods Flooring  Mesa - Flooring  Flooring Costs  Project Totals for 93013-0500000 - Skyblue Mesa - Flooring  ark - Flooring
Floor Connection, Inc.	\$32,872.45 \$32,872.45 \$32,872.45 \$93,190.61 \$93,190.61	(\$55,499.40)  93013-050 (\$32,872.45) (\$32,872.45)  93013-0 (\$91,555.01) (\$91,555.01)	\$0.00 \$0.00 \$0.00 \$0.00 700000 - North Pa \$1,635.60 \$1,635.60 0 - Bridgeport - E	Project Totals for 93013-0450000 - Charles Helmers - Upper/Lower Pods Flooring  Mesa - Flooring  Flooring Costs  Project Totals for 93013-0500000 - Skyblue Mesa - Flooring  ark - Flooring  Flooring Costs  Project Totals for 93013-0700000 - North Park - Flooring
Floor Connection, Inc.	\$55,499.40 \$32,872.45 \$32,872.45 \$93,190.61	(\$55,499.40)  93013-050 (\$32,872.45) (\$32,872.45)  93013-07 (\$91,555.01) (\$91,555.01)  93013-075000 (\$148,844.78)	\$0.00  00000 - Skyblue N  \$0.00  \$0.00  700000 - North Pi  \$1,635.60  \$1,635.60  0 - Bridgeport - E  \$21,834.82	Project Totals for 93013-0450000 - Charles Helmers - Upper/Lower Pods Flooring  Mesa - Flooring Flooring Costs Project Totals for 93013-0500000 - Skyblue Mesa - Flooring  ark - Flooring Flooring Costs Project Totals for 93013-0700000 - North Park - Flooring  Building A Flooring Flooring Costs Flooring Costs
Floor Connection, Inc.  Floor Connection, Inc.  Floor Connection, Inc.  Reliable Floor Covering, Inc.	\$32,872.45 \$32,872.45 \$32,872.45 \$93,190.61 \$93,190.61	(\$55,499.40)  93013-050 (\$32,872.45) (\$32,872.45)  93013-0 (\$91,555.01) (\$91,555.01)	\$0.00  00000 - Skyblue N  \$0.00  \$0.00  700000 - North Pi  \$1,635.60  \$1,635.60  0 - Bridgeport - E  \$21,834.82  \$0.00	Project Totals for 93013-0450000 - Charles Helmers - Upper/Lower Pods Flooring  Mesa - Flooring Flooring Costs Project Totals for 93013-0500000 - Skyblue Mesa - Flooring  ark - Flooring Flooring Costs Project Totals for 93013-0700000 - North Park - Flooring  Building A Flooring Flooring Costs Flooring Costs

Encumbrances, Expenses and Current Liabilities						
VENDOR	ENCUMBRANCE	EXPENDITURE	BALANCE	DESCRIPTION		
	9301	5-0070000 - Main	tenance & Operat	ions - Interior/Exterior Paint		
Cali Painting Inc.	\$31,800.00	(\$31,800.00)	\$0.00	Painting Costs		
	\$31,800.00	(\$31,800.00)	\$0.00	Project Totals for 93015-0070000 - Maintenance & Operations - Interior/Exterior Paint		
93015-0350000 - Rosedell - Interior/Exterior Paint						
Cali Painting Inc.	\$24,800.00	(\$23,560.00)	\$1,240.00	Painting Costs		
	\$24,800.00	(\$23,560.00)	\$1,240.00	Project Totals for 93015-0350000 - Rosedell - Interior/Exterior Paint		
		93015-0400000	- Santa Clarita - I	nterior/Exterior Paint		
Cali Painting Inc.	\$23,800.00	(\$23,800.00)	\$0.00	Painting Costs		
Prime Painting Contractors, Inc.	\$13,800.00	(\$13,110.00)	\$690.00	Painting Costs		
	\$37,600.00	(\$36,910.00)	\$690.00	Project Totals for 93015-0400000 - Santa Clarita - Interior/Exterior Paint		
		93015-0500000	- Skyblue Mesa -	Interior/Exterior Paint		
Prime Painting Contractors, Inc.	\$53,000.00	(\$50,350.00)	\$2,650.00	Painting Costs		
	\$53,000.00	(\$50,350.00)	\$2,650.00	Project Totals for 93015-0500000 - Skyblue Mesa - Interior/Exterior Paint		
Marianal Painting	¢54 c00 00			Interior/Exterior Paint		
Mariscal Painting	\$54,600.00 \$54,600.00	(\$54,600.00) (\$54,600.00)	\$0.00 \$0.00			
	ψ34,000.00	(434,000.00)	ψ0.00	Troject Totals for 30013-000000 - James Foster - Interior/Exterior Faint		
		93015-070000	0 - North Park - In	terior/Exterior Paint		
Mariscal Painting	\$700.00	\$0.00	\$700.00	Painting Contractor		
	\$700.00	\$0.00	\$700.00	Project Totals for 93015-0700000 - North Park - Interior/Exterior Paint		
	93031-	·0250000 - Mounta	ainview - Replace	Exterior Door Locks & Hardw		
Dan Lyman Construction	\$102,500.00	(\$102,500.00)	\$0.00	Door and Door Lock Installer		
	\$102,500.00	(\$102,500.00)	\$0.00	Project Totals for 93031-0250000 - Mountainview - Replace Exterior Door Locks & Hardw		
	9	93033-0700000 - N	lorth Park - Vinyl	Wall Fabric replacement		
Excel Acoustics	\$27,533.00	(\$27,533.00)	\$0.00	Ceiling Contractor		
	\$27,533.00	(\$27,533.00)	\$0.00	Project Totals for 93033-0700000 - North Park - Vinyl Wall Fabric replacement		
		93035-0350000 -	Rosedell - Classr	room Building Addition		
HMC Architects, Inc	\$333,268.00	(\$1,602.25)	\$331,665.75	Architect Fees		
	\$333,268.00	(\$1,602.25)	\$331,665.75	Project Totals for 93035-0350000 - Rosedell - Classroom Building Addition		
	930	)35-0450000 - Cha	arles Helmers - Cla	assroom Building Addition		
ARC Document Solutions, Llc	\$245.28	(\$245.28)		Contracted Services		
	Ţ2.51 <b>20</b>	(+= :0:20)	Ţ3.00			

Encumbrances, Expenses and Current Liabilities

VENDOR	ENCUMBRANCE	EXPENDITURE	BALANCE	DESCRIPTION
SGH Architects	\$412,503.52	(\$17,848.71)	\$394,654.81	Architect Fees
	\$412,748.80	(\$18,093.99)	\$394,654.81	Project Totals for 93035-0450000 - Charles Helmers - Classroom Building Addition

### 93035-0650000 - Plum Canyon - Classroom Building Addition

ARC Document Solutions, Llc	\$2,206.11	(\$2,206.11)	\$0.00	Contracted Services
Golden State Labor	\$1,229.00	(\$1,229.00)	\$0.00	Contracted Services
HMC Architects, Inc	\$377,184.20	(\$90,483.10)	\$286,701.10	Architect Fees
Koury Engineering & Testing	\$1,194.00	\$0.00	\$1,194.00	Testing & Surveys
Nv5 West, Inc	\$63,497.00	\$0.00	\$63,497.00	Other Construction Costs
Verdical Group LLC	\$19,836.00	\$0.00	\$19,836.00	Commissioning Consultant
Woodcliff Co.	\$9,985,800.00	\$0.00	\$9,985,800.00	General Contractor
	\$10,450,946.31	(\$93,918.21)	\$10,357,028.10	Project Totals for 93035-0650000 - Plum Canyon - Classroom Building Addition

### 93038-0100000 - Cedarcreek - New Multipurpose Building

ARC Document Solutions, Llc	\$129.29	(\$129.29)	\$0.00	Contracted Services
California Geological Survey	\$3,600.00	(\$3,600.00)	\$0.00	Other Construction Costs
County Of Los Angeles	\$1,530.00	(\$1,530.00)	\$0.00	Permits & Fees
Division Of The State Architect	\$65,190.00	(\$65,190.00)	\$0.00	Plan Check Fees
Fire Ace Inc	\$350.00	(\$350.00)	\$0.00	Fire Protection
Placeworks, Inc.	\$6,097.00	(\$6,097.00)	\$0.00	CEQA Consultant
RMA Geoscience	\$0.00	\$0.00	\$0.00	Geotechnical Costs
RMA Group	\$14,135.00	(\$14,135.00)	\$0.00	Geotechnical Services Consultant
SGH Architects	\$239,720.00	(\$126,775.00)	\$112,945.00	Architect Fees
	\$330,751.29	(\$217,806.29)	\$112,945.00	Project Totals for 93038-0100000 - Cedarcreek - New Multipurpose Building

#### 98301-0000000 - Charles Helmers - HVAC/Roof/Fire Alarm

Balfour Beatty Construction	\$3,406,300.41	(\$3,406,300.41)	\$0.00	Construction Costs
Bowie, Arneson, Wiles & Giannone	\$13,497.75	(\$13,497.75)	\$0.00	Legal/Auditors
Ca Department Of Education	\$1,680.00	(\$1,680.00)	\$0.00	Plan Check Fees
Carmichael-Kemp	\$272,236.11	(\$272,236.11)	\$0.00	Architect Fees
Division Of The State Architect	\$27,895.80	(\$27,895.80)	\$0.00	Plan Check Fees
Machado Environmental	\$0.00	\$0.00	\$0.00	Environmental Costs
McCarthy Inspection Services, Inc	\$82,041.33	(\$82,041.33)	(\$0.00)	DSA Inspector
Nv5 West, Inc	\$5,168.50	(\$5,168.50)	\$0.00	Other Construction Costs
Office Depot	\$0.00	\$0.00	\$0.00	Materials and Supplies
Reliable Floor Covering, Inc.	\$0.00	\$0.00	\$0.00	Flooring Costs
Santa Clarita Valley School Food Service	\$0.00	\$0.00	\$0.00	Contracted Services
	\$3,808,819.90	(\$3,808,819.90)	\$0.00	Project Totals for 98301-0000000 - Charles Helmers - HVAC/Roof/Fire Alarm

### Salaries & Benefits - Measure EE Staff

VENDOR	ENCUMBRANCE	EXPENDITURE	BALANCE	DESCRIPTION
CALPERS	\$39,406.57	(\$39,406.57)	\$0.00	District Support Costs
Keenan & Associates	\$349.92	(\$349.92)	\$0.00	District Support Costs
LS&S	\$497.64	(\$497.64)	\$0.00	District Project Support
Metropolitan Life Ins. Co.	\$540.01	(\$540.01)	\$0.00	District Support Costs
SIRMA III	\$14,396.12	(\$14,396.12)	\$0.00	District Support Costs
Standard Insurance Co	\$3,346.74	(\$3,346.74)	\$0.00	District Support Costs
State of California	\$112.96	(\$112.96)	\$0.00	District Support Costs
S.U.S.D.	\$1,103,726.27	(\$1,103,726.27)	\$0.00	District Support Costs
	\$1,162,376.23	(\$1,162,376.23)	\$0.00	Project Totals for Salaries & Benefits - Measure EE Staff
			•	

\$13,256,345.83 District Grand Totals for Saugus Union School District (for selected data)

\$32,584,540.82

(\$19,328,194.99)