# **SAUGUS UNION SCHOOL DISTRICT**

# **2014** General Obligation Bond Authorization

### **Measure EE**









**Committee Members:** 


Citizen's Oversight Committee Report

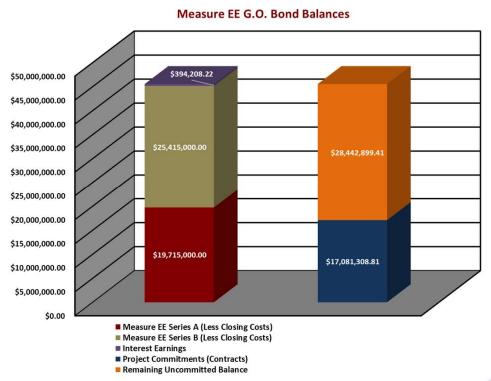
November 15, 2018

Robert Aholt, Jessica Coleman, Patricia Conwell, Lisa Eichman, John Estrada, Chris Gerrick, Jason Warren Gibbs, Collin Schoenfeld, Paul Travis

### Measure EE Overview

On November 4, 2014, the voters of the Saugus Union School District (the "District") authorized Measure EE under the Proposition 39 statutes. Measure EE authorized the issuance of \$148 million in General Obligation Bonds (the "Bonds"). The proceeds of the Bonds are intended to be used to improve District schools by upgrading instructional classrooms, improving school safety and security, repairing/replacing deteriorated roofs, lighting and electrical systems where needed.









# **Priority School Project Budget Estimates & Commitments**

	ONGOING PROJECTS							
No.	Project #	District Project Name	Budget Estimate	Commitments Encumbrance	Expenditures	Remaining Commitments Balance		
1	Future Projects	Future Projects	8,796,401.26	0.00	0.00	0.00		
2	00000	Bond Project Support (FY 18/19)	175,000.00	96,062.52	(23,375.00)	72,687.52		
3	90002	State New Const. & Mod. Eligibility	100,000.00	100,000.00	(60,807.50)	39,192.50		
4	90003	Site Specific Master Plan (Emblem, Santa Clarita, Mountainview, Foster)	110,000.00	95,023.20	(85,388.71)	9,634.49		
5	90004	Science Classroom Performa	39,927.81	39,927.81	(1,611.74)	38,316.07		
6	91001	Security System Upgrade - Exterior Door Locks	828,578.00	1,145,050.87	(497,528.71)	647,522.16		
7	91003	Lobby Remodel/Single Point of Entry (James Foster)	1,286,500.00	630,756.24	(453,184.48)	177,571.76		
8	91004	Parking Lot Control Gates (James Foster)	90,272.00	0.00	0.00	0.00		
9	91005	Site Fencing (Rio Vista)	531,960.00	0.00	0.00	0.00		
10	91007	Reconfig. Front of School/ Single Point of Entry (Tesoro)	656,270.00	88,977.54	(85,865.34)	3,112.20		
11	91009	Communication System/P.A. (James Foster)	30,000.00	26,307.24	(24,222.66)	2,084.58		
12	93006	New Science Lab Classroom	2,790,000.00	488,533.87	(392,103.87)	96,430.00		
13	93009	Roof Replacement (Mountainview, M & O)	1,477,710.00	115,587.00	(12,357.00)	103,230.00		
14	93031	Replacement of Exterior Doors & Hardware (Mountainview)	102,500.00	102,500.00	0.00	102,500.00		
15	93035	Classroom Building Addition (Rosedell, Helmers)	11,048,400.00	745,771.52	(3,966.38)	741,805.14		
16	93038	New Multipurpose Building (Cedarcreek)	3,682,800.00	324,751.29	(119,271.79)	205,479.50		
17	Salaries & Benefits	Measure EE Staff (FY 18/19)	400,000.00	98,378.78	(98,378.78)	0.00		
18	COMPLETE	**COMPLETED PROJECTS	12,983,680.93	12,983,680.93	(12,976,837.18)	6,843.75		
		*** GRAND TOTALS (SERIES A & SERIES B):	\$45,130,000.00	<u>\$17,081,308.81</u>	(\$14,834,899.14)	<u>\$2,246,409.67</u>		

<sup>\*</sup> All records per District data as of 10/27/2018





<sup>\*\*</sup> Completed projects detailed starting on Page 22

<sup>\*\*\*</sup> Does not include interest earned

# **Project updates**

**Project Update Since Last COC Meeting on October 18, 2018** 

# Security System Upgrades – Exterior Door Locks Replace Exterior Doors & Hardware

#### **Description of Projects**

Installing electronic locks on exterior doors to provide additional security around site perimeter. Current site in progress is Mountainview. In addition to installing door locks, all exterior doors and hardware are being replaced.

Project Start Date: November 2018
Project Completion Date: February 2019

#### Mountainview Exterior Doors & Hardware Replacement - Before











# Lobby Remodel / Single Point of Entry

#### **Description of Projects**

Remodel lobby to create a single point of entry and provide additional security. Current site in progress is James Foster.

Project Start Date: January 2017
Project Completion Date: September 2018

### James Foster Lobby – After











# Lobby Remodel / Single Point of Entry

James Foster Lobby – After











# Lobby Remodel / Single Point of Entry

### James Foster Lobby – After









### Reconfigure Front of School/Single Point of Entry

#### **Description of Projects**

Reconfiguring the front of schools to create single points of entry is in the Comprehensive Master Plan. The current school site in progress is Tesoro. Phase I covered preliminary investigation of some of the challenges and the installation of the new entry door and concrete path. Phase II is the conversion of the existing conference room to the single point of entry and converting the work area into a new conference room. Phase III will modify the existing wrought iron fencing and entry gates to accommodate a single point of entry.

Project Start Date: December 2016

**Project Completion Date: June 2019** 

#### Tesoro Point of Entry Phase III - Before









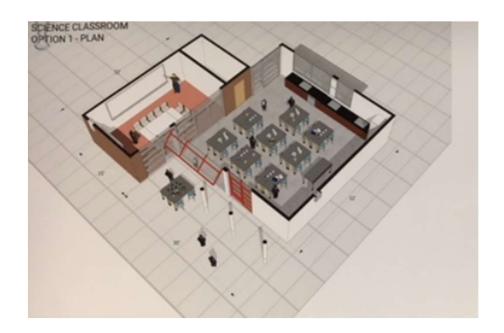


### **New Science Lab Classroom**

#### **Description of Projects**

The District hired HMC Group and Gonzales Goodale Architects to engineer the science building location and site work for the new modular science classroom at Highlands, Mountainview and Santa Clarita, respectively. Construction is to commence January 29, 2019.


Project Start Date: November 2017
Project Completion Date: August 2019







# **New Science Lab Classroom**









### New Multipurpose Building - Cedarcreek

#### **Description of Projects**

SGH Architects will design and engineer the site and building for the new Multi-Purpose Room (MPR) building at Cedarcreek Elementary School. The Project includes preparing the documents for the construction of the MPR building, including but not limited to: New Multi-Purpose Room, kitchen serving line, food storage room, site work, restrooms, ADA parking and path of travel, schematic design thru DSA closeout.

Project Start Date: Design work to start April 2018

**Project Completion Date: 2022 Fiscal Year** 

#### **New MPR Rendering**







# New Multipurpose Building - Cedarcreek

### **New MPR Rendering**











### **Roof Replacement – Maintenance & Operations**

#### **Description of Projects**

The roof on the Maintenance and Transportation building is approximately 25 years old and needs replacing. The building has a high and low roof, totaling approximately 4,750 square foot of roofing. The District has hired Rey-Crest Construction to remove both the existing roofs and replace them with a new roof.

Project Start Date: August 2018
Project Completion Date: October 2018

#### **Roof Replacement – During Construction**












### **Roof Replacement – Maintenance & Operations**


#### **Description of Projects**


The roof on the Maintenance and Transportation building is approximately 25 years old and needs replacing. The building has a high and low roof, totaling approximately 4,750 square foot of roofing. The District has hired Rey-Crest Construction to remove both the existing roofs and replace them with a new roof.

Project Start Date: August 2018
Project Completion Date: October 2018

#### Roof Replacement - Complete











### **Classroom Building Addition - Helmers**

### **Description of Projects**

The District hired SGH Architects to design and engineer the site for a new 2-story classroom building, including a science classroom. The scope of the building will include classrooms, science lab classroom, break out spaces, restrooms, storage and an outdoor learning area.

Construction to commence in 2019-2020.



#### SITE PLAN

SAUGUS UNION SCHOOL DISTRICT

**NEW 2-STORY CLASSROOM & SCIENCE BUILDING @ CHARLES HELMERS ELEMENTARY SCHOOL** 

**SCHEMATIC DESIGN PHASE** 

**JULY 6, 2018** 

sgh





### Classroom Building Addition - Rosedell

#### **Description of Projects**

The District hired HMC Architects to design and engineer the site for a new 2-story classroom building, including a science classroom. The scope of the building will include classrooms, break out spaces, restrooms, storage and an outdoor learning area.

Construction to commence in 2020-2022.

Pictures will be provided as substantial progress is made





# **Ongoing Projects**

# **Ongoing Measure EE Projects**





	Security System Upgrade/Exterior Door Locks						
No.	District Project Number	District School Campus Name	Budget Estimate	Project Commitments	Remaining Budget		
1	91001-0150000	Emblem - Security System Upgrade - Exterior Door Locks	60,605.00	60,826.12	-221.12		
2	91001-0250000	Mountainview - Security System Upgrade - Exterior Door Locks	165,630.00	564,696.18	-399,066.18		
3	91001-0400000	Santa Clarita - Security System Upgrade - Exterior Door Locks	64,170.00	5.16	64,164.84		
4	91001-0450000	Charles Helmers - Security System Upgrade - Exterior Door Locks	49,910.00	0.00	49,910.00		
5	91001-0650000	Plum Canyon - Security System Upgrade - Exterior Door Locks	90,016.00	0.00	90,016.00		
6	91001-0700000	North Park - Security System Upgrade - Exterior Door Locks	151,227.00	185,281.08	-34,054.08		
7	91001-0800000	Tesoro - Security System Upgrade - Exterior Door Locks	97,218.00	191,472.02	-94,254.02		
8	91001-0850000	West Creek - Security System Upgrade - Exterior Door Locks	111,620.00	110,737.11	882.89		
9	91001-0000000	District Office - Security System Upgrade - Exterior Door Locks	38,182.00	32,033.20	6,148.80		
		TOTAL:	<u>828,578.00</u>	<u>1,145,050.87</u>	<u>-316,472.87</u>		

<sup>\*</sup> All records per District data as of 10/27/2018





	LOBBY REMODEL/SINGLE POINT OF ENTRY PROJECTS						
No.	Project Number	District School Campus Name	Budget Estimate	<b>Project Commitments</b>	Remaining Budget		
1	91003-0550000	James Foster - Lobby Remodel/Single Point of Entry	\$1,286,500.00	\$630,756.24	\$655,743.76		
		TOTAL:	<u>\$1,286,500.00</u>	<u>\$630,756.24</u>	<u>\$655,743.76</u>		

	PARKING LOT CONTROL GATE PROJECTS						
No.	<b>Project Number</b>	District School Campus Name	Budget Estimate	<b>Project Commitments</b>	Remaining Budget		
1	91004-0550000	James Foster - Parking Lot Control Gates	\$90,272.00	\$0.00	\$90,272.00		
		TOTAL:	<u>\$90,272.00</u>	<u>\$0.00</u>	<u>\$90,272.00</u>		

	SITE FENCING PROJECTS						
No.	Project Number	District School Campus Name	Budget Estimate	<b>Project Commitments</b>	Remaining Budget		
1	91005-0300000	Rio Vista - Site Fencing	531,960.00	0.00	531,960.00		
		TOTAL:	<u>\$531,960.00</u>	<u>\$0.00</u>	<u>\$531,960.00</u>		

	RECONFIGURE FRONT OF SCHOOL/SINGLE POINT OF ENTRY PROJECTS						
No.	Project Number	District School Campus Name	Budget Estimate	<b>Project Commitments</b>	Remaining Budget		
1	91007-0800000	Tesoro - Reconfigure Front of School/Single Point of Entry	656,270.00	88,977.54	567,292.46		
		TOTAL:	<u>\$656,270.00</u>	<u>\$88,977.54</u>	<u>\$567,292.46</u>		

	COMMUNICATION SYSTEM/P.A.						
No.	<b>Project Number</b>	District School Campus Name	Budget Estimate	<b>Project Commitments</b>	Remaining Budget		
1	91009-0550000	James Foster - Communication System/P.A.	\$30,000.00	\$26,307.24	\$3,692.76		
		TOTAL:	<u>\$30,000.00</u>	<u>\$26,307.24</u>	<u>\$3,692.76</u>		

<sup>\*</sup>Per District Data as of 10/27/2018





	New Science Labs						
No.	District Project Number	District School Campus Name	Budget Estimate	Project Commitments	Remaining Budget		
1	93006-0200000	Highlands - New Science Lab	279,000.00	64,637.00	214,363.00		
2	93006-0250000	Mountainview - New Science Lab	279,000.00	68,137.00	210,863.00		
3	93006-0300000	Rio Vista - New Science Lab	279,000.00	42,000.00	237,000.00		
4	93006-0350000	Rosedell - New Science Lab	279,000.00	59,651.37	219,348.63		
5	93006-0400000	Santa Clarita - New Science Lab	279,000.00	62,608.50	216,391.50		
6	93006-0450000	Charles Helmers - New Science Lab	279,000.00	39,000.00	240,000.00		
7	93006-0500000	Skyblue Mesa - New Science Lab	279,000.00	35,500.00	243,500.00		
8	93006-0700000	North Park - New Science Lab	279,000.00	42,000.00	237,000.00		
9	93006-0750000	Bridgeport - New Science Lab	279,000.00	39,000.00	240,000.00		
10	93006-0800000	Tesoro - New Science Lab	279,000.00	36,000.00	243,000.00		
		TOTAL:	<u>2,790,000.00</u>	<u>488,533.87</u>	<u>2,301,466.13</u>		

<sup>\*</sup> All records per District data as of 10/27/18





	ROOF REPLACEMENT PROJECTS						
No.	Project Number	District School Campus Name	Budget Estimate	<b>Project Commitments</b>	Remaining Budget		
1	93009-0070000	Maintenance & Operations - Roof Replacement	\$111,600.00	\$105,050.00	\$6,550.00		
2	93009-0250000	Mountainview - Roof Replacement	\$1,366,110.00	\$10,537.00	\$1,355,573.00		
		TOTAL:	<u>\$1,477,710.00</u>	<u>\$115,587.00</u>	<u>\$1,362,123.00</u>		

	REPLACEMENT OF EXTERIOR DOORS & HARDWARE							
No.	<b>Project Number</b>	District School Campus Name	Budget Estimate	<b>Project Commitments</b>	Remaining Budget			
1	93031-0250000	Mountainview - Replacement of Exterior Doors & Hardware	\$102,500.00	\$102,500.00	\$0.00			
·-		TOTAL:	<u>\$102,500.00</u>	<u>\$102,500.00</u>	<u>\$0.00</u>			

	CLASSROOM BUILDING ADDITION						
No.	<b>Project Number</b>	District School Campus Name	Budget Estimate	<b>Project Commitments</b>	Remaining Budget		
1	93035-0350000	Rosedell - Classroom Building Addition	\$4,910,400.00	\$333,268.00	\$4,577,132.00		
2	93035-0450000	Charles Helmers - Classroom Building Addition	\$6,138,000.00	\$412,503.52	\$5,725,496.48		
		TOTAL:	<u>\$11,048,400.00</u>	<u>\$745,771.52</u>	<u>\$10,302,628.48</u>		

	NEW MULTIPURPOSE BUILDING						
No.	<b>Project Number</b>	District School Campus Name	Budget Estimate	<b>Project Commitments</b>	Remaining Budget		
1	93038-0100000	Cedarcreek - New Multipurpose Building	\$3,682,800.00	\$324,751.29	\$3,358,048.71		
		TOTAL:	<u>\$3,682,800.00</u>	<u>\$324,751.29</u>	<u>\$3,358,048.71</u>		

<sup>\*</sup>Per District Data as of 10/27/2018





# **Completed Projects**

# **Completed Measure EE Projects**





### **COMPLETED MEASURE EE PROJECTS**

PROJECT#	PROJECT DESCRIPTION	COMPLETION DATE	EXPENDITURES
00000-0000000	Bond Project Support (FY 15/16, FY 16/17 & FY 17/18)	JUNE 2018	183,683.31
Salaries & Benefits	Measure EE Staff (FY 15/16, FY 16/17 & FY 17/18)	JUNE 2018	832,329.93
92022-0000000	IT Servers & Power Upgrade	OCTOBER 2017	216,159.39
92021-0000000	Interactive Flat Panels	JANUARY 2017	27,242.56
90001-0000000	Long Range Comprehensive Master Plan	AUGUST 2016	177,522.01
91002-0000000	New Phone System	MAY 2016	112,484.22
93001-0000000	HVAC Zone Upgrade for District Office 2nd Floor	APRIL 2016	10,850.00
92001-0000000	District - Switch Replacement & Connectivity (IT)	DECEMBER 2015	376,622.67
		DISTRICT OFFICE TOTAL	\$1,936,894.09
91001-0750000	Bridgeport - Exterior Door Locks	SEPTEMBER 2018	194,570.38
91003-0750000	Bridgeport - Lobby Remodel/Single Point of Entry	SEPTEMBER 2017	49,001.04
92021-0750000	Bridgeport - Interactive Flat Panels	JANUARY 2017	271,656.42
92006-0750000	Bridgeport - HVAC EMS	AUGUST 2016	71,653.00
93013-0750000	Bridgeport - Building A Flooring	JULY 2016	114,329.77
91002-0750000	Bridgeport - New Phone System	MAY 2016	21,950.04
92001-0750000	Bridgeport - Switch Replacement/Connectivity (IT)	DECEMBER 2015	138,722.30
		BRIDGEPORT ELEMENTARY TOTAL	\$861,882.95
92004-0100000	Cedarcreek - Survey Underground Utilities	JUNE 2018	38,500.00
91001-0100000	Cedarcreek - Exterior Door Locks	MAY 2018	90,490.12
92021-0100000	Cedarcreek - Interactive Flat Panels	JANUARY 2017	159,345.10
91002-0100000	Cedarcreek - New Phone System	MAY 2016	17,904.95
92001-0100000	Cedarcreek - Switch Replacement/Connectivity (IT)	DECEMBER 2015	109,726.43
		CEDARCREEK ELEMENTARY TOTAL	\$415,966.60
92021-0450000	Charles Helmers - Interactive Flat Panels	JANUARY 2017	239,741.43
92002-0450000	Charles Helmers - Site Grading & Drainage	DECEMBER 2016	57,805.54
93013-0450000	Charles Helmers - Upper/Lower Pods Flooring	JULY 2016	55,499.40
98301-0000000	Charles Helmers - HVAC, Roof & Fire Alarm	JUNE 2016	3,808,819.90
91002-0450000	Charles Helmers - New Phone System	MAY 2016	21,449.52
92001-0450000	Charles Helmers - Switch Replacement/Connectivity	DECEMBER 2015	148,614.58
		CHARLES HELMERS ELEMENTARY TOTAL	\$4,331,930.37
92021-0150000	Emblem - Interactive Flat Panels	JANUARY 2017	277,580.20
91002-0150000	Emblem - New Phone System	MAY 2016	21,829.92
92001-0150000	Emblem - Switch Replacement & Connectivity (IT)	DECEMBER 2015	180,339.20





### **COMPLETED MEASURE EE PROJECTS**

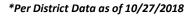
PROJECT#	PROJECT DESCRIPTION	COMPLETION DATE	EXPENDITURES
91001-0200000	Highlands - Exterior Door Locks	MARCH 2018	90,948.26
91007-0200000	Highlands - Reconfig Front of School/Single Point of Entry	MARCH 2017	10,797.00
92021-0200000	Highlands - Interactive Flat Panels	JANUARY 2017	140,556.25
92002-0200000	Highlands - Site Drainage	AUGUST 2016	133,018.73
91002-0200000	Highlands - New Phone System	MAY 2016	17,872.43
92001-0200000	Highlands - Switch Replacement & Connectivity (IT)	DECEMBER 2015	137,451.23
		HIGHLANDS ELEMENTARY TOTAL	\$530,643.90
91001-0550000	James Foster - Security System Upgrade - Exterior Door Locks	AUGUST 2017	153,478.81
92021-0550000	James Foster - Interactive Flat Panels	JANUARY 2017	194,832.74
91002-0550000	James Foster - New Phone System	MAY 2016	17,612.01
92001-0550000	James Foster - Switch Replacemnt/Connectivity (IT)	DECEMBER 2015	127,834.20
32001 0330000	sames roster. Switch neplacening connectivity (17)	JAMES FOSTER ELEMENTARY TOTAL	\$493,757.76
91002-0000007	Maintenance/Operations - New Phone System	MAY 2016	5,370.64
92001-0000007	Maintenance/Operations - Switch Replace/Connectivi	DECEMBER 2015	25,407.13
		MAINTENANCE/OPERATIONS TOTAL	\$30,777.77
91005-0250000	Mountainview - Site Fencing	SEPTEMBER 2017	29,481.00
92021-0250000	Mountainview - Interactive Flat Panels	JANUARY 2017	252,976.87
91002-0250000	Mountainview - New Phone System	MAY 2016	232,976.87
92001-0250000	Mountainview - New Phone System  Mountainview - Switch Replacement & Connectivity	DECEMBER 2015	141,658.24
92001-0230000	Mountainview - Switch Replacement & Connectivity	MOUNTAINVIEW ELEMENTARY TOTAL	\$446,562.76
			¥,
91003-0700000	North Park - Lobby Remodel/Single Point of Entry	SEPTEMBER 2017	45,562.82
92021-0700000	North Park - Interactive Flat Panels	JANUARY 2017	232,477.87
91002-0700000	North Park - New Phone System	MAY 2016	21,217.55
92001-0700000	North Park - Switch Replacement/Connectivity (IT)	DECEMBER 2015	126,705.51
		NORTH PARK ELEMENTARY TOTAL	\$425,963.75
91004-0650000	Plum Canyon - Parking Lot Control Gates	JANUARY 2017	8,450.00
92021-0650000	Plum Canyon - Interactive Flat Panels	JANUARY 2017	198,201.64
91002-0650000	Plum Canyon - New Phone System	MAY 2016	18,852.30
92001-0650000	Plum Canyon - Switch Replacement/Connectivity (IT)	DECEMBER 2015	128,118.97
	, , , , , , , , , , , , , , , , , , , ,	PLUM CANYON ELEMENTARY TOTAL	\$353,622.91





### **COMPLETED MEASURE EE PROJECTS**

PROJECT #	PROJECT DESCRIPTION	COMPLETION DATE	EXPENDITURES
91001-0300000	Rio Vista - Exterior Door Locks	MARCH 2018	134,296.47
92021-0300000	Rio Vista - Interactive Flat Panels	JANUARY 2017	190,267.19
91002-0300000	Rio Vista - New Phone System	MAY 2016	24,294.82
92001-0300000	Rio Vista - Switch Replacement & Connectivity (IT)	DECEMBER 2015	126,299.79
		RIO VISTA ELEMENTARY TOTAL	\$475,158.27
91001-0350000	Rosedell - Exterior Door Locks	MAY 2018	109,125.89
92021-0350000	Rosedell - Interactive Flat Panels	JANUARY 2017	250,219.85
91002-0350000	Rosedell - New Phone System	MAY 2016	20,081.40
92001-0350000	Rosedell - Switch Replacement & Connectivity (IT)	DECEMBER 2015	135,424.86
		ROSEDELL ELEMENTARY TOTAL	\$514,852.00
91007-0400000	Santa Clarita - Reconf Front of School/Single Point of Entry	MARCH 2017	53,989.00
92021-0400000	Santa Clarita - Interactive Flat Panels	JANUARY 2017	193,247.04
91002-0400000	Santa Clarita - New Phone System	MAY 2016	19,990.98
92001-0400000	Santa Clarita - Switch Replacement & Connectivity	DECEMBER 2015	108,816.84
		SANTA CLARITA ELEMENTARY TOTAL	\$376,043.86
91001-0500000	Skyblue Mesa - Exterior Door Locks	MAY 2018	139,360.09
91001-0300000	Skyblue Mesa - Communication/P.A. System	APRIL 2017	1,989.38
92021-0500000	Skyblue Mesa - Interactive Flat Panels	JANUARY 2017	172,371.19
91002-0500000	Skyblue Mesa - New Phone System	MAY 2016	17,595.75
92001-0500000	Skyblue Mesa - Switch Replacement/Connectivity (IT)	DECEMBER 2015	123,769.57
52001 0300000	skybide west switch replacement connectivity (ii)	SKYBLUE MESA ELEMENTARY TOTAL	\$455,085.98
			100 101 71
92021-0800000	Tesoro - Interactive Flat Panels	JANUARY 2017	190,131.74
91002-0800000 92001-0800000	Tesoro - New Phone System Tesoro - Switch Replacement & Connectivity	MAY 2016 DECEMBER 2015	17,966.06 122,148.93
92001-0800000	resoro - Switch Replacement & Connectivity	TESORO ELEMENTARY TOTAL	\$330,246.73
		TESORO ELEMENTARY TOTAL	\$550,240.75
92021-0850000	West Creek - Interactive Flat Panels	JANUARY 2017	295,625.22
91002-0850000	West Creek - New Phone System	MAY 2016	21,095.33
92001-0850000	West Creek - Switch Replacement & Connectivity (IT)	DECEMBER 2015	200,977.61
		WEST CREEK ELEMENTARY TOTAL	\$517,698.16







MEASURE EE COMPLETED PROJECTS TOTAL \$12,976,837.18

# **Expenditure Backup**

# **Expenditure Backup**





Measure EE

VENDOR	ENCUMBRANCE	EXPENDITURE	BALANCE	DESCRIPTION
		00000-0	000000 - Bond Pr	oject Support
AALRR	\$2,872.51	(\$2,872.51)	\$0.00	Legal Costs
Amazon.com	\$93.36	(\$93.36)	\$0.00	Materials and Supplies
Atkinson, Andelson, Loya, Rudd	\$2,966.25	(\$2,966.25)	\$0.00	Legal/Auditors
Bowie, Arneson, Wiles & Giannone	\$14,750.00	(\$14,750.00)	\$0.00	Legal/Auditors
California Financial Services	\$167,500.00	(\$122,812.48)	\$44,687.52	Project Planning Support
Golden State Labor	(\$0.00)	\$0.00	(\$0.00)	Contracted Services
Koppel & Gruber Public Finance	\$5,910.45	(\$2,910.45)	\$3,000.00	Consultant Costs
La County Registrar-Recorder	\$0.00	\$0.00	\$0.00	Other Planning Costs
Office Depot	\$1,903.26	(\$1,903.26)	\$0.00	Materials and Supplies
Procore Technologies, Inc	\$60,000.00	(\$45,000.00)	\$15,000.00	Technology Costs
U.S. Bank	\$750.00	(\$750.00)	\$0.00	Other Planning Costs
Vavrinek, Trine, Day & Co., LLP	\$23,000.00	(\$13,000.00)	\$10,000.00	Legal/Auditors
	\$279,745.83	(\$207,058.31)	\$72,687.52	Project Totals for 00000-0000000 - Bond Project Support
HMC Architects, Inc	\$177,522.01 \$177,522.01	(\$177,522.01) (\$177,522.01)	The state of the s	Architect Fees Project Totals for 90001-0000000 - Long Range Comprehensive Master Plan
nime Architects, inc		i i	The state of the s	(1) 2-10-10 (2) (1) (2) (1) (2) (1) (2) (1) (2) (1) (2) (1) (2) (1) (2) (1) (2) (1) (2) (1) (2) (1) (2) (1) (2) (1) (2) (1) (2) (1) (2) (1) (2) (1) (2) (2) (2) (2) (2) (2) (2) (2) (2) (2
	<b>VIII.,</b>	(****,*********************************	<b>V</b> 3.00	2-16 cm. p. comp.
		90002-0000000	- State New Con	st. & Mod. Eligibility
School Facility Consultants	\$100,000.00	(\$60,807.50)	\$39,192.50	Consultant Costs
	4400 000 00			
	\$100,000.00	(\$60,807.50)	\$39,192.50	Project Totals for 90002-0000000 - State New Const. & Mod. Eligibility
	\$100,000.00			Project Totals for 90002-0000000 - State New Const. & Mod. Eligibility  Specific Master Plan
Rachlin Partners, Inc.	\$7,735.00			e Specific Master Plan
Rachlin Partners, Inc.		90003-0100000 -	Cedarcreek - Site	e Specific Master Plan
Rachlin Partners, Inc.	\$7,735.00	90003-0100000 - (\$7,735.00) (\$7,735.00)	Cedarcreek - Site \$0.00 \$0.00	e Specific Master Plan Architect Fees
	\$7,735.00	90003-0100000 - (\$7,735.00) (\$7,735.00)	Cedarcreek - Site \$0.00 \$0.00	e Specific Master Plan  Architect Fees Project Totals for 90003-0100000 - Cedarcreek - Site Specific Master Plan  Specific Master Plan
Rachlin Partners, Inc.  Gonzalez Goodale Architects	\$7,735.00 \$7,735.00	90003-0100000 - (\$7,735.00) (\$7,735.00) 90003-0150000	\$0.00 \$0.00 \$0.00	e Specific Master Plan  Architect Fees Project Totals for 90003-0100000 - Cedarcreek - Site Specific Master Plan  Specific Master Plan
	\$7,735.00 \$7,735.00 \$8,010.00	90003-0100000 - (\$7,735.00) (\$7,735.00) 90003-0150000 (\$8,010.00) (\$8,010.00)	\$0.00 \$0.00 \$0.00 \$0.00 - Emblem - Site \$ \$0.00 \$0.00	Project Totals for 90003-0100000 - Cedarcreek - Site Specific Master Plan  Specific Master Plan  Architect Fees Project Totals for 90003-0150000 - Emblem - Site Specific Master Plan  Specific Master Plan  Specific Master Plan
	\$7,735.00 \$7,735.00 \$8,010.00	90003-0100000 - (\$7,735.00) (\$7,735.00) 90003-0150000 (\$8,010.00) (\$8,010.00)	\$0.00 \$0.00 \$0.00 \$0.00 - Emblem - Site \$ \$0.00 \$0.00	e Specific Master Plan  Architect Fees Project Totals for 90003-0100000 - Cedarcreek - Site Specific Master Plan  Specific Master Plan  Architect Fees Project Totals for 90003-0150000 - Emblem - Site Specific Master Plan

90003-0250000 - Mountainview - Site Specific Master Plan

VENDOR	ENCUMBRANCE	EXPENDITURE	BALANCE	DESCRIPTION
Gonzalez Goodale Architects	\$6,840.00	(\$6,840.00)	\$0.00	Architect Fees
	\$6,840.00	(\$6,840.00)	\$0.00	Project Totals for 90003-0250000 - Mountainview - Site Specific Master Plan
		90003-0300000 -	Rio Vista - Site	Specific Master Plan
Rachlin Partners, Inc.	\$6,247.50	(\$6,247.50)	\$0.00	Architect Fees
	\$6,247.50	(\$6,247.50)	\$0.00	Project Totals for 90003-0300000 - Rio Vista - Site Specific Master Plan
		90003-0350000 -	Rosedell - Site	Specific Master Plan
IMC Architects, Inc	\$8,666.66	(\$7,500.00)	\$1,166.66	Architect Fees
	\$8,666.66	(\$7,500.00)	\$1,166.66	Project Totals for 90003-0350000 - Rosedell - Site Specific Master Plan
		CHARLES AND SECURE ASSESSMENT AND SECURE AND SECURE ASSESSMENT AND SECURE ASSESSMENT ASS	AND ADDRESS OF THE PROPERTY OF THE PARTY OF	e Specific Master Plan
Gonzalez Goodale Architects	\$6,180.00	(\$6,180.00)	\$0.00	No transfer of the contract of
	\$6,180.00	(\$6,180.00)	\$0.00	Project Totals for 90003-0400000 - Santa Clarita - Site Specific Master Plan
DLR Group, Inc	\$7,333.33	0003-0450000 - Cha		Site Specific Master Plan  Architect Fees
DLK Group, Inc	\$7,333.33	(\$5,288.50)		Project Totals for 90003-0450000 - Charles Helmers - Site Specific Master Plan
Rachlin Partners, Inc.	\$5,652.50	90003-0500000 - Sk (\$5,652.50)	kyblue Mesa - Si \$0.00	te Specific Master Plan
	\$5,652.50	(\$5,652.50)	NATIONAL AND ADDRESS OF THE PARTY OF THE PAR	Project Totals for 90003-0500000 - Skyblue Mesa - Site Specific Master Plan
				te Specific Master Plan
	\$178.20	(\$178.20)	\$0.00	Contracted Services
	\$178.20 \$6,180.00	(\$178.20) (\$6,180.00)	\$0.00 \$0.00	Contracted Services Architect Fees
	\$178.20	(\$178.20)	\$0.00 \$0.00	Contracted Services
	\$178.20 \$6,180.00	(\$178.20) (\$6,180.00) (\$6,358.20)	\$0.00 \$0.00 \$0.00	Contracted Services Architect Fees
Gonzalez Goodale Architects	\$178.20 \$6,180.00	(\$178.20) (\$6,180.00) (\$6,358.20) 90003-0650000 - PI (\$7,500.00)	\$0.00 \$0.00 \$0.00 lum Canyon - Si \$1,166.68	Contracted Services Architect Fees Project Totals for 90003-0550000 - James Foster - Site Specific Master Plan  te Specific Master Plan Architect Fees
Gonzalez Goodale Architects	\$178.20 \$6,180.00 \$6,358.20	(\$178.20) (\$6,180.00) (\$6,358.20) 90003-0650000 - PI	\$0.00 \$0.00 \$0.00 lum Canyon - Si \$1,166.68	Contracted Services Architect Fees Project Totals for 90003-0550000 - James Foster - Site Specific Master Plan te Specific Master Plan
Gonzalez Goodale Architects	\$178.20 \$6,180.00 \$6,358.20 \$8,666.68	(\$178.20) (\$6,180.00) (\$6,358.20) 90003-0650000 - PI (\$7,500.00) (\$7,500.00)	\$0.00 \$0.00 \$0.00 lum Canyon - Si \$1,166.68 \$1,166.68	Contracted Services Architect Fees Project Totals for 90003-0550000 - James Foster - Site Specific Master Plan  te Specific Master Plan Architect Fees
ARC Document Solutions, LIc Gonzalez Goodale Architects  HMC Architects, Inc  DLR Group, Inc	\$178.20 \$6,180.00 \$6,358.20 \$8,666.68	(\$178.20) (\$6,180.00) (\$6,358.20) 90003-0650000 - PI (\$7,500.00) (\$7,500.00)	\$0.00 \$0.00 \$0.00 lum Canyon - Si \$1,166.68 \$1,166.68	Contracted Services  Architect Fees Project Totals for 90003-0550000 - James Foster - Site Specific Master Plan  te Specific Master Plan  Architect Fees Project Totals for 90003-0650000 - Plum Canyon - Site Specific Master Plan

#### Measure EE

VENDOR	ENCUMBRANCE	EXPENDITURE	BALANCE	DESCRIPTION
		90003-0750000	- Bridgeport - Site	e Specific Master Plan
DLR Group, Inc	\$7,333.34	(\$5,288.51)	\$2,044.83	Architect Fees
	\$7,333.34	(\$5,288.51)	\$2,044.83	Project Totals for 90003-0750000 - Bridgeport - Site Specific Master Plan
		2224 222		
				ssroom Performa
ARC Document Solutions, LIc	\$111.74	(\$111.74)	\$0.00	
HMC Architects, Inc	\$15,750.00	(\$1,500.00)	\$14,250.00	A PARTICULAR PRODUCTION OF THE PARTICULAR PRO
JTS Modular	\$24,066.07	\$0.00	\$24,066.07	A CONTROL OF THE CONT
	\$39,927.81	(\$1,611.74)	\$38,316.07	Project Totals for 90004-0000000 - Science Classroom Performa
	9100	1-0000000 - Distr	ict-Wide - Sec. Sy	s. Upgrade - Ext. Door Lock
ARC Document Solutions, Llc	\$205.63	(\$205.63)	\$0.00	Contracted Services
Kratos Public Safety & Security	\$9,661.54	(\$9,661.54)	\$0.00	Security Door Locks
Redrock Security & Cabling, Inc.	\$22,166.03	(\$22,166.03)	\$0.00	Security Door Locks
	\$32,033.20	(\$32,033.20)	\$0.00	Project Totals for 91001-0000000 - District-Wide - Sec. Sys. Upgrade - Ext. Door Lock
Access Hardware Supply Inc Kratos Public Safety & Security	\$4,399.16 \$86,090.96 \$90,490.12	(\$4,399.16) (\$86,090.96) (\$90,490.12)	\$0.00 \$0.00 \$0.00	John State of the Control of the Con
	910	001-0150000 - Fm	hlem - Sec Svs I	Jpgrade - Ext. Door Locks
ARC Document Solutions, Llc	\$5.16	(\$5.16)	\$0.00	
Redrock Security & Cabling, Inc.	\$60,605.00	(\$60,605.00)	\$0.00	Control Annual Control
Signal Multimedia	\$215.96	(\$215.96)	\$0.00	
	\$60,826.12	(\$60,826.12)		Project Totals for 91001-0150000 - Emblem - Sec. Sys. Upgrade - Ext. Door Locks
	₿ 910	01-0200000 - Higl		Upgrade - Ext. Door Locks
Access Hardware Supply Inc	\$1,167.58	(\$1,167.58)	\$0.00	Materials and Supplies
Integrated Security & Communications	\$13,856.66	(\$13,856.66)	\$0.00	Security Door Locks
Redrock Security & Cabling, Inc.	\$4,312.50	(\$4,312.50)	\$0.00	Security Door Locks
Tutela, Inc.	\$71,611.52	(\$71,611.52)	\$0.00	Security Door Locks
	\$90,948.26	(\$90,948.26)	\$0.00	Project Totals for 91001-0200000 - Highlands - Sec. Sys. Upgrade - Ext. Door Locks
	91001	-0250000 - Moun	tainview - Sec. Sy	s. Upgrade - Ext. Door Locks
ARC Document Solutions, Llc	\$92.18	(\$92.18)	\$0.00	A CONTRACTOR OF
			12 Cale 10 Cal	

\$563,499.00 Door and Door Lock Installer

\$0.00

\$563,499.00

Dan Lyman Construction

#### Measure EE

			Measure EE	
VENDOR	ENCUMBRANCE	EXPENDITURE	BALANCE	DESCRIPTION
Signal Multimedia	\$1,105.00	(\$1,105.00)	\$0.00	Advertising
	\$564,696.18	(\$1,197.18)	\$563,499.00	Project Totals for 91001-0250000 - Mountainview - Sec. Sys. Upgrade - Ext. Door Locks
	91	001-0300000 - Rio	Vista - Sec. Svs.	Upgrade - Ext. Door Locks
Access Hardware Supply Inc	\$4,750.12	(\$4,750.12)	\$0.00	Materials and Supplies
Redrock Security & Cabling, Inc.	\$129,546.35	(\$129,546.35)	\$0.00	Security Door Locks
	\$134,296.47	(\$134,296.47)	\$0.00	Project Totals for 91001-0300000 - Rio Vista - Sec. Sys. Upgrade - Ext. Door Locks
	91	001-0350000 - Ros	edell - Sec. Svs.	Upgrade - Ext. Door Locks
Access Hardware Supply Inc	\$3,326.47	(\$3,326.47)	\$0.00	
Redrock Security & Cabling, Inc.	\$105,799.42	(\$105,799.42)	\$0.00	Security Door Locks
▼ 300 State   100	\$109,125.89	(\$109,125.89)	\$0.00	Project Totals for 91001-0350000 - Rosedell - Sec. Sys. Upgrade - Ext. Door Locks
ARC Document Solutions, LIc	\$5.16 \$5.16	(\$5.16) (\$5.16)	\$0.00	S. Upgrade - Ext. Door Lock  Contracted Services  Project Totals for 91001-0400000 - Santa Clarita - Sec. Sys. Upgrade - Ext. Door Lock
	0100:	1 0500000 Slovbl		
Access Hardware Supply Inc	\$3.312.34	(\$3,312.34)	so.00	s. Upgrade - Ext. Door Locks  Materials and Supplies
Kratos Public Safety & Security	\$136,047.75	(\$136,047.75)	\$0.00	
	\$139,360.09	(\$139,360.09)		Project Totals for 91001-0500000 - Skyblue Mesa - Sec. Sys. Upgrade - Ext. Door Locks
	9100	1-0550000 - James	Foster - Sec. Sy	s. Upgrade - Ext. Door Locks
Access Hardware Supply Inc	\$1,167.58	(\$1,167.58)	\$0.00	Materials and Supplies
Kratos Public Safety & Security	\$152,311.23	(\$152,311.23)	\$0.00	Security Door Locks
	\$153,478.81	(\$153,478.81)	\$0.00	Project Totals for 91001-0550000 - James Foster - Sec. Sys. Upgrade - Ext. Door Locks
	910	01-0700000 - Nortl	h Park - Sec. Sys.	Upgrade - Ext. Door Locks
Kratos Public Safety & Security	\$185,065.12	(\$111,328.95)	\$73,736.17	
Signal Multimedia	\$215.96	(\$215.96)	\$0.00	Advertising
	\$185,281.08	(\$111,544.91)	\$73,736.17	Project Totals for 91001-0700000 - North Park - Sec. Sys. Upgrade - Ext. Door Locks
	910	01-0750000 - Bride	geport - Sec. Svs.	Upgrade - Ext. Door Locks
ARC Document Solutions, Llc	\$5.16	(\$5.16)	\$0.00	

\$0.00 | Security Door Locks

\$194,349.26

\$194,570.38

\$215.96

(\$194,349.26)

(\$194,570.38)

(\$215.96)

Redrock Security & Cabling, Inc.

Signal Multimedia

\$0.00 Project Totals for 91001-0750000 - Bridgeport - Sec. Sys. Upgrade - Ext. Door Locks

VENDOR	ENCUMBRANCE E	XPENDITURE	BALANCE	DESCRIPTION
	9100	1-0800000 - Tesoro	- Sec. Sys. U	pgrade - Ext. Door Locks
Redrock Security & Cabling, Inc.	\$191,256.06	(\$180,969.07)	\$10,286.99	Security Door Locks
Signal Multimedia	\$215.96	(\$215.96)	\$0.00	Advertising
	\$191,472.02	(\$181,185.03)	\$10,286.99	Project Totals for 91001-0800000 - Tesoro - Sec. Sys. Upgrade - Ext. Door Locks
	91001-	0850000 - West Cre	ek - Sec. Sys	. Upgrade - Ext. Door Locks
ARC Document Solutions, Llc	\$5.15	(\$5.15)	\$0.00	A STATE OF THE STA
Redrock Security & Cabling, Inc.	\$110,516.00	(\$110,516.00)	\$0.00	Security Door Locks
ignal Multimedia	\$215.96	(\$215.96)	\$0.00	Advertising
	\$110,737.11	(\$110,737.11)	\$0.00	Project Totals for 91001-0850000 - West Creek - Sec. Sys. Upgrade - Ext. Door Lock
igmanet, Inc	\$1,665.00 \$110,819.22	(\$1,665.00) (\$110,819.22)	\$0.00	
Bowie, Arneson, Wiles & Giannone	\$1,665.00	(\$1,665.00)	\$0.00	Legal/Auditors
igmanet, Inc				
	\$112,484.22	(\$112,484.22)	\$0.00	Project Totals for 91002-0000000 - District Office - New Phone System
Sigmanet, Inc	9100 \$5,370.64	2-0000007 - Mainter (\$5,370.64)		ions - New Phone System
igmanet, Inc			\$0.00	Control of the contro
	\$5,370.64 \$5,370.64	(\$5,370.64) (\$5,370.64) 91002-0100000 - (	\$0.00 \$0.00 Cedarcreek -	Technology Costs Project Totals for 91002-0000007 - Maintenance/Operations - New Phone System  New Phone System
	\$5,370.64 \$5,370.64 \$17,904.95	(\$5,370.64) (\$5,370.64) 91002-0100000 - ( (\$17,904.95)	\$0.00 \$0.00 Cedarcreek -	Technology Costs Project Totals for 91002-0000007 - Maintenance/Operations - New Phone System  New Phone System Technology Costs
	\$5,370.64 \$5,370.64	(\$5,370.64) (\$5,370.64) 91002-0100000 - (	\$0.00 \$0.00 Cedarcreek -	Technology Costs Project Totals for 91002-0000007 - Maintenance/Operations - New Phone System New Phone System
	\$5,370.64 \$5,370.64 \$17,904.95	(\$5,370.64) (\$5,370.64) 91002-0100000 - ( (\$17,904.95) (\$17,904.95)	\$0.00 \$0.00 Cedarcreek - \$0.00 \$0.00	Technology Costs Project Totals for 91002-0000007 - Maintenance/Operations - New Phone System  New Phone System Technology Costs
Sigmanet, Inc	\$5,370.64 \$5,370.64 \$17,904.95	(\$5,370.64) (\$5,370.64) 91002-0100000 - ( (\$17,904.95) (\$17,904.95)	\$0.00 \$0.00 Cedarcreek -   \$0.00 \$0.00	Technology Costs Project Totals for 91002-0000007 - Maintenance/Operations - New Phone System  New Phone System  Technology Costs Project Totals for 91002-0100000 - Cedarcreek - New Phone System
Sigmanet, Inc	\$5,370.64 \$5,370.64 \$17,904.95 \$17,904.95	(\$5,370.64) (\$5,370.64) 91002-0100000 - ( (\$17,904.95) (\$17,904.95) 91002-0150000	\$0.00 \$0.00 Cedarcreek - \$0.00 \$0.00	Technology Costs Project Totals for 91002-0000007 - Maintenance/Operations - New Phone System  New Phone System  Technology Costs Project Totals for 91002-0100000 - Cedarcreek - New Phone System  ew Phone System
Sigmanet, Inc	\$5,370.64 \$5,370.64 \$17,904.95 \$17,904.95 \$21,829.92	(\$5,370.64) (\$5,370.64) 91002-0100000 - ( (\$17,904.95) (\$17,904.95) 91002-0150000 - ( (\$21,829.92) (\$21,829.92)	\$0.00 \$0.00 Cedarcreek - \$0.00 \$0.00 • Emblem - Ne \$0.00 \$0.00	Technology Costs Project Totals for 91002-0000007 - Maintenance/Operations - New Phone System  New Phone System Technology Costs Project Totals for 91002-0100000 - Cedarcreek - New Phone System  ew Phone System Technology Costs
Sigmanet, Inc	\$5,370.64 \$5,370.64 \$17,904.95 \$17,904.95 \$21,829.92	(\$5,370.64) (\$5,370.64) 91002-0100000 - ( (\$17,904.95) (\$17,904.95) 91002-0150000 - ( (\$21,829.92) (\$21,829.92)	\$0.00 \$0.00 Cedarcreek -   \$0.00 \$0.00 • Emblem - Ne \$0.00 \$0.00	Technology Costs Project Totals for 91002-0000007 - Maintenance/Operations - New Phone System  New Phone System Technology Costs Project Totals for 91002-0100000 - Cedarcreek - New Phone System  ew Phone System Technology Costs Project Totals for 91002-0150000 - Emblem - New Phone System
Sigmanet, Inc	\$5,370.64 \$5,370.64 \$17,904.95 \$17,904.95 \$21,829.92 \$21,829.92	(\$5,370.64) (\$5,370.64) 91002-0100000 - ( (\$17,904.95) (\$17,904.95) 91002-0150000 - ( (\$21,829.92) (\$21,829.92) 91002-0200000 -	\$0.00 \$0.00 Cedarcreek -   \$0.00 \$0.00 • Emblem - Ne \$0.00 \$0.00	Technology Costs Project Totals for 91002-0000007 - Maintenance/Operations - New Phone System  New Phone System Technology Costs Project Totals for 91002-0100000 - Cedarcreek - New Phone System  ew Phone System Technology Costs Project Totals for 91002-0150000 - Emblem - New Phone System  Iew Phone System  Iew Phone System
Sigmanet, Inc	\$5,370.64 \$5,370.64 \$17,904.95 \$17,904.95 \$21,829.92 \$21,829.92 \$17,872.43 \$17,872.43	(\$5,370.64) (\$5,370.64) 91002-0100000 - ( (\$17,904.95) (\$17,904.95) 91002-0150000 - ( (\$21,829.92) (\$21,829.92) 91002-0200000 - ( (\$17,872.43) (\$17,872.43)	\$0.00 \$0.00 \$0.00 \$0.00 \$0.00 • Emblem - Ne \$0.00 \$0.00 \$0.00	Technology Costs Project Totals for 91002-0000007 - Maintenance/Operations - New Phone System  New Phone System Technology Costs Project Totals for 91002-0100000 - Cedarcreek - New Phone System  ew Phone System Technology Costs Project Totals for 91002-0150000 - Emblem - New Phone System  Iew Phone System Technology Costs Technology Costs
Sigmanet, Inc  Sigmanet, Inc  Sigmanet, Inc  Sigmanet, Inc	\$5,370.64 \$5,370.64 \$17,904.95 \$17,904.95 \$21,829.92 \$21,829.92 \$17,872.43 \$17,872.43	(\$5,370.64) (\$5,370.64) 91002-0100000 - ( (\$17,904.95) (\$17,904.95) 91002-0150000 - ( (\$21,829.92) (\$21,829.92) 91002-0200000 - ( (\$17,872.43) (\$17,872.43)	\$0.00 \$0.00 \$0.00 \$0.00 \$0.00 • Emblem - Ne \$0.00 \$0.00 \$0.00	Technology Costs Project Totals for 91002-0000007 - Maintenance/Operations - New Phone System  New Phone System Technology Costs Project Totals for 91002-0100000 - Cedarcreek - New Phone System  ew Phone System Technology Costs Project Totals for 91002-0150000 - Emblem - New Phone System  New Phone System Technology Costs Project Totals for 91002-0150000 - Emblem - New Phone System  Technology Costs Project Totals for 91002-0200000 - Highlands - New Phone System  New Phone System

VENDOR	ENCUMBRANCE	XPENDITURE	BALANCE	DESCRIPTION
		91002-0300000	0 - Rio Vista - N	ew Phone System
Sigmanet, Inc	\$24,294.82	(\$24,294.82)	\$0.00	Technology Costs
	\$24,294.82	(\$24,294.82)	\$0.00	Project Totals for 91002-0300000 - Rio Vista - New Phone System
		91002-035000	0 - Rosedell - N	ew Phone System
Sigmanet, Inc	\$20,081,40	(\$20,081.40)		Technology Costs
	\$20,081.40	(\$20,081.40)		Project Totals for 91002-0350000 - Rosedell - New Phone System
		91002-0400000 -	Santa Clarita -	New Phone System
Sigmanet, Inc	\$19,990.98	(\$19,990.98)		Technology Costs
	\$19,990.98	(\$19,990.98)	THE STATE OF THE S	Project Totals for 91002-0400000 - Santa Clarita - New Phone System
		4000 0450000		N DI
				s - New Phone System
Sigmanet, Inc	\$21,449.52	(\$21,449.52)	The state of the s	Technology Costs
	\$21,449.52	(\$21,449.52)	\$0.00	Project Totals for 91002-0450000 - Charles Helmers - New Phone System
		91002-0500000 -	Skyblue Mesa -	- New Phone System
Sigmanet, Inc	\$17,595.75	(\$17,595.75)		Technology Costs
	\$17,595.75	(\$17,595.75)	\$0.00	Project Totals for 91002-0500000 - Skyblue Mesa - New Phone System
		91002-0550000 -	James Foster -	New Phone System
Sigmanet, Inc	\$17,612.01	(\$17,612.01)	\$0.00	general test and approved provide the first and approved the second seco
	\$17,612.01	(\$17,612.01)	\$0.00	Project Totals for 91002-0550000 - James Foster - New Phone System
		91002 0650000	Dlum Canyon	New Phone System
Sigmanet, Inc	\$18,852.30	(\$18,852.30)	\$0.00	Control extension of the Subsect Control of the Co
Signatici, inc	\$18,852.30	(\$18,852.30)	Total Management	Project Totals for 91002-0650000 - Plum Canyon - New Phone System
4	7.1,1111	(,,,,,,,,,,,,,,,,,,,,,,,,,,,,,,,,,,,,,,		,
		91002-0700000	- North Park - N	New Phone System
Sigmanet, Inc	\$21,217.55	(\$21,217.55)	\$0.00	TORSON CONTROL OF THE
	\$21,217.55	(\$21,217.55)	\$0.00	Project Totals for 91002-0700000 - North Park - New Phone System
		91002-0750000	- Bridgeport - N	New Phone System
Sigmanet, Inc	\$21,950.04	(\$21,950.04)	12 miles	Technology Costs
The state of the s	\$21,950.04	(\$21,950.04)	CONTRACTOR OF THE PROPERTY OF	Project Totals for 91002-0750000 - Bridgeport - New Phone System

#### Measure EE

			Weasure EE				
VENDOR	ENCUMBRANCE	EXPENDITURE	BALANCE	DESCRIPTION			
91002-0800000 - Tesoro - New Phone System							
Sigmanet, Inc	\$17,966.06	(\$17,966.06)	\$0.00	Technology Costs			
	\$17,966.06	(\$17,966.06)	\$0.00	Project Totals for 91002-0800000 - Tesoro - New Phone System			
			00 - West Creek - I	New Phone System			
Sigmanet, Inc	\$21,095.33	(\$21,095.33)	\$0.00				
	\$21,095.33	(\$21,095.33)	\$0.00	Project Totals for 91002-0850000 - West Creek - New Phone System			
			Foster - Lobby R	emodel/Single Point of Entry			
ARC Document Solutions, Llc	\$1,308.67	(\$1,308.67)	\$0.00	Contracted Services			
Blinds & Shutters Of All Kinds, Inc.	\$1,817.77	(\$1,817.77)	\$0.00	Blinds and Shutters			
CDW Government, Inc.	\$1,786.87	(\$1,786.87)	(\$0.00)	Technology Costs			
Division Of The State Architect	\$4,100.00	(\$4,100.00)	\$0.00	Plan Check Fees			
Gonzalez Goodale Architects	\$18,358.00	(\$16,964.61)	\$1,393.39	Architect Fees			
Home Depot Credit Services	\$146.73	(\$146.73)	\$0.00	Materials and Supplies			
Office Depot	\$2,170.08	(\$2,170.08)	\$0.00	Materials and Supplies			
Plumbing Authority	\$2,871.00	(\$2,871.00)	\$0.00	Plumbing Costs			
Pyrotection Specialists, Inc.	\$1,250.00	(\$1,250.00)	\$0.00	Fire Protection			
Redrock Security & Cabling, Inc.	\$1,916.72	(\$1,916.72)	\$0.00	Security Door Locks			
Signal Multimedia	\$1,137.40	(\$1,137.40)	\$0.00	Advertising			
Spec Compliance Service	\$12,000.00	(\$3,575.00)	\$8,425.00	DSA Inspector			
T. Figg Casework Installations	\$26,770.00	(\$26,770.00)	\$0.00	Construction Costs			
The Nazerian Group	\$555,123.00	(\$387,369.63)	\$167,753.37	Construction Costs			
	\$630,756.24	(\$453,184.48)	\$177,571.76	Project Totals for 91003-0550000 - James Foster - Lobby Remodel/Single Point of Entry			
	9100	03-0700000 - Nortl	h Park - Lobby Re	model/Single Point of Entry			
Karnak Developments, Inc	\$42,817.82	(\$42,817.82)	\$0.00	Construction Costs			
Rachlin Partners, Inc.	\$2,745.00	(\$2,745.00)	\$0.00	Architect Fees			
	\$45,562.82	(\$45,562.82)	\$0.00	Project Totals for 91003-0700000 - North Park - Lobby Remodel/Single Point of Entry			
	9100	3-0750000 - Bridg	eport - Lobb <mark>y R</mark> er	nodel - Single Point of Entry			
Karnak Developments, Inc	\$46,256.04	(\$46,256.04)	\$0.00	Construction Costs			
Rachlin Partners, Inc.	\$2,745.00	(\$2,745.00)	\$0.00	Architect Fees			
	\$49,001.04	(\$49,001.04)	\$0.00	Project Totals for 91003-0750000 - Bridgeport - Lobby Remodel - Single Point of Entry			

91004-0650000 - Plum Canyon - Parking Lot Control Gates

\$0.00 Fencing Costs

(\$8,450.00)

Carter Fence Company Inc.

\$8,450.00

			Measure EE					
VENDOR	ENCUMBRANCE	EXPENDITURE	BALANCE	DESCRIPTION				
)	\$8,450.00	(\$8,450.00)	\$0.00	Project Totals for 91004-0650000 - Plum Canyon - Parking Lot Control Gates				
		91005-025	0000 - Mountainvi	ew - Site Fencing				
Magnum Fence And Security, Inc.	\$29,481.00	(\$29,481.00)		Fencing Costs				
magnam rence And occurry, me.	\$29,481.00	(\$29,481.00)	A Vi	Project Totals for 91005-0250000 - Mountainview - Site Fencing				
91007-0200000 - Highlands - Single Point of Entry Fence								
Magnum Fence And Security, Inc.	\$10,797.00	(\$10,797.00)		Fencing Costs				
	\$10,797.00	(\$10,797.00)	\$0.00	Project Totals for 91007-0200000 - Highlands - Single Point of Entry Fence				
Magnum Fence And Security, Inc.	\$53,000.00	91007-0400000 - \$		gle Point of Entry Fence				
Newhall-Valencia Lock & Key	\$989.00	(\$53,000.00)	\$0.00	processor and the survey of th				
NewHall-ValeHCIa Lock & Key	\$53,989.00	(\$53,989.00)		Project Totals for 91007-0400000 - Santa Clarita - Single Point of Entry Fence				
Plinds 9 Chuttars Of All Kinds Inc.	\$3,356.63	additional total belongs and a state of	) - Tesoro - Single \$0.00	Point of Entry Fence Blinds and Shutters				
Blinds & Shutters Of All Kinds, Inc. Floor Connection, Inc.	\$3,356.63	(\$3,356.63) (\$21,883.41)	\$0.00	I I Control of the Co				
Karnak Developments, Inc	\$43,312.50	(\$21,883.41)	\$1,662.20					
Mariscal Painting	\$1,450.00	\$0.00	\$1,450.00					
Rachlin Partners, Inc.	\$0.00	\$0.00	\$0.00					
The Nazerian Group	\$18,975.00	(\$18,975.00)	\$0.00	Superior and Paris Superior Su				
Vertical V. Inc.	\$0.00	\$0.00	\$0.00					
,	\$88,977.54	(\$85,865.34)	\$3,112,20	Project Totals for 91007-0800000 - Tesoro - Single Point of Entry Fence				
	**************************************	**************************************		stem/PA - Skyblue Mesa				
Pacificom	\$1,989.38	(\$1,989.38)	\$0.00	Technology Costs				
	\$1,989.38	(\$1,989.38)	\$0.00	Project Totals for 91009-0500000 - Communication System/PA - Skyblue Mesa				
	35	91009-0550000 - 0	Communication Sy	/stem/PA - James Foster				
Convergeone	\$24,222.66	(\$24,222.66)	\$0.00					
Redrock Security & Cabling, Inc.	\$2,084.58	\$0.00	\$2,084.58	Security Door Locks				

#### 92001-0000000 - District Office - Switch Replace/Connectivity (IT)

(\$24,222.66)

\$26,307.24

Allconnected Inc	\$375,700.17	(\$375,700.17)	\$0.00	Technology Costs
Bowie, Arneson, Wiles & Giannone	\$922.50	(\$922.50)	\$0.00	Legal/Auditors

\$2,084.58 Project Totals for 91009-0550000 - Communication System/PA - James Foster

	ENCUMBRANCE	EXPENDITURE	BALANCE	DESCRIPTION
	\$376,622.67	(\$376,622.67)	\$0.00 Project Totals t	or 92001-0000000 - District Office - Switch Replace/Connectivity (IT)
	9	2001-0000007 - M	& O - Switch Replace/Conr	ectivity (IT)
Allconnected Inc	\$25,407.13	(\$25,407.13)	\$0.00 Technology Co	osts
	\$25,407.13	(\$25,407.13)	\$0.00 Project Totals to	or 92001-0000007 - M & O - Switch Replace/Connectivity (IT)
	9200	01-0100000 - Ceda	rcreek - Switch Replace/Co	onnectivity (IT)
Allconnected Inc	\$109,726.43	(\$109,726.43)	\$0.00 Technology Co	osts
	\$109,726.43	(\$109,726.43)	\$0.00 Project Totals f	or 92001-0100000 - Cedarcreek - Switch Replace/Connectivity (IT)
	92	001-0150000 - Em	olem - Switch Replace/Con	nectivity (IT)
Allconnected Inc	\$180,339.20	(\$180,339.20)	\$0.00 Technology Co	osts
	\$180,339.20	(\$180,339.20)	\$0.00 Project Totals f	or 92001-0150000 - Emblem - Switch Replace/Connectivity (IT)
Allconnected Inc	\$137,451.23	(\$137,451.23)	lands - Switch Replace/Co	osts
	\$137,451.23	(\$137,451.23)	\$0.00 Project Totals t	or 92001-0200000 - Highlands - Switch Replace/Connectivity (IT)
	9200	I-0250000 - Mount	ainview - Switch Replace/0	connectivity (IT)
Allconnected Inc	\$141,658.24	(\$141,658.24)	\$0.00 Technology Co	osts
Allconnected inc	\$141,056.24			
All Collifected IIIC	\$141,658.24	(\$141,658.24)	\$0.00 Project Totals t	or 92001-0250000 - Mountainview - Switch Replace/Connectivity (IT
All Collifected IIIC	\$141,658.24	(\$141,658.24)	\$0.00 Project Totals f	or 92001-0250000 - Mountainview - Switch Replace/Connectivity (IT
Allconnected Inc	\$141,658.24 920 \$126,299.79	(\$141,658.24) 001-0300000 - Rio (\$126,299.79)	Vista - Switch Replace/Cor	or 92001-0250000 - Mountainview - Switch Replace/Connectivity (IT nnectivity (IT) ests
	\$141,658.24	(\$141,658.24) 001-0300000 - Rio	Vista - Switch Replace/Cor	or 92001-0250000 - Mountainview - Switch Replace/Connectivity (IT nnectivity (IT)
	\$141,658.24 920 \$126,299.79 \$126,299.79	(\$141,658.24) 001-0300000 - Rio (\$126,299.79) (\$126,299.79)	Vista - Switch Replace/Cor \$0.00   Technology Co \$0.00   Project Totals for	or 92001-0250000 - Mountainview - Switch Replace/Connectivity (IT)  nnectivity (IT)  osts or 92001-0300000 - Rio Vista - Switch Replace/Connectivity (IT)
Allconnected Inc	\$141,658.24 920 \$126,299.79 \$126,299.79 920 \$135,424.86	(\$141,658.24)  001-0300000 - Rio (\$126,299.79) (\$126,299.79)  001-0350000 - Ros (\$135,424.86)	Vista - Switch Replace/Cor \$0.00   Technology Co \$0.00   Project Totals to edell - Switch Replace/Cor \$0.00   Technology Co	or 92001-0250000 - Mountainview - Switch Replace/Connectivity (IT)  inectivity (IT)  ists or 92001-0300000 - Rio Vista - Switch Replace/Connectivity (IT)  inectivity (IT)
	\$141,658.24 920 \$126,299.79 \$126,299.79	(\$141,658.24) 001-0300000 - Rio (\$126,299.79) (\$126,299.79)	Vista - Switch Replace/Cor \$0.00   Technology Co \$0.00   Project Totals to edell - Switch Replace/Cor \$0.00   Technology Co	or 92001-0250000 - Mountainview - Switch Replace/Connectivity (IT)  nnectivity (IT)  osts or 92001-0300000 - Rio Vista - Switch Replace/Connectivity (IT)
Allconnected Inc	\$141,658.24 920 \$126,299.79 \$126,299.79 920 \$135,424.86 \$135,424.86	(\$141,658.24)  001-0300000 - Rio (\$126,299.79) (\$126,299.79)  001-0350000 - Ros (\$135,424.86) (\$135,424.86)	Vista - Switch Replace/Cor \$0.00   Technology Co \$0.00   Project Totals to edell - Switch Replace/Cor \$0.00   Technology Co	or 92001-0250000 - Mountainview - Switch Replace/Connectivity (IT)  intentivity (IT)
Allconnected Inc	\$141,658.24 920 \$126,299.79 \$126,299.79 920 \$135,424.86 \$135,424.86	(\$141,658.24)  001-0300000 - Rio (\$126,299.79) (\$126,299.79)  001-0350000 - Ros (\$135,424.86) (\$135,424.86)	Vista - Switch Replace/Cor \$0.00   Technology Co \$0.00   Project Totals to edell - Switch Replace/Cor \$0.00   Technology Co \$0.00   Project Totals to	or 92001-0250000 - Mountainview - Switch Replace/Connectivity (IT)  osts or 92001-0300000 - Rio Vista - Switch Replace/Connectivity (IT)  unectivity (IT) osts or 92001-0350000 - Rosedell - Switch Replace/Connectivity (IT)
Allconnected Inc	\$141,658.24 920 \$126,299.79 \$126,299.79 920 \$135,424.86 \$135,424.86	(\$141,658.24)  001-0300000 - Rio (\$126,299.79) (\$126,299.79)  001-0350000 - Ros (\$135,424.86) (\$135,424.86)  1-0400000 - Santa	Vista - Switch Replace/Cor \$0.00   Technology Co \$0.00   Project Totals to edell - Switch Replace/Cor \$0.00   Technology Co \$0.00   Project Totals to Clarita - Switch Replace/C \$0.00   Technology Co	or 92001-0250000 - Mountainview - Switch Replace/Connectivity (IT)  osts or 92001-0300000 - Rio Vista - Switch Replace/Connectivity (IT)  unectivity (IT) osts or 92001-0350000 - Rosedell - Switch Replace/Connectivity (IT)
Allconnected Inc	\$141,658.24 920 \$126,299.79 \$126,299.79 920 \$135,424.86 \$135,424.86 \$135,424.86 \$135,424.86	(\$141,658.24)  001-0300000 - Rio (\$126,299.79) (\$126,299.79)  001-0350000 - Ros (\$135,424.86) (\$135,424.86) (\$135,424.86)  1-0400000 - Santa (\$108,816.84) (\$108,816.84)	Vista - Switch Replace/Cor \$0.00   Technology Co \$0.00   Project Totals to edell - Switch Replace/Cor \$0.00   Technology Co \$0.00   Project Totals to Clarita - Switch Replace/C \$0.00   Technology Co	or 92001-0250000 - Mountainview - Switch Replace/Connectivity (IT)  osts or 92001-0300000 - Rio Vista - Switch Replace/Connectivity (IT)  onectivity (IT)  osts or 92001-0350000 - Rosedell - Switch Replace/Connectivity (IT)  connectivity (IT)  osts or 92001-0400000 - Santa Clarita - Switch Replace/Connectivity (IT)

			Measure EE
VENDOR	ENCUMBRANCE	EXPENDITURE	BALANCE DESCRIPTION
	\$148,614.58	(\$148,614.58)	\$0.00 Project Totals for 92001-0450000 - Charles Helmers - Switch Replace/Connectivity (IT)
	920	01-0500000 - Skyb	olue Mesa - Switch Replace/Connectivity (IT)
Allconnected Inc	\$123,769.57	(\$123,769.57)	\$0.00 Technology Costs
	\$123,769.57	(\$123,769.57)	\$0.00 Project Totals for 92001-0500000 - Skyblue Mesa - Switch Replace/Connectivity (IT)
	920	01-0550000 - Jame	es Foster - Switch Replace/Connectivity (IT)
Allconnected Inc	\$127,834.20	(\$127,834.20)	\$0.00 Technology Costs
	\$127,834.20	(\$127,834.20)	\$0.00 Project Totals for 92001-0550000 - James Foster - Switch Replace/Connectivity (IT)
	920	01-0650000 - Plum	n Canyon - Switch Replace/Connectivity (IT)
Allconnected Inc	\$128,118.97	(\$128,118.97)	\$0.00 Technology Costs
	\$128,118.97	(\$128,118.97)	\$0.00 Project Totals for 92001-0650000 - Plum Canyon - Switch Replace/Connectivity (IT)
Allconnected Inc	\$126,705.51 92 \$138,722.30	(\$126,705.51) 2001-0750000 - Brid (\$138,722.30)	\$0.00 Project Totals for 92001-0700000 - North Park - Switch Replace/Connectivity (IT)  dgeport - Switch Replace/Connectivity (IT)  \$0.00 Technology Costs
	\$138,722.30	(\$138,722.30)	\$0.00 Project Totals for 92001-0750000 - Bridgeport - Switch Replace/Connectivity (IT)
		92001-0800000 - Te	esoro - Switch Replace/Connectivity (IT)
Allconnected Inc	\$122,148.93	(\$122,148.93)	\$0.00 Technology Costs
	\$122,148.93	(\$122,148.93)	\$0.00 Project Totals for 92001-0800000 - Tesoro - Switch Replace/Connectivity (IT)
	92	001-0850000 - Wes	st Creek - Switch Replace/Connectivity (IT)
Allconnected Inc	\$200,977.61	(\$200,977.61)	\$0.00 Technology Costs
	\$200,977.61	(\$200,977.61)	\$0.00 Project Totals for 92001-0850000 - West Creek - Switch Replace/Connectivity (IT)
		92002-020	0000 - Highlands - Site Drainage
Carter Fence Company Inc.	\$2,950.00	(\$2,950.00)	\$0.00 Fencing Costs
PSOMAS	\$20,225.00	(\$20,225.00)	\$0.00 Contracted Services
R.C. Becker & Son	\$108,896.25	(\$108,896.25)	\$0.00 Land Improvements
Signal Multimedia	\$947.48	(\$947.48)	\$0.00 Advertising
	\$133,018.73	(\$133,018.73)	\$0.00 Project Totals for 92002-0200000 - Highlands - Site Drainage

VENDOR	ENCUMBRANCE	EXPENDITURE	BALANCE	DESCRIPTION
		92002-0450000	- Charles Helm	ers - Site Drainage
R.C. Becker & Son	\$57,805.54	(\$57,805.54)	(\$0.00)	Land Improvements
	\$57,805.54	(\$57,805.54)	(\$0.00)	Project Totals for 92002-0450000 - Charles Helmers - Site Drainage
			CONTRACTOR	ey Underground Utilities
PSOMAS	\$38,500.00	(\$38,500.00)		Contracted Services
	\$38,500.00	(\$38,500.00)	\$0.00	Project Totals for 92004-0100000 - Cedarcreek - Survey Underground Utilities
		92006-0750	000 - Bridgepo	rt - HVAC EMS
American Building Automation, Inc.	\$71,653.00	(\$71,653.00)	\$0.00	904   Elian Compress   04.8000001
	\$71,653.00	(\$71,653.00)	\$0.00	Project Totals for 92006-0750000 - Bridgeport - HVAC EMS
Davis Amazan Wilas 9 Ciannana				nteractive Flat Panels
Bowie, Arneson, Wiles & Giannone	\$8,733.60 \$362.96	(\$8,733.60) (\$362.96)	\$0.00 \$0.00	
CDW Government, Inc. Collaboration Solutions, Inc	\$1,526.00	(\$1,526.00)	\$0.00	Technology Costs Technology Costs
ELB US Inc.	\$1,526.00	(\$1,526.00)	\$0.00	Technology Costs  Technology Costs
Signal Multimedia	\$1,422.00	(\$1,422.00)	\$0.00	Advertising
Signal Multimedia	\$1,422.00	(\$1,422.00)	\$0.00	Project Totals for 92021-0000000 - District Office - Interactive Flat Panels
	\$21,242.00	(\$21,242.50)	\$0.00	Filoject Totals for 92021-0000000 - District Office - Interactive Flat Failers
		92021-0100000 -	Cedarcreek - In	teractive Flat Panels
CDW Government, Inc.	\$604.95	(\$604.95)	\$0.00	Technology Costs
Collaboration Solutions, Inc	\$6,104.00	(\$6,104.00)	\$0.00	Technology Costs
ELB US Inc.	\$152,636.15	(\$152,636.15)	\$0.00	Technology Costs
	\$159,345.10	(\$159,345.10)	\$0.00	Project Totals for 92021-0100000 - Cedarcreek - Interactive Flat Panels
			- Emblem - Inte	eractive Flat Panels
CDW Government, Inc.	\$1,374.40	(\$1,374.40)	\$0.00	Technology Costs
Collaboration Solutions, Inc	\$10,376.80	(\$10,376.80)	\$0.00	Technology Costs
ELB US Inc.	\$265,829.00	(\$265,829.00)	\$0.00	Technology Costs
	\$277,580.20	(\$277,580.20)	\$0.00	Project Totals for 92021-0150000 - Emblem - Interactive Flat Panels
		92021-0200000 -	Highlands - Int	eractive Flat Panels
		32021-0200000 -		According to the control of the cont
CDW Government, Inc.	\$574.70	(\$574.70)	\$0.00	Technology Costs
CDW Government, Inc. Collaboration Solutions, Inc	\$574.70 \$5,798.80	Self-Self-Self-Self-Self-Self-Self-Self-	\$0.00 \$0.00	
		(\$574.70)		

#### Measure EE

CDW Government, Inc. Collaboration Solutions, Inc ELB US Inc.	\$937.67 \$9,461.20		BALANCE - Mountainview - I	DESCRIPTION
Collaboration Solutions, Inc	TATE OF THE PARTY		- Mountainview - I	Company of the second of the s
Collaboration Solutions, Inc	TATE OF THE PARTY	(6027.67)		Interactive Flat Panels
	\$9,461.20	(\$937.67)	\$0.00	Technology Costs
FLB US Inc		(\$9,461.20)	\$0.00	Technology Costs
	\$249,421.75	(\$242,578.00)	\$6,843.75	Technology Costs
	\$259,820.62	(\$252,976.87)	\$6,843.75	Project Totals for 92021-0250000 - Mountainview - Interactive Flat Panels
		92021-030000	00 - Rio Vista - Inte	eractive Flat Panels
CDW Government, Inc.	\$756.19	(\$756.19)	\$0.00	Technology Costs
Collaboration Solutions, Inc	\$7,630.00	(\$7,630.00)	\$0.00	Technology Costs
ELB US Inc.	\$181,881.00	(\$181,881.00)	\$0.00	Technology Costs
	\$190,267.19	(\$190,267.19)	\$0.00	Project Totals for 92021-0300000 - Rio Vista - Interactive Flat Panels
CDW Government, Inc.	\$967.92	(\$967.92)	\$0.00	
		92021-035000	00 - Rosedell - Inte	eractive Flat Panels
Collaboration Solutions, Inc	\$9,766.40	(\$9,766.40)	\$0.00	Technology Costs
ELB US Inc.	\$239,485.53	(\$239,485.53)	\$0.00	Technology Costs
	\$250,219.85	(\$250,219.85)	\$0.00	Project Totals for 92021-0350000 - Rosedell - Interactive Flat Panels
				nteractive Flat Panels
CDW Government, Inc.	\$695.69	(\$695.69)	\$0.00	The state of the s
Collaboration Solutions, Inc	\$7,019.60	(\$7,019.60)	\$0.00	Water and the second se
ELB US Inc.	\$185,531.75	(\$185,531.75)	\$0.00	
	\$193,247.04	(\$193,247.04)	\$0.00	Project Totals for 92021-0400000 - Santa Clarita - Interactive Flat Panels
		92021-0450000 -	Charles Helmers -	- Interactive Flat Panels
CDW Government, Inc.	\$907.43	(\$907.43)	\$0.00	Technology Costs
Collaboration Solutions, Inc	\$9,156.00	(\$9,156.00)	\$0.00	Technology Costs
ELB US Inc.	\$229,678.00	(\$229,678.00)	\$0.00	Technology Costs
	\$239,741.43	(\$239,741.43)	\$0.00	Project Totals for 92021-0450000 - Charles Helmers - Interactive Flat Panels
		92021-0500000	- Skyblue Mesa - I	Interactive Flat Panels
CDW Government, Inc.	\$756.19	(\$756.19)	\$0.00	Telephone Control Cont
Collaboration Solutions, Inc	\$7,630.00	(\$7,630.00)	\$0.00	The state of the s
ELB US Inc.	\$163,985.00	(\$163,985.00)	\$0.00	

#### 92021-0550000 - James Foster - Interactive Flat Panels

\$172,371.19

(\$172,371.19)

\$0.00 Project Totals for 92021-0500000 - Skyblue Mesa - Interactive Flat Panels

			Wedsure EE	
VENDOR	ENCUMBRANCE	EXPENDITURE	BALANCE	DESCRIPTION
CDW Government, Inc.	\$725.94	(\$725.94)	\$0.00	Technology Costs
Collaboration Solutions, Inc	\$7,324.80	(\$7,324.80)	\$0.00	Technology Costs
ELB US Inc.	\$186,782.00	(\$186,782.00)	\$0.00	Technology Costs
	\$194,832.74	(\$194,832.74)	\$0.00	Project Totals for 92021-0550000 - James Foster - Interactive Flat Panels
		92021-0650000	- Plum Canyon - I	nteractive Flat Panels
CDW Government, Inc.	\$786.44	(\$786.44)	\$0.00	Technology Costs
Collaboration Solutions, Inc	\$7,935.20	(\$7,935.20)	\$0.00	Technology Costs
ELB US Inc.	\$189,480.00	(\$189,480.00)	\$0.00	Technology Costs
	\$198,201.64	(\$198,201.64)	\$0.00	Project Totals for 92021-0650000 - Plum Canyon - Interactive Flat Panels
		92021-0700000	) - North Park - In	teractive Flat Panels
CDW Government, Inc.	\$937.67	(\$937.67)	\$0.00	Technology Costs
Collaboration Solutions, Inc	\$9,461.20	(\$9,461.20)	\$0.00	Technology Costs
ELB US Inc.	\$222,079.00	(\$222,079.00)	\$0.00	Technology Costs
	\$232,477.87	(\$232,477.87)	\$0.00	Project Totals for 92021-0700000 - North Park - Interactive Flat Panels
		92021-0750000	) - Bridgeport - In	teractive Flat Panels
CDW Government, Inc.	\$1,058.66	(\$1,058.66)	\$0.00	Technology Costs
Collaboration Solutions, Inc	\$10,682.00	(\$10,682.00)	\$0.00	Technology Costs
ELB US Inc.	\$259,915.76	(\$259,915.76)	\$0.00	Technology Costs
	\$271,656.42	(\$271,656.42)	\$0.00	Project Totals for 92021-0750000 - Bridgeport - Interactive Flat Panels
		92021-08000	00 - Tesoro - Inte	ractive Flat Panels
CDW Government, Inc.	\$725.94	(\$725.94)		Technology Costs
Collaboration Solutions, Inc	\$7,324.80	(\$7,324.80)	\$0.00	
ELB US Inc.	\$182,081.00	(\$182,081.00)	\$0.00	Technology Costs
	\$190,131.74	(\$190,131.74)	\$0.00	Project Totals for 92021-0800000 - Tesoro - Interactive Flat Panels
		92021-0850000	- West Creek - In	teractive Flat Panels
CDW Government, Inc.	\$1,028.42	(\$1,028.42)	\$0.00	Technology Costs
Collaboration Solutions, Inc	\$10,376.80	(\$10,376.80)	\$0.00	Technology Costs
ELB US Inc.	\$284,220.00	(\$284,220.00)	\$0.00	Technology Costs
	\$295,625.22	(\$295,625.22)	\$0.00	Project Totals for 92021-0850000 - West Creek - Interactive Flat Panels
	9202	22-0000000 - Distri	ct Office New Ser	vers & Power Upgrade for IT
Sigmanet, Inc	\$216,159.39	(\$216,159.39)	WANT DOUGHNO WELLOCKER BOOK AND PROSESSE	Technology Costs
			2,000	-

#### Measure EE

Pacific Mechanical Service, Inc.   \$10,850.00   \$10,850.00   \$0.00   HVAC	VENDOR	ENCUMBRANCE	EXPENDITURE	BALANCE	DESCRIPTION
S10,850.00   S10,850.00   S10,850.00   S10,850.00   S0.00   PVAC		\$216,159.39	(\$216,159.39)	\$0.00	Project Totals for 92022-0000000 - District Office New Servers & Power Upgrade for IT
Pacific Mechanical Service, Inc.   \$10,850.00   \$10,850.00   \$0.00   Froject Totals for 93001-0000000 - HVAC Zone Upgrade for District Off		2222	4 0000000 111/40		( D: . : . O()
\$10,850.00   \$10,850.00   \$0.00   Project Totals for 93001-0000000 - HVAC Zone Upgrade for District Off				• •	T
	ific Mechanical Service, Inc.			1. NEW 2018	December 1975
HMC Architects, Inc   \$21,060.00   (\$303.75)   \$20,756.25   Architect Fees   Placeworks, Inc.   \$5,077.00   \$0.00   \$5,077.00   CEDA Consultant   PSOMAS   \$38,500.00   (\$38,500.00)   \$0.00   Contracted Services		\$10,850.00	(\$10,850.00)	\$0.00	Project Totals for 93001-0000000 - HVAC Zone Upgrade for District Office 2nd Floor
Placeworks, Inc.   \$5,077.00   \$0.00   \$5,077.00   \$0.00   \$5,077.00   \$0.00			93006-02000	00 - Highlands -	New Science Lab
SOMAS   \$38,500.00   \$38,500.00   \$0	C Architects, Inc	\$21,060.00	(\$303.75)	\$20,756.25	Architect Fees
\$64,637.00   \$38,803.75   \$25,833.25   Project Totals for 93006-0200000 - Highlands - New Science Lab	ceworks, Inc.	\$5,077.00	\$0.00	\$5,077.00	CEQA Consultant
93006-0250000 - Mountainview - New Science Lab	OMAS	\$38,500.00	(\$38,500.00)	\$0.00	Contracted Services
Section   Sect		\$64,637.00	(\$38,803.75)	\$25,833.25	Project Totals for 93006-0200000 - Highlands - New Science Lab
Second   S			93006-0250000	) - Mountainview	- New Science Lab
Placeworks, Inc.   \$5,077.00   \$0.00   \$5,077.00   CEQA Consultant	nzalez Goodale Architects	\$21,060,00			
Section   Sect		Water Control of the	ASSESSMENT OF THE PARTY OF THE	(2007)	
\$68,137.00   \$42,202.50  \$25,934.50   Project Totals for 93006-0250000 - Mountainview - New Science Lab					
93006-0300000 - Rio Vista - New Science Lab					
93006-0350000 - Rosedell - New Science Lab	OMAS	\$42,000.00	######################################	DESCRIPTION OF THE PERSON OF	NAME OF THE PARTY
ARC Document Solutions, Llc \$91.37 (\$91.37) \$0.00 Contracted Services  HMC Architects, Inc \$21,060.00 (\$303.75) \$20,756.25 Architect Fees  PSOMAS \$38,500.00 (\$38,500.00) \$0.00 Contracted Services  \$59,651.37 (\$38,895.12) \$20,756.25 Project Totals for 93006-0350000 - Rosedell - New Science Lab  93006-0400000 - Santa Clarita - New Science Lab  Gonzalez Goodale Architects \$21,060.00 (\$202.50) \$20,857.50 Architect Fees		\$42,000.00	(\$42,000.00)	\$0.00	Project Totals for 93006-0300000 - Rio Vista - New Science Lab
HMC Architects, Inc \$21,060.00 (\$303.75) \$20,756.25 Architect Fees  PSOMAS \$38,500.00 (\$38,500.00) \$0.00 Contracted Services  \$59,651.37 (\$38,895.12) \$20,756.25 Project Totals for 93006-0350000 - Rosedell - New Science Lab  93006-0400000 - Santa Clarita - New Science Lab  Gonzalez Goodale Architects \$21,060.00 (\$202.50) \$20,857.50 Architect Fees			93006-03500	000 - Rosedell - I	New Science Lab
PSOMAS \$38,500.00 (\$38,500.00) \$0.00 Contracted Services \$59,651.37 (\$38,895.12) \$20,756.25 Project Totals for 93006-0350000 - Rosedell - New Science Lab  93006-0400000 - Santa Clarita - New Science Lab  Gonzalez Goodale Architects \$21,060.00 (\$202.50) \$20,857.50 Architect Fees	C Document Solutions, Llc	\$91.37	(\$91.37)	\$0.00	Contracted Services
\$59,651.37 (\$38,895.12) \$20,756.25 Project Totals for 93006-0350000 - Rosedell - New Science Lab  93006-0400000 - Santa Clarita - New Science Lab  Gonzalez Goodale Architects \$21,060.00 (\$202.50) \$20,857.50 Architect Fees	C Architects, Inc	\$21,060.00	(\$303.75)	\$20,756.25	Architect Fees
93006-0400000 - Santa Clarita - New Science Lab  Gonzalez Goodale Architects \$21,060.00 (\$202.50) \$20,857.50 Architect Fees	DMAS	\$38,500.00	(\$38,500.00)	\$0.00	Contracted Services
Gonzalez Goodale Architects \$21,060.00 (\$202.50) \$20,857.50 Architect Fees		\$59,651.37	(\$38,895.12)	\$20,756.25	Project Totals for 93006-0350000 - Rosedell - New Science Lab
Gonzalez Goodale Architects         \$21,060.00         (\$202.50)         \$20,857.50         Architect Fees			93006.040000	N. Santa Clarita	Now Science Lab
	nzalez Goodale Architecte	\$21,060,00		OLI COLA BUTCH COLOR COLOR COLOR COLOR	STOREGON CONTROL STUDY MAY A CONTROL OF CONT
Placeworks, Inc. \$3,048.50 \$0.00 \$3,048.50 CEQA Consultant	400 0	\$21,060.00	\$0.00	\$20,857.50	
PSOMAS \$38,500.00 (\$38,500.00) \$0.00 Contracted Services		10.000			
Verde Design \$0.00 \$0.00 \$0.00 Landscape Designer		[		100000000	
\$62,608.50 (\$38,702.50) \$23,906.00 Project Totals for 93006-0400000 - Santa Clarita - New Science Lab	ac Design				

\$0.00 | Contracted Services

PSOMAS

\$39,000.00

(\$39,000.00)

a			Weasure EE					
VENDOR	ENCUMBRANCE	EXPENDITURE	BALANCE	DESCRIPTION				
	\$39,000.00	(\$39,000.00)	\$0.00	Project Totals for 93006-0450000 - Charles Helmers - New Science Lab				
		93006-050000	00 - Skyblue Mesa	- New Science Lab				
PSOMAS	\$35,500.00	(\$35,500.00)	\$0.00	g acceptable with a control of the c				
	\$35,500.00	(\$35,500.00)	\$0.00	Project Totals for 93006-0500000 - Skyblue Mesa - New Science Lab				
93006-0700000 - North Park - New Science Lab								
PSOMAS	\$42,000.00	(\$42,000.00)	\$0.00	Contracted Services				
	\$42,000.00	(\$42,000.00)	\$0.00	Project Totals for 93006-0700000 - North Park - New Science Lab				
		93006-0750	000 - Bridgeport -	New Science Lab				
PSOMAS	\$39,000.00	(\$39,000.00)	\$0.00	Contracted Services				
	\$39,000.00	(\$39,000.00)	\$0.00	Project Totals for 93006-0750000 - Bridgeport - New Science Lab				
			00000 - Tesoro - N	ew Science Lab				
PSOMAS	\$36,000.00	(\$36,000.00)	\$0.00	Contracted Services				
	\$36,000.00	(\$36,000.00)	\$0.00	Project Totals for 93006-0800000 - Tesoro - New Science Lab				
	930	009-0070000 - Mai	ntenance & Opera	ations - Roof Replacement				
Affordable Inspections	\$2,500.00	(\$975.00)	\$1,525.00	Inspection Costs				
National Roofing Consultants, Inc.	\$8,450.00	(\$1,700.00)	\$6,750.00	Roofing Consultants				
Rey-Crest Construction	\$94,100.00	\$0.00	\$94,100.00	Roofing & Waterproofing Installer				
	\$105,050.00	(\$2,675.00)	\$102,375.00	Project Totals for 93009-0070000 - Maintenance & Operations - Roof Replacement				
		93009-025000	0 - Mountainview	- Roof Replacement				
Affordable Inspections	\$9,405.00	(\$8,550.00)	\$855.00	Inspection Costs				
Signal Multimedia	\$1,132.00	(\$1,132.00)	\$0.00	Advertising				
	\$10,537.00	(\$9,682.00)	\$855.00	Project Totals for 93009-0250000 - Mountainview - Roof Replacement				
	93	013-0450000 - Cha	arles Helmers - U	pper/Lower Pods Flooring				
Floor Connection, Inc.	\$28,217.40	(\$28,217.40)	\$0.00	Flooring Costs				
Reliable Floor Covering, Inc.	\$27,282.00	(\$27,282.00)	\$0.00	Flooring Costs				
	\$55,499.40	(\$55,499.40)	\$0.00	Project Totals for 93013-0450000 - Charles Helmers - Upper/Lower Pods Flooring				
		93013-07500	00 - Bridgeport - E	Building A Flooring				
Floor Connection, Inc.	\$67,037.77	(\$67,037.77)	\$0.00	Flooring Costs				
0								

#### Measure EE

VENDOR	ENCUMBRANCE	EXPENDITURE	BALANCE	DESCRIPTION
Reliable Floor Covering, Inc.	\$47,292.00	(\$47,292.00)	\$0.00	Flooring Costs
	\$114,329.77	(\$114,329.77)	\$0.00	Project Totals for 93013-0750000 - Bridgeport - Building A Flooring
) I C	\$102,500.00	\$0.00		Door and Door Lock Installer
	93031	-0250000 - Mounta	ainview - Replace	Exterior Door Locks & Hardw
Jan Lyman Construction	\$102,500.00	\$0.00	\$102,500.00	Door and Door Lock Installer
Dan Lyman Construction	\$102,500.00	\$0.00		Project Totals for 93031-0250000 - Mountainview - Replace Exterior Door Locks & Hardw
Dan Lyman Construction		\$0.00	\$102,500.00	
Dan Lyman Construction  HMC Architects, Inc		\$0.00	\$102,500.00 Rosedell - Classr	Project Totals for 93031-0250000 - Mountainview - Replace Exterior Door Locks & Hardw

#### 93038-0100000 - Cedarcreek - New Multipurpose Building

\$408,537.14 Project Totals for 93035-0450000 - Charles Helmers - Classroom Building Addition

(\$3,966.38)

\$412,503.52

ARC Document Solutions, Llc	\$109.29	(\$109.29)	\$0.00	Contracted Services
Division Of The State Architect	\$64,690.00	(\$64,690.00)	\$0.00	Plan Check Fees
Placeworks, Inc.	\$6,097.00	\$0.00	\$6,097.00	CEQA Consultant
RMA Geoscience	\$0.00	\$0.00	\$0.00	Geotechnical Costs
RMA Group	\$14,135.00	(\$14,135.00)	\$0.00	Geotechnical Services Consultant
SGH Architects	\$239,720.00	(\$40,337.50)	\$199,382.50	Architect Fees
	\$324,751.29	(\$119,271.79)	\$205,479.50	Project Totals for 93038-0100000 - Cedarcreek - New Multipurpose Building

#### 98301-0000000 - Charles Helmers - HVAC/Roof/Fire Alarm

\$3,406,300.41	(\$3,406,300.41)	\$0.00	Construction Costs
\$13,497.75	(\$13,497.75)	\$0.00	Legal/Auditors
\$1,680.00	(\$1,680.00)	\$0.00	Plan Check Fees
\$272,236.11	(\$272,236.11)	\$0.00	Architect Fees
\$27,895.80	(\$27,895.80)	\$0.00	Plan Check Fees
\$0.00	\$0.00	\$0.00	Environmental Costs
\$82,041.33	(\$82,041.33)	(\$0.00)	DSA Inspector
\$5,168.50	(\$5,168.50)	\$0.00	Other Construction Costs
\$0.00	\$0.00	\$0.00	Materials and Supplies
\$0.00	\$0.00	\$0.00	Flooring Costs
\$0.00	\$0.00	\$0.00	Contracted Services
\$3,808,819.90	(\$3,808,819.90)	\$0.00	Project Totals for 98301-0000000 - Charles Helmers - HVAC/Roof/Fire Alarm
	\$13,497.75 \$1,680.00 \$272,236.11 \$27,895.80 \$0.00 \$82,041.33 \$5,168.50 \$0.00 \$0.00	\$13,497.75 (\$13,497.75) \$1,680.00 (\$1,680.00) \$272,236.11 (\$272,236.11) \$27,895.80 (\$27,895.80) \$0.00 \$0.00 \$82,041.33 (\$82,041.33) \$5,168.50 (\$5,168.50) \$0.00 \$0.00 \$0.00 \$0.00 \$0.00	\$13,497.75 (\$13,497.75) \$0.00 \$1,680.00 (\$1,680.00) \$0.00 \$272,236.11 (\$272,236.11) \$0.00 \$27,895.80 (\$27,895.80) \$0.00 \$0.00 \$0.00 \$0.00 \$82,041.33 (\$82,041.33) (\$0.00) \$5,168.50 (\$5,168.50) \$0.00 \$0.00 \$0.00 \$0.00 \$0.00 \$0.00 \$0.00 \$0.00 \$0.00 \$0.00

VENDOR	ENCUMBRANCE	EXPENDITURE	BALANCE	DESCRIPTION
		Salarie	s & Benefits - Mea	asure EE Staff
CALPERS	\$26,474.77	(\$26,474.77)	\$0.00	District Support Costs
Keenan & Associates	\$349.92	(\$349.92)	\$0.00	District Support Costs
Metropolitan Life Ins. Co.	\$276.81	(\$276.81)	\$0.00	District Support Costs
SIRMA III	\$10,475.87	(\$10,475.87)	\$0.00	District Support Costs
Standard Insurance Co	\$2,357.92	(\$2,357.92)	\$0.00	District Support Costs
State of California	\$112.96	(\$112.96)	\$0.00	District Support Costs
S.U.S.D.	\$890,660.46	(\$890,660.46)	\$0.00	District Support Costs
	\$930,708.71	(\$930,708.71)	\$0.00	Project Totals for Salaries & Benefits - Measure EE Staff
	107		3	To the second of the control of the
	\$17,081,308.81	(\$14,834,899.14)	\$2,246,409.67	District Grand Totals for Saugus Union School District (for selected data)