## SAUGUS UNION SCHOOL DISTRICT

**2014** General Obligation Bond Authorization

**Measure EE** 





**Committee Members:** 

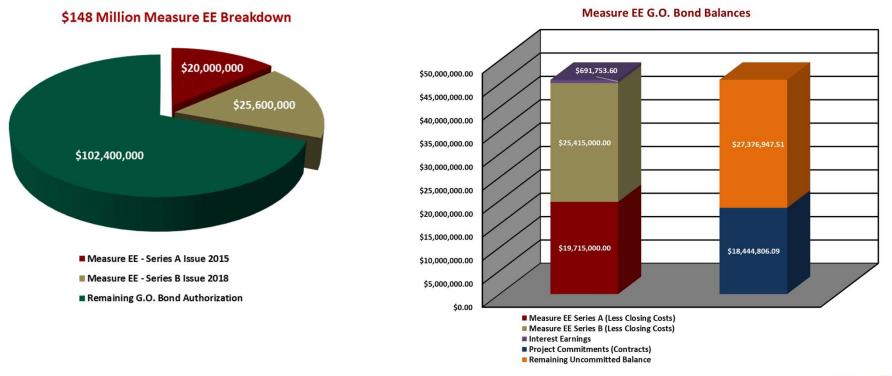
Robert Aholt, Patricia Conwell, Lisa Eichman, John Estrada, Chris Gerrick, Jason Warren Gibbs, Collin Schoenfeld, Paul Travis

Citizen's Oversight Committee Report

May 9, 2019

### Measure EE Overview

On November 4, 2014, the voters of the Saugus Union School District (the "District") authorized Measure EE under the Proposition 39 statutes. Measure EE authorized the issuance of \$148 million in General Obligation Bonds (the "Bonds"). The proceeds of the Bonds are intended to be used to improve District schools by upgrading instructional classrooms, improving school safety and security, repairing/replacing deteriorated roofs, lighting and electrical systems where needed.







## **2014 Measure EE G.O. BOND ELECTION** *Priority School Project Budget Estimates & Commitments*

	ONGOING PROJECTS							
No.	Project #	District Project Name	Budget Estimate	Commitments Encumbrance	Expenditures	Remaining Commitments Balance		
1	Future Projects	Future Projects	9,266,008.46	0.00	0.00	0.00		
2	00000	Bond Project Support (FY 18/19)	175,000.00	99,267.27	(37,743.75)	61,523.52		
3	90002	State New Const. & Mod. Eligibility	100,000.00	100,000.00	(62,818.75)	37,181.25		
4	90004	Flex Classroom Performa	39,927.81	39,927.81	(33,345.17)	6,582.64		
5	91001	Security System Upgrade - Exterior Door Locks	369,726.00	580,051.34	(469,767.24)	110,284.10		
6	91004	Parking Lot Control Gates (James Foster)	90,272.00	0.00	0.00	0.00		
7	91005	Site Fencing (Rio Vista)	531,960.00	0.00	0.00	0.00		
8	91007	Reconfig. Front of School/ Single Point of Entry (Tesoro)	656,270.00	138,736.52	(137,335.99)	1,400.53		
9	93006	New Stand Alone Flex Classroom (10 Sites)	2,790,000.00	509,850.69	(441,732.73)	68,117.96		
10	93009	Roof Replacement (Mountainview)	1,366,110.00	1,125,363.34	(12,387.34)	1,112,976.00		
11	93015	Interior/Exterior Painting (James Foster)	60,000.00	54,600.00	0.00	54,600.00		
13	93035	Classroom Building Addition (Rosedell, Helmers)	11,048,400.00	746,016.80	(8,178.04)	737,838.76		
14	93038	New Multipurpose Building (Cedarcreek)	3,682,800.00	330,751.29	(206,281.29)	124,470.00		
15	Salaries & Benefits	Measure EE Staff (FY 18/19)	400,000.00	166,715.30	(166,715.30)	0.00		
16	COMPLETE	**COMPLETED PROJECTS	14,553,525.73	14,553,525.73	(14,552,185.93)	1,339.80		
		*** GRAND TOTALS (SERIES A & SERIES B):	<u>\$45,130,000.00</u>	<u>\$18,444,806.09</u>	<u>(\$16,128,491.53)</u>	<u>\$2,316,314.56</u>		

\* All records per District data as of 04/15/2019

\*\* Completed projects detailed starting on Page 21

\*\*\* Does not include interest earned





## **2014 Measure EE G.O. BOND ELECTION** *Project updates*

### **Project Update Since Last COC Meeting on February 7, 2019**

## **2014 Measure EE G.O. BOND ELECTION** *Reconfigure Front of School/Single Point of Entry*

### **Description of Projects**

Reconfiguring the front of schools to create single points of entry is in the Comprehensive Master Plan. The current school site in progress is Tesoro. Phase I covered preliminary investigation of some of the challenges and the installation of the new entry door and concrete path. Phase II is the conversion of the existing conference room to the single point of entry and converting the work area into a new conference room. Phase III will modify the existing wrought iron fencing and entry gates to accommodate a single point of entry.

Project Start Date:December 2016Project Completion Date:June 2019

### Tesoro Point of Entry Phase III - After









## **2014 Measure EE G.O. BOND ELECTION** *Reconfigure Front of School/Single Point of Entry*

Tesoro Point of Entry Phase III – After







### **New Flex Classroom**

### **Description of Projects**

The District hired HMC Group and Gonzales Goodale Architects to engineer the flex building location and site work for the new portable flex classroom at Highlands, Mountainview and Santa Clarita, respectively. Construction is to commence late 2019 for Highlands, DSA approved.

Project Start Date:November 2017Project Completion Date:August 2019








*Roof Replacement – Mountainview* 

### **Description of Projects**

The roof on the buildings at Mountainview are constantly being repaired and are in dire need of replacement. Per the Master Plan the roofs are to be replaced. The scope of the work includes removal and replacement of all existing roofing material, flashing and roof hatches. This project is being done in phases. Phase I was completed during Spring Break. Remaining work will be done during Summer 2019.

Project Start Date:March 2019Project Completion Date:October 2019

### Mountainview Roof Replacement – During Construction












## **2014 Measure EE G.O. BOND ELECTION** *Roof Replacement – Mountainview*

### Mountainview Roof Replacement – During Construction







Interior/Exterior Painting – James Foster

### **Description of Projects**

The paint on the exterior and interior of Foster is in desperate need of painting. Per the Master Plan the exterior and interior are to be painted. The painting will be done in phases. Phase I was done over Spring Break. The scope included painting exterior and interior of the exterior doors, door frames and window frames.

Project Start Date: January 2019 Project Completion Date: April 2019

### Interior/Exterior Painting – James Foster - BEFORE









## **2014 Measure EE G.O. BOND ELECTION** *Interior/Exterior Painting – James Foster*

Interior/Exterior Painting – James Foster – DURING







## **2014 Measure EE G.O. BOND ELECTION** *Interior/Exterior Painting – James Foster*

Interior/Exterior Painting – James Foster – AFTER







### New Multipurpose Building - Cedarcreek

### **Description of Projects**

SGH Architects will design and engineer the site and building for the new Multi-Purpose Room (MPR) building at Cedarcreek Elementary School. The Project includes preparing the documents for the construction of the MPR building, including but not limited to: New Multi-Purpose Room, kitchen serving line, food storage room, site work, restrooms, ADA parking and path of travel, schematic design thru DSA closeout. Currently awaiting DSA approval, submitted December 2018.

Project Start Date:Design work to start April 2018Project Completion Date:2022 Fiscal Year

New MPR Rendering







## New Multipurpose Building - Cedarcreek

New MPR Rendering











### **Classroom Building Addition - Helmers**

### **Description of Projects**

The District hired SGH Architects to design and engineer the site for a new 2-story classroom building, including a flex classroom. The scope of the building will include classrooms, flex classroom, break out spaces, restrooms, storage and an outdoor learning area.

Construction to commence in 2023-2024.



SITE PLAN NEW 2-STORY CLASSROOM & FLEX BUILDING @ CHARLES HELMERS **ELEMENTARY SCHOOL** SCHEMATIC DESIGN PHASE SAUGUS UNION SCHOOL DISTRICT





JULY 6, 2018

sgh ARCHITECTS

### **Classroom Building Addition - Rosedell**

### **Description of Projects**

The District hired HMC Architects to design and engineer the site for a new 2-story classroom building, including a flex classroom. The scope of the building will include classrooms, break out spaces, restrooms, storage and an outdoor learning area.

Construction to commence in 2022-2023.

Pictures will be provided as substantial progress is made





## 2014 Measure EE G.O. BOND ELECTION Ongoing Projects

**Ongoing Measure EE Projects** 





Measure EE Projects by School Campus

	Security System Upgrade/Exterior Door Locks							
No.	District Project Number	District School Campus Name	Budget Estimate	Project Commitments	Remaining Budget			
1	91001-0250000	Mountainview - Security System Upgrade - Exterior Door Locks	165,630.00	580,046.18	-414,416.18			
2	91001-0400000	Santa Clarita - Security System Upgrade - Exterior Door Locks	64,170.00	5.16	64,164.84			
3	91001-0450000	Charles Helmers - Security System Upgrade - Exterior Door Locks	49,910.00	0.00	49,910.00			
4	91001-0650000	Plum Canyon - Security System Upgrade - Exterior Door Locks	90,016.00	0.00	90,016.00			
		TOTAL:	<u>369,726.00</u>	<u>580,051.34</u>	<u>-210,325.34</u>			

\* All records per District data as of 04/15/2019





Measure EE Projects by School Campus

		PARKING LOT CONTROL G	ATE PROJECTS		
No.	Project Number	District School Campus Name	Budget Estimate	Project Commitments	Remaining Budget
1	91004-0550000	James Foster - Parking Lot Control Gates	\$90,272.00	\$0.00	\$90,272.00
		TOTAL:	<u>\$90,272.00</u>	<u>\$0.00</u>	<u>\$90,272.00</u>
		SITE FENCING PRO	JECTS		
No.	Project Number	District School Campus Name	Budget Estimate	Project Commitments	Remaining Budget
1	91005-0300000	Rio Vista - Site Fencing	531,960.00	0.00	531,960.00
		TOTAL:	<u>\$531,960.00</u>	<u>\$0.00</u>	<u>\$531,960.00</u>
		RECONFIGURE FRONT OF SCHOOL/SINGLI	POINT OF ENTRY PROJE	CTS	
No.	Project Number	District School Campus Name	Budget Estimate	Project Commitments	Remaining Budget
1	91007-0800000	Tesoro - Reconfigure Front of School/Single Point of Entry	656,270.00	138,736.52	517,533.48
		TOTAL:	<u>\$656,270.00</u>	<u>\$138,736.52</u>	<u>\$517,533.48</u>

\*Per District Data as of 04/15/2019





Measure EE Projects by School Campus

	New Stand Alone Flex Classroom							
No.	District Project Number	District School Campus Name	Budget Estimate	Project Commitments	Remaining Budget			
1	93006-0200000	Highlands - New Stand Alone Flex Classroom	279,000.00	88,376.73	190,623.27			
2	93006-0250000	Mountainview - New Stand Alone Flex Classroom	279,000.00	78,737.00	200,263.00			
3	93006-0300000	Rio Vista - New Stand Alone Flex Classroom	279,000.00	42,000.00	237,000.00			
4	93006-0350000	Rosedell - New Stand Alone Flex Classroom	279,000.00	38,895.12	240,104.88			
5	93006-0400000	Santa Clarita - New Stand Alone Flex Classroom	279,000.00	70,341.84	208,658.16			
6	93006-0450000	Charles Helmers - New Stand Alone Flex Classroom	279,000.00	39,000.00	240,000.00			
7	93006-0500000	Skyblue Mesa - New Stand Alone Flex Classroom	279,000.00	35,500.00	243,500.00			
8	93006-0700000	North Park - New Stand Alone Flex Classroom	279,000.00	42,000.00	237,000.00			
9	93006-0750000	5-0750000 Bridgeport - New Stand Alone Flex Classroom		39,000.00	240,000.00			
10	93006-0800000	Tesoro - New Stand Alone Flex Classroom	279,000.00	36,000.00	243,000.00			
		TOTAL:	<u>2,790,000.00</u>	<u>509,850.69</u>	<u>2,280,149.31</u>			

\* All records per District data as of 04/15/2019





Measure EE Projects by School Campus

	ROOF REPLACEMENT PROJECTS								
No.	Project Number	District School Campus Name	Budget Estimate	Project Commitments	Remaining Budget				
1	93009-0250000	Mountainview - Roof Replacement	\$1,366,110.00	\$1,125,363.34	\$240,746.66				
		TOTAL:	<u>\$1,366,110.00</u>	<u>\$1,125,363.34</u>	<u>\$240,746.66</u>				
	INTERIOR/EXTERIOR PAINT PROJECTS								
No.	Project Number	District School Campus Name	Budget Estimate	Project Commitments	Remaining Budget				
1	93015-0550000	James Foster - Interior/Exterior Paint	\$60,000.00	\$54,600.00	\$5,400.00				
		TOTAL:	<u>\$60,000.00</u>	<u>\$54,600.00</u>	<u>\$5,400.00</u>				
		CLASSROOM BUILDING	ADDITION						
No.	Project Number	District School Campus Name	Budget Estimate	Project Commitments	Remaining Budget				
1	93035-0350000	Rosedell - Classroom Building Addition	\$4,910,400.00	\$333,268.00	\$4,577,132.00				
2	2 93035-0450000 Charles Helmers - Classroom Building Addition		\$6,138,000.00	\$412,748.80	\$5,725,251.20				
	TOTAL: <u>\$11,048,400.00</u> <u>\$746,016.80</u> <u>\$10,302,383.20</u>								
NEW MULTIPURPOSE BUILDING									

	NEW MULTIPURPOSE BUILDING							
No.	Project Number	District School Campus Name	Budget Estimate	<b>Project Commitments</b>	Remaining Budget			
1	93038-0100000	Cedarcreek - New Multipurpose Building	\$3,682,800.00	\$330,751.29	\$3,352,048.71			
		TOTAL:	<u>\$3,682,800.00</u>	<u>\$330,751.29</u>	<u>\$3,352,048.71</u>			

\*Per District Data as of 04/15/2019





## 2014 Measure EE G.O. BOND ELECTION Completed Projects

**Completed Measure EE Projects** 





PROJECT #	PROJECT DESCRIPTION	COMPLETION DATE	EXPENDITURES
91001-0000000	District Wide - Exterior Door Locks	JANUARY 2019	32,133.02
00000-000000	Bond Project Support (FY 15/16, FY 16/17 & FY 17/18)	JUNE 2018	183,683.31
Salaries & Benefits	Measure EE Staff (FY 15/16, FY 16/17 & FY 17/18)	JUNE 2018	832,329.93
92022-0000000	IT Servers & Power Upgrade	OCTOBER 2017	216,159.39
92021-0000000	Interactive Flat Panels	JANUARY 2017	34,093.98
90001-0000000	Long Range Comprehensive Master Plan	AUGUST 2016	177,522.01
91002-0000000	New Phone System	MAY 2016	112,484.22
93001-0000000	HVAC Zone Upgrade for District Office 2nd Floor	APRIL 2016	10,850.00
92001-0000000	District - Switch Replacement & Connectivity (IT)	DECEMBER 2015	376,622.67
		DISTRICT OFFICE TOTAL	\$1,975,878.53
00000 0750000	Deidensent, City Constitution Dise	MADCH 2010	5 200 54
90003-0750000	Bridgeport - Site Specific Master Plan	MARCH 2019	5,288.51
91001-0750000	Bridgeport - Exterior Door Locks	SEPTEMBER 2018	194,570.38
91003-0750000	Bridgeport - Lobby Remodel/Single Point of Entry	SEPTEMBER 2017	49,001.04
92021-0750000	Bridgeport - Interactive Flat Panels	JANUARY 2017	271,656.42
92006-0750000	Bridgeport - HVAC EMS	AUGUST 2016	71,653.00
93013-0750000	Bridgeport - Building A Flooring	JULY 2016	114,329.77
91002-0750000	Bridgeport - New Phone System	MAY 2016	21,950.04
92001-0750000	Bridgeport - Switch Replacement/Connectivity (IT)	DECEMBER 2015 BRIDGEPORT ELEMENTARY TOTAL	138,722.30 \$867,171.46
		BRIDGEPORT ELEMENTARY TOTAL	\$807,171.40
90003-0100000	Cedarcreek - Site Specific Master Plan	MARCH 2019	7,735.00
92004-0100000	Cedarcreek - Survey Underground Utilities	JUNE 2018	38,500.00
91001-0100000	Cedarcreek - Exterior Door Locks	MAY 2018	90,490.12
92021-0100000	Cedarcreek - Interactive Flat Panels	JANUARY 2017	159,345.10
91002-0100000	Cedarcreek - New Phone System	MAY 2016	17,904.95
92001-0100000	Cedarcreek - Switch Replacement/Connectivity (IT)	DECEMBER 2015	109,726.43
		CEDARCREEK ELEMENTARY TOTAL	\$423,701.60
90003-0450000	Charles Helmers - Site Specific Master Plan	MARCH 2019	5,288.50
92021-0450000	Charles Helmers - Interactive Flat Panels	JANUARY 2017	239,741.43
92002-0450000	Charles Helmers - Site Grading & Drainage	DECEMBER 2016	57,805.54
93013-0450000	Charles Helmers - Upper/Lower Pods Flooring	JULY 2016	55,499.40
98301-0000000	Charles Helmers - HVAC, Roof & Fire Alarm	JUNE 2016	3,808,819.90
91002-0450000	Charles Helmers - New Phone System	MAY 2016	21,449.52
92001-0450000	Charles Helmers - Switch Replacement/Connectivity	DECEMBER 2015	148,614.58
		CHARLES HELMERS ELEMENTARY TOTAL	\$4,337,218.87





PROJECT #	PROJECT DESCRIPTION	COMPLETION DATE	EXPENDITURES
90003-0150000	Emblem - Site Specific Master Plan	MARCH 2019	8,010.00
91001-0150000	Emblem - Exterior Door Locks	JANUARY 2019	60,826.12
92021-0150000	Emblem - Interactive Flat Panels	JANUARY 2017	277,580.20
91002-0150000	Emblem - New Phone System	MAY 2016	21,829.92
92001-0150000	Emblem - Switch Replacement & Connectivity (IT)	DECEMBER 2015	180,339.20
		EMBLEM ELEMENTARY TOTAL	\$548,585.44
90003-0200000	Highlands - Site Specific Master Plan	MARCH 2019	7,500.00
91001-0200000	Highlands - Exterior Door Locks	MARCH 2018	90,948.26
91007-0200000	Highlands - Reconfig Front of School/Single Point of Entry	MARCH 2017	10,797.00
92021-0200000	Highlands - Interactive Flat Panels	JANUARY 2017	140,556.25
92002-0200000	Highlands - Site Drainage	AUGUST 2016	133,018.73
91002-0200000	Highlands - New Phone System	MAY 2016	17,872.43
92001-0200000	Highlands - Switch Replacement & Connectivity (IT)	DECEMBER 2015	137,451.23
52001 0200000		HIGHLANDS ELEMENTARY TOTAL	\$538,143.90
91009-0550000	James Foster - Communication System/PA	MARCH 2019	27,772.66
90003-0550000	James Foster - Site Specific Master Plan	MARCH 2019	6,358.20
91003-0550000	James Foster - Lobby Remodel/Single Point of Entry	JANUARY 2019	638,314.43
91001-0550000	James Foster - Security System Upgrade - Exterior Door Locks	AUGUST 2017	153,947.56
92021-0550000	James Foster - Interactive Flat Panels	JANUARY 2017	194,832.74
91002-0550000	James Foster - New Phone System	MAY 2016	17,612.01
92001-0550000	James Foster - Switch Replacement & Connectivity (IT)	DECEMBER 2015	127,834.20
		JAMES FOSTER ELEMENTARY TOTAL	\$1,166,671.80
93009-0070000	Maintenance & Operations - Roof Replacement	JANUARY 2019	100,525.00
91002-0070000	Maintenance & Operations - New Phone System	MAY 2016	5,370.64
92001-0070000	Maintenance & Operations - Switch Replacement & Connectivity (IT)	DECEMBER 2015	25,407.13
52001 0070000	Wantenance & operations Switch replacement & connectivity (IT)	MAINTENANCE/OPERATIONS TOTAL	\$131,302.77
			<i>,,</i>
93031-0250000	Mountainview - Replace Exterior Door Locks & Hardware	MARCH 2019	102,500.00
90003-0250000	Mountainview - Site Specific Master Plan	MARCH 2019	6,840.00
91009-0250000	Mountainview - Communication System/PA	FEBRUARY 2019	23,125.90
91005-0250000	Mountainview - Site Fencing	SEPTEMBER 2017	29,481.00
92021-0250000	Mountainview - Interactive Flat Panels	JANUARY 2017	259,820.62
91002-0250000	Mountainview - New Phone System	MAY 2016	22,446.65
92001-0250000	Mountainview - Switch Replacement & Connectivity (IT)	DECEMBER 2015	141,658.24
		MOUNTAINVIEW ELEMENTARY TOTAL	\$585,872.41





PROJECT #	PROJECT DESCRIPTION	COMPLETION DATE	EXPENDITURES
90003-0700000	North Park - Site Specific Master Plan	MARCH 2019	5,288.50
91001-0700000	North Park - Security System Upgrade - Exterior Door Locks	MARCH 2019	185,281.08
91003-0700000	North Park - Lobby Remodel/Single Point of Entry	SEPTEMBER 2017	45,562.82
92021-0700000	North Park - Interactive Flat Panels	JANUARY 2017	232,477.87
91002-0700000	North Park - New Phone System	MAY 2016	21,217.55
92001-0700000	North Park - Switch Replacement/Connectivity (IT)	DECEMBER 2015	126,705.51
		NORTH PARK ELEMENTARY TOTAL	\$616,533.33
90003-0650000	Plum Canyon - Site Specific Master Plan	MARCH 2019	7,500.00
91004-0650000	Plum Canyon - Parking Lot Control Gates	JANUARY 2017	8,450.00
92021-0650000	Plum Canyon - Interactive Flat Panels	JANUARY 2017	198,201.64
91002-0650000	Plum Canyon - New Phone System	MAY 2016	18,852.30
92001-0650000	Plum Canyon - Switch Replacement/Connectivity (IT)	DECEMBER 2015	128,118.97
		PLUM CANYON ELEMENTARY TOTAL	\$361,122.91
90003-0300000	Rio Vista - Site Specific Master Plan	MARCH 2019	6,247.50
91001-0300000	Rio Vista - Exterior Door Locks	MARCH 2018	134,296.47
92021-0300000	Rio Vista - Interactive Flat Panels	JANUARY 2017	190,267.19
91002-0300000	Rio Vista - New Phone System	MAY 2016	24,294.82
92001-0300000	Rio Vista - Switch Replacement & Connectivity (IT)	DECEMBER 2015	126,299.79
		RIO VISTA ELEMENTARY TOTAL	\$481,405.77
90003-0350000	Rosedell - Site Specific Master Plan	MARCH 2019	7,500.00
91001-0350000	Rosedell - Exterior Door Locks	MAY 2018	109,125.89
92021-0350000	Rosedell - Interactive Flat Panels	JANUARY 2017	250,219.85
91002-0350000	Rosedell - New Phone System	MAY 2016	20,081.40
92001-0350000	Rosedell - Switch Replacement & Connectivity (IT)	DECEMBER 2015	135,424.86
		ROSEDELL ELEMENTARY TOTAL	\$522,352.00
90003-0400000	Santa Clarita - Site Specific Master Plan	MARCH 2019	6,180.00
91007-0400000	Santa Clarita - Site Specific Master Han Santa Clarita - Reconf Front of School/Single Point of Entry	MARCH 2017	53,989.00
92021-0400000	Santa Clarita - Interactive Flat Panels	JANUARY 2017	193,247.04
91002-0400000	Santa Clarita - New Phone System	MAY 2016	19,990.98
92001-0400000	Santa Clarita - Switch Replacement & Connectivity	DECEMBER 2015	108,816.84
		SANTA CLARITA ELEMENTARY TOTAL	\$382,223.86





PROJECT #	PROJECT DESCRIPTION	COMPLETION DATE	EXPENDITURES
90003-0500000	Skyblue Mesa - Site Specific Master Plan	MARCH 2019	5,652.50
91001-0500000	Skyblue Mesa - Exterior Door Locks	MAY 2018	139,360.09
91009-0500000	Skyblue Mesa - Communication/P.A. System	APRIL 2017	1,989.38
92021-0500000	Skyblue Mesa - Interactive Flat Panels	JANUARY 2017	172,371.19
91002-0500000	Skyblue Mesa - New Phone System	MAY 2016	17,595.75
92001-0500000	Skyblue Mesa - Switch Replacement/Connectivity (IT)	DECEMBER 2015	123,769.57
		SKYBLUE MESA ELEMENTARY TOTAL	\$460,738.48
91001-0800000	Tesoro - Exterior Door Locks	JANUARY 2019	194,580.80
92021-0800000	Tesoro - Interactive Flat Panels	JANUARY 2017	190,131.74
91002-0800000	Tesoro - New Phone System	MAY 2016	17,966.06
92001-0800000	Tesoro - Switch Replacement & Connectivity	DECEMBER 2015	122,148.93
		TESORO ELEMENTARY TOTAL	\$524,827.53
91001-0850000	West Creek - Exterior Door Locks	JANUARY 2019	110,737.11
92021-0850000	West Creek - Interactive Flat Panels	JANUARY 2017	295,625.22
91002-0850000	West Creek - New Phone System	MAY 2016	21,095.33
92001-0850000	West Creek - Switch Replacement & Connectivity (IT)	DECEMBER 2015	200,977.61
		WEST CREEK ELEMENTARY TOTAL	\$628,435.27

MEASURE EE COMPLETED PROJECTS TOTAL \$14,552,185.93

\*Per District Data as of 04/15/2019





## **2014 Measure EE G.O. BOND ELECTION** *Expenditure Backup*

**Expenditure Backup** 





Encumbrances, Expenses and Current Liabilities, Fund 21.1 - RES 0000.0 (Measure EE - Series A) - Acquisition Fund (Fund 21.1:00000), Fund 21.1 - RES 90002.0 (Measure EE - Series A) - Acquisition Fund (Fund 21.1:98301), Fund 21.2 - RES 00000.0 (Measure EE - Series B) - Acquisition Fund (Fund 21.2:00000), Fund 21.2 - RES 00000.0 (Measure EE - Series B) - Acquisition Fund (Fund 21.2:00000), Fund 21.2 - RES 90002.0 (Measure EE - Series B) - Acquisition Fund (Fund 21.2:00000), Fund 21.2 - RES 90002.0 (Measure EE - Series B) - Acquisition Fund (Fund 21.2:00002), X21.1 - RES 08012.0 (CLOSED 14/15 YEAR) - Acquisition Fund (21.1 - RES 98012.0 (CLOSED 14/15 YEAR) - Acquisition Fund (RES 98012) (CLOSED 14/15 YEAR) - Acquisition Fund (RES 98012)

VENDOR	ENCUMBRANCE	EXPENDITURE	BALANCE	DESCRIPTION			
00000-0000000 - Bond Project Support							
AALRR \$3,077.26 (\$3,077.26) \$0.00 Legal Costs							
Amazon.com	\$93.36	(\$93.36)	\$0.00				
Atkinson, Andelson, Loya, Rudd	\$2,966.25	(\$2,966.25)	\$0.00	Legal/Auditors			
Bowie, Arneson, Wiles & Giannone	\$14,750.00	(\$14,750.00)	\$0.00	Legal/Auditors			
California Financial Services	\$167,500.00	(\$130,937.48)	\$36,562.52	Project Planning Support			
Golden State Labor	(\$0.00)	\$0.00	(\$0.00)	Contracted Services			
Koppel & Gruber Public Finance	\$8,910.45	(\$3,949.45)	\$4,961.00	Consultant Costs			
La County Registrar-Recorder	\$0.00	\$0.00	\$0.00	Other Planning Costs			
Office Depot	\$1,903.26	(\$1,903.26)	\$0.00	Materials and Supplies			
Procore Technologies, Inc	\$60,000.00	(\$45,000.00)	\$15,000.00	Technology Costs			
U.S. Bank	\$750.00	(\$750.00)	\$0.00	Other Planning Costs			
Vavrinek, Trine, Day & Co., LLP	\$23,000.00	(\$18,000.00)	\$5,000.00	Legal/Auditors			
	\$282,950.58	(\$221,427.06)	\$61,523.52	Project Totals for 00000-0000000 - Bond Project Support			

#### 90001-0000000 - Long Range Comprehensive Master Plan

HMC Architects, Inc	\$177,522.01	(\$177,522.01)	\$0.00	Architect Fees
	\$177,522.01	(\$177,522.01)	\$0.00	Project Totals for 90001-0000000 - Long Range Comprehensive Master Plan

### 90002-0000000 - State New Const. & Mod. Eligibility

School Facility Consultants	\$100,000.00	(\$62,818.75)	\$37,181.25	Consultant Costs
	\$100,000.00	(\$62,818.75)	\$37,181.25	Project Totals for 90002-0000000 - State New Const. & Mod. Eligibility

### 90003-0100000 - Cedarcreek - Site Specific Master Plan

Rachlin Partners, Inc.	\$7,735.00	(\$7,735.00)	\$0.00	Architect Fees
	\$7,735.00	(\$7,735.00)	\$0.00	Project Totals for 90003-0100000 - Cedarcreek - Site Specific Master Plan

### 90003-0150000 - Emblem - Site Specific Master Plan

Gonzalez Goodale Architects	\$8,010.00	(\$8,010.00)	\$0.00	Architect Fees
	\$8,010.00	(\$8,010.00)	\$0.00	Project Totals for 90003-0150000 - Emblem - Site Specific Master Plan

### 90003-0200000 - Highlands - Site Specific Master Plan

HMC Architects, Inc	\$7,500.00	(\$7,500.00)	\$0.00	Architect Fees
	\$7,500.00	(\$7,500.00)	\$0.00	Project Totals for 90003-0200000 - Highlands - Site Specific Master Plan

### 90003-0250000 - Mountainview - Site Specific Master Plan

Encumbrances, Expenses and Current Liabilities, Fund 21.1 - RES 0000.0 (Measure EE - Series A) - Acquisition Fund (Fund 21.1:00000), Fund 21.1 - RES 90002.0 (Measure EE - Series A) - Acquisition Fund (Fund 21.1:98301), Fund 21.2 - RES 00000.0 (Measure EE - Series B) - Acquisition Fund (Fund 21.2:00000), Fund 21.2 - RES 90002.0 (Measure EE - Series B) - Acquisition Fund (Fund 21.2:00000), Fund 21.2 - RES 90002.0 (Measure EE - Series B) - Acquisition Fund (Fund 21.2:00000), Fund 21.2 - RES 90002.0 (Measure EE - Series B) - Acquisition Fund (Fund 21.2:90002), X21.1 - RES 08012.0 (CLOSED 14/15 YEAR) - Acquisition Fund (21.1 - RES 98012.0 (CLOSED 14/15 YEAR) - Acquisition Fund (RES 98012)), X21.1 - RES 98012.0 (CLOSED 14/15 YEAR) - Acquisition Fund (RES 98012)

VENDOR	ENCUMBRANCE	EXPENDITURE	BALANCE	DESCRIPTION
Gonzalez Goodale Architects	\$6,840.00	(\$6,840.00)	\$0.00	Architect Fees
	\$6,840.00	(\$6,840.00)	\$0.00	Project Totals for 90003-0250000 - Mountainview - Site Specific Master Plan

### 90003-0300000 - Rio Vista - Site Specific Master Plan

Rachlin Partners, Inc.	\$6,247.50	(\$6,247.50)	\$0.00	Architect Fees
	\$6,247.50	(\$6,247.50)	\$0.00	Project Totals for 90003-0300000 - Rio Vista - Site Specific Master Plan

### 90003-0350000 - Rosedell - Site Specific Master Plan

HMC Architects, Inc	\$7,500.00	(\$7,500.00)	\$0.00	Architect Fees
	\$7,500.00	(\$7,500.00)	\$0.00	Project Totals for 90003-0350000 - Rosedell - Site Specific Master Plan

#### 90003-0400000 - Santa Clarita - Site Specific Master Plan

Gonzalez Goodale Architects	\$6,180.00	(\$6,180.00)	\$0.00	Architect Fees
	\$6,180.00	(\$6,180.00)	\$0.00	Project Totals for 90003-0400000 - Santa Clarita - Site Specific Master Plan

#### 90003-0450000 - Charles Helmers - Site Specific Master Plan

DLR Group, Inc	\$5,288.50	(\$5,288.50)	\$0.00	Architect Fees
	\$5,288.50	(\$5,288.50)	\$0.00	Project Totals for 90003-0450000 - Charles Helmers - Site Specific Master Plan

### 90003-0500000 - Skyblue Mesa - Site Specific Master Plan

Rachlin Partners, Inc.	\$5,652.50	(\$5,652.50)	\$0.00	Architect Fees
	\$5,652.50	(\$5,652.50)	\$0.00	Project Totals for 90003-0500000 - Skyblue Mesa - Site Specific Master Plan

#### 90003-0550000 - James Foster - Site Specific Master Plan

ARC Document Solutions, Llc	\$178.20	(\$178.20)	\$0.00	Contracted Services
Gonzalez Goodale Architects	\$6,180.00	(\$6,180.00)	\$0.00	Architect Fees
	\$6,358.20	(\$6,358.20)	\$0.00	Project Totals for 90003-0550000 - James Foster - Site Specific Master Plan

### 90003-0650000 - Plum Canyon - Site Specific Master Plan

HMC Architects, Inc	\$7,500.00	(\$7,500.00)	\$0.00	Architect Fees
	\$7,500.00	(\$7,500.00)	\$0.00	Project Totals for 90003-0650000 - Plum Canyon - Site Specific Master Plan

#### 90003-0700000 - North Park - Site Specific Master Plan

DLR Group, Inc	\$5,288.50	(\$5,288.50)	\$0.00	Architect Fees
	\$5,288.50	(\$5,288.50)	\$0.00	Project Totals for 90003-0700000 - North Park - Site Specific Master Plan

Encumbrances, Expenses and Current Liabilities, Fund 21.1 - RES 0000.0 (Measure EE - Series A) - Acquisition Fund (Fund 21.1:00000), Fund 21.1 - RES 90002.0 (Measure EE - Series A) - Acquisition Fund (Fund 21.1:98301), Fund 21.2 - RES 00000.0 (Measure EE - Series B) - Acquisition Fund (Fund 21.2:00000), Fund 21.2 - RES 00000.0 (Measure EE - Series B) - Acquisition Fund (Fund 21.2:00000), Fund 21.2 - RES 90002.0 (Measure EE - Series B) - Acquisition Fund (Fund 21.2:00000), Fund 21.2 - RES 90002.0 (Measure EE - Series B) - Acquisition Fund (Fund 21.2:00002), X21.1 - RES 08012.0 (CLOSED 14/15 YEAR) - Acquisition Fund (21.1 - RES 98012.0 (CLOSED 14/15 YEAR) - Acquisition Fund (RES 98012) (CLOSED 14/15 YEAR) - Acquisition Fund (RES 98012)

VENDOR	ENCUMBRANCE	EXPENDITURE	BALANCE	DESCRIPTION		
90003-0750000 - Bridgeport - Site Specific Master Plan						
DLR Group, Inc	\$5,288.51	(\$5,288.51)	\$0.00	Architect Fees		
	\$5,288.51	(\$5,288.51)	\$0.00	Project Totals for 90003-0750000 - Bridgeport - Site Specific Master Plan		

### 90004-0000000 - Science Classroom Performa

ARC Document Solutions, Llc	\$111.74	(\$111.74)	\$0.00	Contracted Services
HMC Architects, Inc	\$15,750.00	(\$11,250.00)	\$4,500.00	Architect Fees
JTS Modular	\$24,066.07	(\$21,983.43)	\$2,082.64	Portable/Modular Building Designer/Builder
	\$39,927.81	(\$33,345.17)	\$6,582.64	Project Totals for 90004-0000000 - Science Classroom Performa

### 91001-0000000 - District-Wide - Sec. Sys. Upgrade - Ext. Door Lock

ARC Document Solutions, Llc	\$305.45	(\$305.45)	\$0.00	Contracted Services
Kratos Public Safety & Security	\$9,661.54	(\$9,661.54)	\$0.00	Security Door Locks
Redrock Security & Cabling, Inc.	\$22,166.03	(\$22,166.03)	\$0.00	Security Door Locks
	\$32,133.02	(\$32,133.02)	\$0.00	Project Totals for 91001-0000000 - District-Wide - Sec. Sys. Upgrade - Ext. Door Lock

### 91001-0100000 - Cedarcreek - Sec. Sys. Upgrade - Ext. Door Locks

Access Hardware Supply Inc	\$4,399.16	(\$4,399.16)	\$0.00	Materials and Supplies
Kratos Public Safety & Security	\$86,090.96	(\$86,090.96)	\$0.00	Security Door Locks
	\$90,490.12	(\$90,490.12)	\$0.00	Project Totals for 91001-0100000 - Cedarcreek - Sec. Sys. Upgrade - Ext. Door Locks

### 91001-0150000 - Emblem - Sec. Sys. Upgrade - Ext. Door Locks

ARC Document Solutions, Llc	\$5.16	(\$5.16)	\$0.00	Contracted Services
Redrock Security & Cabling, Inc.	\$60,605.00	(\$60,605.00)	\$0.00	Security Door Locks
Signal Multimedia	\$215.96	(\$215.96)	\$0.00	Advertising
	\$60,826.12	(\$60,826.12)	\$0.00	Project Totals for 91001-0150000 - Emblem - Sec. Sys. Upgrade - Ext. Door Locks

### 91001-0200000 - Highlands - Sec. Sys. Upgrade - Ext. Door Locks

Access Hardware Supply Inc	\$1,167.58	(\$1,167.58)	\$0.00	Materials and Supplies
Integrated Security & Communications	\$13,856.66	(\$13,856.66)	\$0.00	Security Door Locks
Redrock Security & Cabling, Inc.	\$4,312.50	(\$4,312.50)	\$0.00	Security Door Locks
Tutela, Inc.	\$71,611.52	(\$71,611.52)	\$0.00	Security Door Locks
	\$90,948.26	(\$90,948.26)	\$0.00	Project Totals for 91001-0200000 - Highlands - Sec. Sys. Upgrade - Ext. Door Locks

### 91001-0250000 - Mountainview - Sec. Sys. Upgrade - Ext. Door Locks

ARC Document Solutions, Llc	\$92.18	(\$92.18)	\$0.00	Contracted Services
Dan Lyman Construction	\$563,499.00	(\$453,214.90)	\$110,284.10	Door and Door Lock Installer

Encumbrances, Expenses and Current Liabilities, Fund 21.1 - RES 0000.0 (Measure EE - Series A) - Acquisition Fund (Fund 21.1:00000), Fund 21.1 - RES 90002.0 (Measure EE - Series A) - Acquisition Fund (Fund 21.1:98301), Fund 21.2 - RES 00000.0 (Measure EE - Series B) - Acquisition Fund (Fund 21.2:00000), Fund 21.2 - RES 90002.0 (Measure EE - Series B) - Acquisition Fund (Fund 21.2:00000), Fund 21.2 - RES 90002.0 (Measure EE - Series B) - Acquisition Fund (Fund 21.2:00000), Fund 21.2 - RES 90002.0 (Measure EE - Series B) - Acquisition Fund (Fund 21.2:90002), X21.1 - RES 08012.0 (CLOSED 14/15 YEAR) - Acquisition Fund (21.1 - RES 98012.0 (CLOSED 14/15 YEAR) - Acquisition Fund (RES 98012)), X21.1 - RES 98012.0 (CLOSED 14/15 YEAR) - Acquisition Fund (RES 98012)

VENDOR	ENCUMBRANCE	EXPENDITURE	BALANCE	DESCRIPTION
Golden State Labor	\$2,850.00	(\$2,850.00)	\$0.00	Contracted Services
Mariscal Painting	\$12,500.00	(\$12,500.00)	\$0.00	Painting Costs
Signal Multimedia	\$1,105.00	(\$1,105.00)	\$0.00	Advertising
	\$580,046.18	(\$469,762.08)	\$110,284.10	Project Totals for 91001-0250000 - Mountainview - Sec. Sys. Upgrade - Ext. Door Locks

### 91001-0300000 - Rio Vista - Sec. Sys. Upgrade - Ext. Door Locks

Access Hardware Supply Inc	\$4,750.12	(\$4,750.12)	\$0.00	Materials and Supplies
Redrock Security & Cabling, Inc.	\$129,546.35	(\$129,546.35)	\$0.00	Security Door Locks
	\$134,296.47	(\$134,296.47)	\$0.00	Project Totals for 91001-0300000 - Rio Vista - Sec. Sys. Upgrade - Ext. Door Locks

### 91001-0350000 - Rosedell - Sec. Sys. Upgrade - Ext. Door Locks

Access Hardware Supply Inc	\$3,326.47	(\$3,326.47)	\$0.00	Materials and Supplies
Redrock Security & Cabling, Inc.	\$105,799.42	(\$105,799.42)	\$0.00	Security Door Locks
	\$109,125.89	(\$109,125.89)	\$0.00	Project Totals for 91001-0350000 - Rosedell - Sec. Sys. Upgrade - Ext. Door Locks

### 91001-0400000 - Santa Clarita - Sec. Sys. Upgrade - Ext. Door Lock

ARC Document Solutions, Llc	\$5.16	(\$5.16)	\$0.00	Contracted Services
	\$5.16	(\$5.16)	\$0.00	Project Totals for 91001-0400000 - Santa Clarita - Sec. Sys. Upgrade - Ext. Door Lock

### 91001-0500000 - Skyblue Mesa - Sec. Sys. Upgrade - Ext. Door Locks

Access Hardware Supply Inc	\$3,312.34	(\$3,312.34)	\$0.00	Materials and Supplies
Kratos Public Safety & Security	\$136,047.75	(\$136,047.75)	\$0.00	Security Door Locks
	\$139,360.09	(\$139,360.09)	\$0.00	Project Totals for 91001-0500000 - Skyblue Mesa - Sec. Sys. Upgrade - Ext. Door Locks

### 91001-0550000 - James Foster - Sec. Sys. Upgrade - Ext. Door Locks

Access Hardware Supply Inc	\$1,167.58	(\$1,167.58)	\$0.00	Materials and Supplies
Kratos Public Safety & Security	\$152,311.23	(\$152,311.23)	\$0.00	Security Door Locks
Redrock Security & Cabling, Inc.	\$468.75	(\$468.75)	\$0.00	Security Door Locks
	\$153,947.56	(\$153,947.56)	\$0.00	Project Totals for 91001-0550000 - James Foster - Sec. Sys. Upgrade - Ext. Door Locks

### 91001-0700000 - North Park - Sec. Sys. Upgrade - Ext. Door Locks

Kratos Public Safety & Security	\$185,065.12	(\$185,065.12)	\$0.00	Security Door Locks
Signal Multimedia	\$215.96	(\$215.96)	\$0.00	Advertising
	\$185,281.08	(\$185,281.08)	\$0.00	Project Totals for 91001-0700000 - North Park - Sec. Sys. Upgrade - Ext. Door Locks

#### 91001-0750000 - Bridgeport - Sec. Sys. Upgrade - Ext. Door Locks

			<b>V</b> 1 <b>V</b>	
ARC Document Solutions, Llc	\$5.16	(\$5.16)	\$0.00	Contracted Services

Encumbrances, Expenses and Current Liabilities, Fund 21.1 - RES 0000.0 (Measure EE - Series A) - Acquisition Fund (Fund 21.1:00000), Fund 21.1 - RES 90002.0 (Measure EE - Series A) - Acquisition Fund (Fund 21.1:98301), Fund 21.2 - RES 00000.0 (Measure EE - Series B) - Acquisition Fund (Fund 21.2:00000), Fund 21.2 - RES 90002.0 (Measure EE - Series B) - Acquisition Fund (Fund 21.2:00000), Fund 21.2 - RES 90002.0 (Measure EE - Series B) - Acquisition Fund (Fund 21.2:00000), Fund 21.2 - RES 90002.0 (Measure EE - Series B) - Acquisition Fund (Fund 21.2:90002), X21.1 - RES 08012.0 (CLOSED 14/15 YEAR) - Acquisition Fund (21.1 - RES 98012.0 (CLOSED 14/15 YEAR) - Acquisition Fund (RES 98012)), X21.1 - RES 98012.0 (CLOSED 14/15 YEAR) - Acquisition Fund (RES 98012))

VENDOR	ENCUMBRANCE	EXPENDITURE	BALANCE	DESCRIPTION
Redrock Security & Cabling, Inc.	\$194,349.26	(\$194,349.26)	\$0.00	Security Door Locks
Signal Multimedia	\$215.96	(\$215.96)	\$0.00	Advertising
	\$194,570.38	(\$194,570.38)	\$0.00	Project Totals for 91001-0750000 - Bridgeport - Sec. Sys. Upgrade - Ext. Door Locks

#### 91001-0800000 - Tesoro - Sec. Sys. Upgrade - Ext. Door Locks

Redrock Security & Cabling, Inc.	\$192,064.84	(\$192,064.84)	\$0.00	Security Door Locks
Santa Clarita Elevators	\$2,300.00	(\$2,300.00)	\$0.00	Elevator Costs
Signal Multimedia	\$215.96	(\$215.96)	\$0.00	Advertising
	\$194,580.80	(\$194,580.80)	\$0.00	Project Totals for 91001-0800000 - Tesoro - Sec. Sys. Upgrade - Ext. Door Locks

### 91001-0850000 - West Creek - Sec. Sys. Upgrade - Ext. Door Locks

ARC Document Solutions, Llc	\$5.15	(\$5.15)	\$0.00	Contracted Services
Redrock Security & Cabling, Inc.	\$110,516.00	(\$110,516.00)	\$0.00	Security Door Locks
Signal Multimedia	\$215.96	(\$215.96)	\$0.00	Advertising
	\$110,737.11	(\$110,737.11)	\$0.00	Project Totals for 91001-0850000 - West Creek - Sec. Sys. Upgrade - Ext. Door Locks

### 91002-0000000 - District Office - New Phone System

Bowie, Arneson, Wiles & Giannone	\$1,665.00	(\$1,665.00)	\$0.00	Legal/Auditors
Sigmanet, Inc	\$110,819.22	(\$110,819.22)	\$0.00	Technology Costs
	\$112,484.22	(\$112,484.22)	\$0.00	Project Totals for 91002-0000000 - District Office - New Phone System

### 91002-0000007 - Maintenance/Operations - New Phone System

Sigmanet, Inc	\$5,370.64	(\$5,370.64)	\$0.00	Technology Costs
	\$5,370.64	(\$5,370.64)	\$0.00	Project Totals for 91002-0000007 - Maintenance/Operations - New Phone System

#### 91002-0100000 - Cedarcreek - New Phone System

				<b>*</b>
Sigmanet, Inc	\$17,904.95	(\$17,904.95)	\$0.00	Technology Costs
	\$17,904.95	(\$17,904.95)	\$0.00	Project Totals for 91002-0100000 - Cedarcreek - New Phone System

### 91002-0150000 - Emblem - New Phone System

Sigmanet, Inc	\$21,829.92	(\$21,829.92)	\$0.00	Technology Costs
	\$21,829.92	(\$21,829.92)	\$0.00	Project Totals for 91002-0150000 - Emblem - New Phone System

### 91002-0200000 - Highlands - New Phone System

Sigmanet, Inc	\$17,872.43	(\$17,872.43)	\$0.00	Technology Costs
	\$17,872.43	(\$17,872.43)	\$0.00	Project Totals for 91002-0200000 - Highlands - New Phone System

Encumbrances, Expenses and Current Liabilities, Fund 21.1 - RES 0000.0 (Measure EE - Series A) - Acquisition Fund (Fund 21.1:00000), Fund 21.1 - RES 90002.0 (Measure EE - Series A) - Acquisition Fund (Fund 21.1:98301), Fund 21.2 - RES 00000.0 (Measure EE - Series B) - Acquisition Fund (Fund 21.2:00000), Fund 21.2 - RES 00000.0 (Measure EE - Series B) - Acquisition Fund (Fund 21.2:00000), Fund 21.2 - RES 90002.0 (Measure EE - Series B) - Acquisition Fund (Fund 21.2:00000), Fund 21.2 - RES 90002.0 (Measure EE - Series B) - Acquisition Fund (Fund 21.2:00000), Fund 21.2 - RES 90002.0 (Measure EE - Series B) - Acquisition Fund (Fund 21.2:90002), X21.1 - RES 08012.0 (CLOSED 14/15 YEAR) - Acquisition Fund (21.1 - RES 8012.0 (CLOSED 14/15 YEAR) - Acquisition Fund (RES 98011), X21.1 - RES 98012.0 (CLOSED 14/15 YEAR) - Acquisition Fund (RES 98012)

VENDOR	ENCUMBRANCE	EXPENDITURE	BALANCE	DESCRIPTION		
				New Phone System		
<b></b>				- New Phone System		
Sigmanet, Inc	\$22,446.65	(\$22,446.65)		Technology Costs		
	\$22,446.65	(\$22,446.65)	\$0.00	Project Totals for 91002-0250000 - Mountainview - New Phone System		
		91002-0300	000 - Rio Vista - N	ew Phone System		
Sigmanet, Inc	\$24,294.82	(\$24,294.82)	\$0.00	Technology Costs		
	\$24,294.82	(\$24,294.82)	\$0.00	Project Totals for 91002-0300000 - Rio Vista - New Phone System		
		91002-0350	000 - Rosedell - N	ew Phone System		
Sigmanet, Inc	\$20,081.40	(\$20,081.40)	\$0.00	Technology Costs		
	\$20,081.40	(\$20,081.40)	\$0.00	Project Totals for 91002-0350000 - Rosedell - New Phone System		
		91002-040000	0 - Santa Clarita -	New Phone System		
Sigmanet, Inc	\$19,990.98	(\$19,990.98)	\$0.00	Technology Costs		
	\$19,990.98	(\$19,990.98)	\$0.00	Project Totals for 91002-0400000 - Santa Clarita - New Phone System		
		91002-0450000	- Charles Helmers	s - New Phone System		
Sigmanet, Inc	\$21,449.52	(\$21,449.52)	\$0.00	Technology Costs		
	\$21,449.52	(\$21,449.52)	\$0.00	Project Totals for 91002-0450000 - Charles Helmers - New Phone System		
		91002-050000	0 - Skyblue Mesa ·	- New Phone System		
Sigmanet, Inc	\$17,595.75	(\$17,595.75)	\$0.00	Technology Costs		
	\$17,595.75	(\$17,595.75)	\$0.00	Project Totals for 91002-0500000 - Skyblue Mesa - New Phone System		

### 91002-0550000 - James Foster - New Phone System

Sigmanet, Inc	\$17,612.01	(\$17,612.01)	\$0.00	Technology Costs
	\$17,612.01	(\$17,612.01)	\$0.00	Project Totals for 91002-0550000 - James Foster - New Phone System

### 91002-0650000 - Plum Canyon - New Phone System

Sigmanet, Inc	\$18,852.30	(\$18,852.30)	\$0.00	Technology Costs
	\$18,852.30	(\$18,852.30)	\$0.00	Project Totals for 91002-0650000 - Plum Canyon - New Phone System

### 91002-0700000 - North Park - New Phone System

Sigmanet, Inc	\$21,217.55	(\$21,217.55)	\$0.00	Technology Costs
	\$21,217.55	(\$21,217.55)	\$0.00	Project Totals for 91002-0700000 - North Park - New Phone System

Encumbrances, Expenses and Current Liabilities, Fund 21.1 - RES 0000.0 (Measure EE - Series A) - Acquisition Fund (Fund 21.1:00000), Fund 21.1 - RES 90002.0 (Measure EE - Series A) - Acquisition Fund (Fund 21.1:98301), Fund 21.2 - RES 00000.0 (Measure EE - Series B) - Acquisition Fund (Fund 21.2:00000), Fund 21.2 - RES 00000.0 (Measure EE - Series B) - Acquisition Fund (Fund 21.2:00000), Fund 21.2 - RES 90002.0 (Measure EE - Series B) - Acquisition Fund (Fund 21.2:00000), Fund 21.2 - RES 90002.0 (Measure EE - Series B) - Acquisition Fund (Fund 21.2:00000), Fund 21.2 - RES 90002.0 (Measure EE - Series B) - Acquisition Fund (Fund 21.2:90002), X21.1 - RES 08012.0 (CLOSED 14/15 YEAR) - Acquisition Fund (21.1 - RES 8012.0 (CLOSED 14/15 YEAR) - Acquisition Fund (RES 98011), X21.1 - RES 98012.0 (CLOSED 14/15 YEAR) - Acquisition Fund (RES 98012)

VENDOR	ENCUMBRANCE	EXPENDITURE	BALANCE	DESCRIPTION		
91002-0750000 - Bridgeport - New Phone System						
Sigmanet, Inc	\$21,950.04	(\$21,950.04)	\$0.00	Technology Costs		
\$21,950.04 (\$21,950.04) \$0.00 Project Totals for 91002-0750000 - Bridgeport - New Phone System						

#### 91002-0800000 - Tesoro - New Phone System

Sigmanet, Inc	\$17,966.06	(\$17,966.06)	\$0.00	Technology Costs
	\$17,966.06	(\$17,966.06)	\$0.00	Project Totals for 91002-0800000 - Tesoro - New Phone System

### 91002-0850000 - West Creek - New Phone System

Sigmanet, Inc	\$21,095.33	(\$21,095.33)	\$0.00	Technology Costs
	\$21,095.33	(\$21,095.33)	\$0.00	Project Totals for 91002-0850000 - West Creek - New Phone System

### 91003-0550000 - James Foster - Lobby Remodel/Single Point of Entry

\$1,308.67	(\$1,308.67)	\$0.00	Contracted Services
\$1,817.77	(\$1,817.77)	\$0.00	Blinds and Shutters
\$1,786.87	(\$1,786.87)	(\$0.00)	Technology Costs
\$8,117.29	(\$8,117.29)	\$0.00	District Support Costs
\$4,100.00	(\$4,100.00)	\$0.00	Plan Check Fees
\$18,358.00	(\$17,018.20)	\$1,339.80	Architect Fees
\$146.73	(\$146.73)	\$0.00	Materials and Supplies
\$2,170.08	(\$2,170.08)	\$0.00	Materials and Supplies
\$2,871.00	(\$2,871.00)	\$0.00	Plumbing Costs
\$1,250.00	(\$1,250.00)	\$0.00	Fire Protection
\$1,916.72	(\$1,916.72)	\$0.00	Security Door Locks
\$1,137.40	(\$1,137.40)	\$0.00	Advertising
\$3,575.00	(\$3,575.00)	\$0.00	DSA Inspector
\$26,770.00	(\$26,770.00)	\$0.00	Construction Costs
\$564,328.70	(\$564,328.70)	\$0.00	Construction Costs
\$639,654.23	(\$638,314.43)	\$1,339.80	Project Totals for 91003-0550000 - James Foster - Lobby Remodel/Single Point of Entry
	\$1,817.77 \$1,786.87 \$8,117.29 \$4,100.00 \$18,358.00 \$146.73 \$2,170.08 \$2,871.00 \$1,250.00 \$1,916.72 \$1,137.40 \$3,575.00 \$26,770.00 \$564,328.70	\$1,817.77 (\$1,817.77)   \$1,817.77 (\$1,817.77)   \$1,786.87 (\$1,786.87)   \$8,117.29 (\$8,117.29)   \$4,100.00 (\$4,100.00)   \$18,358.00 (\$17,018.20)   \$146.73 (\$146.73)   \$2,170.08 (\$2,871.00)   \$1,250.00 (\$1,250.00)   \$1,916.72 (\$1,916.72)   \$1,137.40 (\$1,137.40)   \$26,770.00 (\$26,770.00)   \$26,770.00 (\$26,770.00)   \$564,328.70 (\$564,328.70)	\$1,817.77 (\$1,817.77) \$0.00   \$1,786.87 (\$1,786.87) (\$0.00)   \$8,117.29 (\$8,117.29) \$0.00   \$4,100.00 (\$4,100.00) \$0.00   \$18,358.00 (\$17,018.20) \$1,339.80   \$146.73 (\$146.73) \$0.00   \$2,170.08 (\$2,170.08) \$0.00   \$1,250.00 (\$1,250.00) \$0.00   \$1,916.72 (\$1,916.72) \$0.00   \$3,575.00 (\$3,575.00) \$0.00   \$26,770.00 (\$26,770.00) \$0.00   \$26,770.00 (\$26,770.00) \$0.00   \$26,770.00 (\$26,770.00) \$0.00

### 91003-0700000 - North Park - Lobby Remodel/Single Point of Entry

Karnak Developments, Inc	\$42,817.82	(\$42,817.82)	\$0.00	Construction Costs
Rachlin Partners, Inc.	\$2,745.00	(\$2,745.00)	\$0.00	Architect Fees
	\$45,562.82	(\$45,562.82)	\$0.00	Project Totals for 91003-0700000 - North Park - Lobby Remodel/Single Point of Entry

### 91003-0750000 - Bridgeport - Lobby Remodel - Single Point of Entry

				• •	
Karnak Developments, Inc	\$46,256.04	(\$46,256.04)	\$0.00	00 Construction Costs	

Encumbrances, Expenses and Current Liabilities, Fund 21.1 - RES 0000.0 (Measure EE - Series A) - Acquisition Fund (Fund 21.1:00000), Fund 21.1 - RES 90002.0 (Measure EE - Series A) - Acquisition Fund (Fund 21.1:98301), Fund 21.2 - RES 00000.0 (Measure EE - Series B) - Acquisition Fund (Fund 21.2:00000), Fund 21.2 - RES 90002.0 (Measure EE - Series B) - Acquisition Fund (Fund 21.2:00000), Fund 21.2 - RES 90002.0 (Measure EE - Series B) - Acquisition Fund (Fund 21.2:00000), Fund 21.2 - RES 90002.0 (Measure EE - Series B) - Acquisition Fund (Fund 21.2:90002), X21.1 - RES 08012.0 (CLOSED 14/15 YEAR) - Acquisition Fund (21.1 - RES 98012.0 (CLOSED 14/15 YEAR) - Acquisition Fund (RES 98012)), X21.1 - RES 98012.0 (CLOSED 14/15 YEAR) - Acquisition Fund (RES 98012)

VENDOR	ENCUMBRANCE	EXPENDITURE	BALANCE	DESCRIPTION
Rachlin Partners, Inc.	\$2,745.00	(\$2,745.00)	\$0.00	Architect Fees
	\$49,001.04	(\$49,001.04)	\$0.00	Project Totals for 91003-0750000 - Bridgeport - Lobby Remodel - Single Point of Entry

### 91004-0650000 - Plum Canyon - Parking Lot Control Gates

Carter Fence Company Inc.	\$8,450.00	(\$8,450.00)	\$0.00	Fencing Costs
	\$8,450.00	(\$8,450.00)	\$0.00	Project Totals for 91004-0650000 - Plum Canyon - Parking Lot Control Gates

### 91005-0250000 - Mountainview - Site Fencing

Magnum Fence And Security, Inc.	\$29,481.00	(\$29,481.00)	\$0.00	Fencing Costs
	\$29,481.00	(\$29,481.00)	\$0.00	Project Totals for 91005-0250000 - Mountainview - Site Fencing

### 91007-0200000 - Highlands - Single Point of Entry Fence

				-
Magnum Fence And Security, Inc.	\$10,797.00	(\$10,797.00)	\$0.00	Fencing Costs
	\$10,797.00	(\$10,797.00)	\$0.00	Project Totals for 91007-0200000 - Highlands - Single Point of Entry Fence

### 91007-0400000 - Santa Clarita - Single Point of Entry Fence

Magnum Fence And Security, Inc.	\$53,000.00	(\$53,000.00)	\$0.00	Fencing Costs
Newhall-Valencia Lock & Key	\$989.00	(\$989.00)	\$0.00	Security Costs
	\$53,989.00	(\$53,989.00)	\$0.00	Project Totals for 91007-0400000 - Santa Clarita - Single Point of Entry Fence

### 91007-0800000 - Tesoro - Single Point of Entry Fence

			-	•
Blinds & Shutters Of All Kinds, Inc.	\$3,356.63	(\$3,356.63)	\$0.00	Blinds and Shutters
Floor Connection, Inc.	\$21,883.41	(\$21,883.41)	\$0.00	Flooring Costs
Karnak Developments, Inc	\$79,744.05	(\$79,744.05)	\$0.00	Construction Costs
Mariscal Painting	\$1,450.00	(\$1,450.00)	\$0.00	Painting Costs
Office Depot	\$12,677.43	(\$11,926.90)	\$750.53	Materials and Supplies
Rachlin Partners, Inc.	\$0.00	\$0.00	\$0.00	Architect Fees
T. Figg Casework Installations	\$650.00	\$0.00	\$650.00	Construction Costs
The Nazerian Group	\$18,975.00	(\$18,975.00)	\$0.00	Construction Costs
Vertical V, Inc.	\$0.00	\$0.00	\$0.00	Blinds & Shutters
	\$138,736.52	(\$137,335.99)	\$1,400.53	Project Totals for 91007-0800000 - Tesoro - Single Point of Entry Fence

### 91009-0250000 - Mountainview - Communication System/PA

Convergeone	\$23,125.90	(\$23,125.90)	\$0.00	Technology Costs
	\$23,125.90	(\$23,125.90)	\$0.00	Project Totals for 91009-0250000 - Mountainview - Communication System/PA

### 91009-0500000 - Communication System/PA - Skyblue Mesa

Encumbrances, Expenses and Current Liabilities, Fund 21.1 - RES 0000.0 (Measure EE - Series A) - Acquisition Fund (Fund 21.1:00000), Fund 21.1 - RES 90002.0 (Measure EE - Series A) - Acquisition Fund (Fund 21.1:98301), Fund 21.2 - RES 00000.0 (Measure EE - Series B) - Acquisition Fund (Fund 21.2:00000), Fund 21.2 - RES 00000.0 (Measure EE - Series B) - Acquisition Fund (Fund 21.2:00000), Fund 21.2 - RES 90002.0 (Measure EE - Series B) - Acquisition Fund (Fund 21.2:00000), Fund 21.2 - RES 90002.0 (Measure EE - Series B) - Acquisition Fund (Fund 21.2:00000), Fund 21.2 - RES 90002.0 (Measure EE - Series B) - Acquisition Fund (Fund 21.2:90002), X21.1 - RES 08012.0 (CLOSED 14/15 YEAR) - Acquisition Fund (21.1 - RES 8012.0 (CLOSED 14/15 YEAR) - Acquisition Fund (RES 98011), X21.1 - RES 98012.0 (CLOSED 14/15 YEAR) - Acquisition Fund (RES 98012)

VENDOR	ENCUMBRANCE	EXPENDITURE	BALANCE	DESCRIPTION
Pacificom	\$1,989.38	(\$1,989.38)	\$0.00	Technology Costs
	\$1,989.38	(\$1,989.38)	\$0.00	Project Totals for 91009-0500000 - Communication System/PA - Skyblue Mesa

#### 91009-0550000 - Communication System/PA - James Foster

Convergeone	\$27,522.66	(\$27,522.66)	\$0.00	Technology Costs
Redrock Security & Cabling, Inc.	\$250.00	(\$250.00)	\$0.00	Security Door Locks
	\$27,772.66	(\$27,772.66)	\$0.00	Project Totals for 91009-0550000 - Communication System/PA - James Foster

### 92001-0000000 - District Office - Switch Replace/Connectivity (IT)

Allconnected Inc	\$375,700.17	(\$375,700.17)	\$0.00	Technology Costs
Bowie, Arneson, Wiles & Giannone	\$922.50	(\$922.50)	\$0.00	Legal/Auditors
	\$376,622.67	(\$376,622.67)	\$0.00	Project Totals for 92001-0000000 - District Office - Switch Replace/Connectivity (IT)

### 92001-0000007 - M & O - Switch Replace/Connectivity (IT)

Allconnected Inc	\$25,407.13	(\$25,407.13)	\$0.00	Technology Costs
	\$25,407.13	(\$25,407.13)	\$0.00	Project Totals for 92001-0000007 - M & O - Switch Replace/Connectivity (IT)

### 92001-0100000 - Cedarcreek - Switch Replace/Connectivity (IT)

Allconnected Inc	\$109,726.43	(\$109,726.43)	\$0.00	Technology Costs
	\$109,726.43	(\$109,726.43)	\$0.00	Project Totals for 92001-0100000 - Cedarcreek - Switch Replace/Connectivity (IT)

### 92001-0150000 - Emblem - Switch Replace/Connectivity (IT)

Allconnected Inc	\$180,339.20	(\$180,339.20)	\$0.00	Technology Costs
	\$180,339.20	(\$180,339.20)	\$0.00	Project Totals for 92001-0150000 - Emblem - Switch Replace/Connectivity (IT)

### 92001-0200000 - Highlands - Switch Replace/Connectivity (IT)

Allconnected Inc	\$137,451.23	(\$137,451.23)	\$0.00	Technology Costs
	\$137,451.23	(\$137,451.23)	\$0.00	Project Totals for 92001-0200000 - Highlands - Switch Replace/Connectivity (IT)

### 92001-0250000 - Mountainview - Switch Replace/Connectivity (IT)

Allconnected Inc	\$141,658.24	(\$141,658.24)	\$0.00	Technology Costs
	\$141,658.24	(\$141,658.24)	\$0.00	Project Totals for 92001-0250000 - Mountainview - Switch Replace/Connectivity (IT)

### 92001-0300000 - Rio Vista - Switch Replace/Connectivity (IT)

Allconnected Inc	\$126,299.79	(\$126,299.79)	\$0.00	Technology Costs
	\$126,299.79	(\$126,299.79)	\$0.00	Project Totals for 92001-0300000 - Rio Vista - Switch Replace/Connectivity (IT)

Encumbrances, Expenses and Current Liabilities, Fund 21.1 - RES 0000.0 (Measure EE - Series A) - Acquisition Fund (Fund 21.1:00000), Fund 21.1 - RES 90002.0 (Measure EE - Series A) - Acquisition Fund (Fund 21.1:98301), Fund 21.2 - RES 00000.0 (Measure EE - Series B) - Acquisition Fund (Fund 21.2:00000), Fund 21.2 - RES 00000.0 (Measure EE - Series B) - Acquisition Fund (Fund 21.2:00000), Fund 21.2 - RES 90002.0 (Measure EE - Series B) - Acquisition Fund (Fund 21.2:00000), Fund 21.2 - RES 90002.0 (Measure EE - Series B) - Acquisition Fund (Fund 21.2:00000), Fund 21.2 - RES 90002.0 (Measure EE - Series B) - Acquisition Fund (Fund 21.2:90002), X21.1 - RES 08012.0 (CLOSED 14/15 YEAR) - Acquisition Fund (21.1 - RES 8012.0 (CLOSED 14/15 YEAR) - Acquisition Fund (RES 98011), X21.1 - RES 98012.0 (CLOSED 14/15 YEAR) - Acquisition Fund (RES 98012)

(CLOSED)), X21	1.1 - NES 90011.0 (CEOSED 14/10	TLAN) - ACQUISILIO	111 unu (RES 30011), 1	X21.1 - RES 96012.0 (CLOSED 14/15 TEAR) - Acquisition Fund (RES 96012)			
VENDOR	ENCUMBRANCE	EXPENDITURE	BALANCE	DESCRIPTION			
92001-0350000 - Rosedell - Switch Replace/Connectivity (IT)							
Allconnected Inc	\$135,424.86	(\$135,424.86)	\$0.00	Technology Costs			
	\$135,424.86	(\$135,424.86)	\$0.00	Project Totals for 92001-0350000 - Rosedell - Switch Replace/Connectivity (IT)			
92001-0400000 - Santa Clarita - Switch Replace/Connectivity (IT)							
Allconnected Inc	\$108,816.84	(\$108,816.84)		Technology Costs			
	\$108,816.84	(\$108,816.84)	\$0.00	Project Totals for 92001-0400000 - Santa Clarita - Switch Replace/Connectivity (IT)			
				ch Replace/Connectivity (IT)			
Allconnected Inc	\$148,614.58	(\$148,614.58)		Technology Costs			
	\$148,614.58	(\$148,614.58)	\$0.00	Project Totals for 92001-0450000 - Charles Helmers - Switch Replace/Connectivity (IT)			
				h Replace/Connectivity (IT)			
Allconnected Inc	\$123,769.57	(\$123,769.57)	\$0.00				
	\$123,769.57	(\$123,769.57)	\$0.00	Project Totals for 92001-0500000 - Skyblue Mesa - Switch Replace/Connectivity (IT)			
	9200 <sup>,</sup>	1-0550000 - Jam	es Foster - Switcl	n Replace/Connectivity (IT)			
Allconnected Inc	\$127,834.20	(\$127,834.20)	\$0.00	Technology Costs			
	\$127,834.20	(\$127,834.20)	\$0.00	Project Totals for 92001-0550000 - James Foster - Switch Replace/Connectivity (IT)			
	9200 <sup>-</sup>	1-0650000 - Plun	n Canyon - Switcl	n Replace/Connectivity (IT)			
Allconnected Inc	\$128,118.97	(\$128,118.97)	\$0.00	Technology Costs			
	\$128,118.97	(\$128,118.97)	\$0.00	Project Totals for 92001-0650000 - Plum Canyon - Switch Replace/Connectivity (IT)			
92001-0700000 - North Park - Switch Replace/Connectivity (IT)							
Allconnected Inc	\$126,705.51	(\$126,705.51)	\$0.00	Technology Costs			
	\$126,705.51	(\$126,705.51)	\$0.00	Project Totals for 92001-0700000 - North Park - Switch Replace/Connectivity (IT)			
92001-0750000 - Bridgeport - Switch Replace/Connectivity (IT)							
	920	01-0750000 - Bri	dgeport - Switch	Replace/Connectivity (IT)			
Allconnected Inc	920 \$138,722.30	01-0750000 - Bri (\$138,722.30)	so.00				

### 92001-0800000 - Tesoro - Switch Replace/Connectivity (IT)

Allconnected Inc	\$122,148.93	(\$122,148.93)	\$0.00	Technology Costs
	\$122,148.93	(\$122,148.93)	\$0.00	Project Totals for 92001-0800000 - Tesoro - Switch Replace/Connectivity (IT)

Encumbrances, Expenses and Current Liabilities, Fund 21.1 - RES 0000.0 (Measure EE - Series A) - Acquisition Fund (Fund 21.1:00000), Fund 21.1 - RES 90002.0 (Measure EE - Series A) - Acquisition Fund (Fund 21.1:98301), Fund 21.2 - RES 00000.0 (Measure EE - Series B) - Acquisition Fund (Fund 21.2:00000), Fund 21.2 - RES 00000.0 (Measure EE - Series B) - Acquisition Fund (Fund 21.2:00000), Fund 21.2 - RES 90002.0 (Measure EE - Series B) - Acquisition Fund (Fund 21.2:00000), Fund 21.2 - RES 90002.0 (Measure EE - Series B) - Acquisition Fund (Fund 21.2:00000), Fund 21.2 - RES 90002.0 (Measure EE - Series B) - Acquisition Fund (Fund 21.2:90002), X21.1 - RES 08012.0 (CLOSED 14/15 YEAR) - Acquisition Fund (21.1 - RES 8012.0 (CLOSED 14/15 YEAR) - Acquisition Fund (RES 98011), X21.1 - RES 98012.0 (CLOSED 14/15 YEAR) - Acquisition Fund (RES 98012)

VENDOR	ENCUMBRANCE	EXPENDITURE	BALANCE	DESCRIPTION	
92001-0850000 - West Creek - Switch Replace/Connectivity (IT)					
Allconnected Inc	\$200,977.61	(\$200,977.61)	\$0.00	Technology Costs	
	\$200,977.61	(\$200,977.61)	\$0.00	Project Totals for 92001-0850000 - West Creek - Switch Replace/Connectivity (IT)	

### 92002-0200000 - Highlands - Site Drainage

Carter Fence Company Inc.	\$2,950.00	(\$2,950.00)	\$0.00	Fencing Costs
PSOMAS	\$20,225.00	(\$20,225.00)	\$0.00	Contracted Services
R.C. Becker & Son	\$108,896.25	(\$108,896.25)	\$0.00	Land Improvements
Signal Multimedia	\$947.48	(\$947.48)	\$0.00	Advertising
	\$133,018.73	(\$133,018.73)	\$0.00	Project Totals for 92002-0200000 - Highlands - Site Drainage

#### 92002-0450000 - Charles Helmers - Site Drainage

R.C. Becker & Son	\$57,805.54	(\$57,805.54)	(\$0.00)	Land Improvements
	\$57,805.54	(\$57,805.54)	(\$0.00)	Project Totals for 92002-0450000 - Charles Helmers - Site Drainage

#### 92004-0100000 - Cedarcreek - Survey Underground Utilities

PSOMAS	\$38,500.00	(\$38,500.00)	\$0.00	Contracted Services
	\$38,500.00	(\$38,500.00)	\$0.00	Project Totals for 92004-0100000 - Cedarcreek - Survey Underground Utilities

### 92006-0750000 - Bridgeport - HVAC EMS

American Building Automation, Inc.	\$71,653.00	(\$71,653.00)	\$0.00	HVAC
	\$71,653.00	(\$71,653.00)	\$0.00	Project Totals for 92006-0750000 - Bridgeport - HVAC EMS

### 92021-0000000 - District Office - Interactive Flat Panels

Bowie, Arneson, Wiles & Giannone	\$8,733.60	(\$8,733.60)	\$0.00	Legal/Auditors
CDW Government, Inc.	\$362.96	(\$362.96)	\$0.00	Technology Costs
Collaboration Solutions, Inc	\$1,526.00	(\$1,526.00)	\$0.00	Technology Costs
ELB US Inc.	\$22,049.42	(\$22,049.42)	\$0.00	Technology Costs
Signal Multimedia	\$1,422.00	(\$1,422.00)	\$0.00	Advertising
	\$34,093.98	(\$34,093.98)	\$0.00	Project Totals for 92021-0000000 - District Office - Interactive Flat Panels

### 92021-0100000 - Cedarcreek - Interactive Flat Panels

CDW Government, Inc.	\$604.95	(\$604.95)	\$0.00	Technology Costs
Collaboration Solutions, Inc	\$6,104.00	(\$6,104.00)	\$0.00	Technology Costs
ELB US Inc.	\$152,636.15	(\$152,636.15)	\$0.00	Technology Costs
	\$159,345.10	(\$159,345.10)	\$0.00	Project Totals for 92021-0100000 - Cedarcreek - Interactive Flat Panels

Encumbrances, Expenses and Current Liabilities, Fund 21.1 - RES 0000.0 (Measure EE - Series A) - Acquisition Fund (Fund 21.1:00000), Fund 21.1 - RES 90002.0 (Measure EE - Series A) - Acquisition Fund (Fund 21.1:98301), Fund 21.2 - RES 00000.0 (Measure EE - Series B) - Acquisition Fund (Fund 21.2:00000), Fund 21.2 - RES 00000.0 (Measure EE - Series B) - Acquisition Fund (Fund 21.2:00000), Fund 21.2 - RES 90002.0 (Measure EE - Series B) - Acquisition Fund (Fund 21.2:00000), Fund 21.2 - RES 90002.0 (Measure EE - Series B) - Acquisition Fund (Fund 21.2:00000), Fund 21.2 - RES 90002.0 (Measure EE - Series B) - Acquisition Fund (Fund 21.2:90002), X21.1 - RES 08012.0 (CLOSED 14/15 YEAR) - Acquisition Fund (21.1 - RES 8012.0 (CLOSED 14/15 YEAR) - Acquisition Fund (RES 98011), X21.1 - RES 98012.0 (CLOSED 14/15 YEAR) - Acquisition Fund (RES 98012)

VENDOR	ENCUMBRANCE	EXPENDITURE	BALANCE	DESCRIPTION
		92021-01500	00 - Emblem - Inte	eractive Flat Panels
CDW Government, Inc.	\$1,374.40	(\$1,374.40)	\$0.00	Technology Costs
Collaboration Solutions, Inc	\$10,376.80	(\$10,376.80)	\$0.00	Technology Costs
ELB US Inc.	\$265,829.00	(\$265,829.00)	\$0.00	Technology Costs
	\$277,580.20	(\$277,580.20)	\$0.00	Project Totals for 92021-0150000 - Emblem - Interactive Flat Panels

### 92021-0200000 - Highlands - Interactive Flat Panels

CDW Government, Inc.	\$574.70	(\$574.70)	\$0.00	Technology Costs
Collaboration Solutions, Inc	\$5,798.80	(\$5,798.80)	\$0.00	Technology Costs
ELB US Inc.	\$134,182.75	(\$134,182.75)	\$0.00	Technology Costs
	\$140,556.25	(\$140,556.25)	\$0.00	Project Totals for 92021-0200000 - Highlands - Interactive Flat Panels

#### 92021-0250000 - Mountainview - Interactive Flat Panels

CDW Government, Inc.	\$937.67	(\$937.67)	\$0.00	Technology Costs
Collaboration Solutions, Inc	\$9,461.20	(\$9,461.20)	\$0.00	Technology Costs
ELB US Inc.	\$249,421.75	(\$249,421.75)	\$0.00	Technology Costs
	\$259,820.62	(\$259,820.62)	\$0.00	Project Totals for 92021-0250000 - Mountainview - Interactive Flat Panels

### 92021-0300000 - Rio Vista - Interactive Flat Panels

CDW Government, Inc.	\$756.19	(\$756.19)	\$0.00	Technology Costs
Collaboration Solutions, Inc	\$7,630.00	(\$7,630.00)	\$0.00	Technology Costs
ELB US Inc.	\$181,881.00	(\$181,881.00)	\$0.00	Technology Costs
	\$190,267.19	(\$190,267.19)	\$0.00	Project Totals for 92021-0300000 - Rio Vista - Interactive Flat Panels

### 92021-0350000 - Rosedell - Interactive Flat Panels

CDW Government, Inc.	\$967.92	(\$967.92)	\$0.00	Technology Costs
Collaboration Solutions, Inc	\$9,766.40	(\$9,766.40)	\$0.00	Technology Costs
ELB US Inc.	\$239,485.53	(\$239,485.53)	\$0.00	Technology Costs
	\$250,219.85	(\$250,219.85)	\$0.00	Project Totals for 92021-0350000 - Rosedell - Interactive Flat Panels

### 92021-0400000 - Santa Clarita - Interactive Flat Panels

CDW Government, Inc.	\$695.69	(\$695.69)	\$0.00	Technology Costs
Collaboration Solutions, Inc	\$7,019.60	(\$7,019.60)	\$0.00	Technology Costs
ELB US Inc.	\$185,531.75	(\$185,531.75)	\$0.00	Technology Costs
	\$193,247.04	(\$193,247.04)	\$0.00	Project Totals for 92021-0400000 - Santa Clarita - Interactive Flat Panels

### 92021-0450000 - Charles Helmers - Interactive Flat Panels

Encumbrances, Expenses and Current Liabilities, Fund 21.1 - RES 0000.0 (Measure EE - Series A) - Acquisition Fund (Fund 21.1:00000), Fund 21.1 - RES 90002.0 (Measure EE - Series A) - Acquisition Fund (Fund 21.1:98301), Fund 21.2 - RES 00000.0 (Measure EE - Series B) - Acquisition Fund (Fund 21.2:00000), Fund 21.2 - RES 90002.0 (Measure EE - Series B) - Acquisition Fund (Fund 21.2:00000), Fund 21.2 - RES 90002.0 (Measure EE - Series B) - Acquisition Fund (Fund 21.2:00000), Fund 21.2 - RES 90002.0 (Measure EE - Series B) - Acquisition Fund (Fund 21.2:90002), X21.1 - RES 08012.0 (CLOSED 14/15 YEAR) - Acquisition Fund (21.1 - RES 98012.0 (CLOSED 14/15 YEAR) - Acquisition Fund (RES 98012)), X21.1 - RES 98012.0 (CLOSED 14/15 YEAR) - Acquisition Fund (RES 98012)

VENDOR	ENCUMBRANCE	EXPENDITURE	BALANCE	DESCRIPTION
CDW Government, Inc.	\$907.43	(\$907.43)	\$0.00	Technology Costs
Collaboration Solutions, Inc	\$9,156.00	(\$9,156.00)	\$0.00	Technology Costs
ELB US Inc.	\$229,678.00	(\$229,678.00)	\$0.00	Technology Costs
	\$239,741.43	(\$239,741.43)	\$0.00	Project Totals for 92021-0450000 - Charles Helmers - Interactive Flat Panels

### 92021-0500000 - Skyblue Mesa - Interactive Flat Panels

CDW Government, Inc.	\$756.19	(\$756.19)	\$0.00	Technology Costs
Collaboration Solutions, Inc	\$7,630.00	(\$7,630.00)	\$0.00	Technology Costs
ELB US Inc.	\$163,985.00	(\$163,985.00)	\$0.00	Technology Costs
	\$172,371.19	(\$172,371.19)	\$0.00	Project Totals for 92021-0500000 - Skyblue Mesa - Interactive Flat Panels

### 92021-0550000 - James Foster - Interactive Flat Panels

CDW Government, Inc.	\$725.94	(\$725.94)	\$0.00	Technology Costs
Collaboration Solutions, Inc	\$7,324.80	(\$7,324.80)	\$0.00	Technology Costs
ELB US Inc.	\$186,782.00	(\$186,782.00)	\$0.00	Technology Costs
	\$194,832.74	(\$194,832.74)	\$0.00	Project Totals for 92021-0550000 - James Foster - Interactive Flat Panels

### 92021-0650000 - Plum Canyon - Interactive Flat Panels

CDW Government, Inc.	\$786.44	(\$786.44)	\$0.00	Technology Costs
Collaboration Solutions, Inc	\$7,935.20	(\$7,935.20)	\$0.00	Technology Costs
ELB US Inc.	\$189,480.00	(\$189,480.00)	\$0.00	Technology Costs
	\$198,201.64	(\$198,201.64)	\$0.00	Project Totals for 92021-0650000 - Plum Canyon - Interactive Flat Panels

### 92021-0700000 - North Park - Interactive Flat Panels

CDW Government, Inc.	\$937.67	(\$937.67)	\$0.00	Technology Costs
Collaboration Solutions, Inc	\$9,461.20	(\$9,461.20)	\$0.00	Technology Costs
ELB US Inc.	\$222,079.00	(\$222,079.00)	\$0.00	Technology Costs
	\$232,477.87	(\$232,477.87)	\$0.00	Project Totals for 92021-0700000 - North Park - Interactive Flat Panels

### 92021-0750000 - Bridgeport - Interactive Flat Panels

CDW Government, Inc.	\$1,058.66	(\$1,058.66)	\$0.00	Technology Costs
Collaboration Solutions, Inc	\$10,682.00	(\$10,682.00)	\$0.00	Technology Costs
ELB US Inc.	\$259,915.76	(\$259,915.76)	\$0.00	Technology Costs
	\$271,656.42	(\$271,656.42)	\$0.00	Project Totals for 92021-0750000 - Bridgeport - Interactive Flat Panels

### 92021-0800000 - Tesoro - Interactive Flat Panels

CDW Government, Inc.	\$725.94	(\$725.94)	\$0.00	Technology Costs
	\$7.20104	(\$120104)	\$0.00	

Encumbrances, Expenses and Current Liabilities, Fund 21.1 - RES 0000.0 (Measure EE - Series A) - Acquisition Fund (Fund 21.1:00000), Fund 21.1 - RES 90002.0 (Measure EE - Series A) - Acquisition Fund (Fund 21.1:98301), Fund 21.2 - RES 00000.0 (Measure EE - Series B) - Acquisition Fund (Fund 21.2:00000), Fund 21.2 - RES 90002.0 (Measure EE - Series B) - Acquisition Fund (Fund 21.2:00000), Fund 21.2 - RES 90002.0 (Measure EE - Series B) - Acquisition Fund (Fund 21.2:00000), Fund 21.2 - RES 90002.0 (Measure EE - Series B) - Acquisition Fund (Fund 21.2:90002), X21.1 - RES 08012.0 (CLOSED 14/15 YEAR) - Acquisition Fund (21.1 - RES 98012.0 (CLOSED 14/15 YEAR) - Acquisition Fund (RES 98012)), X21.1 - RES 98012.0 (CLOSED 14/15 YEAR) - Acquisition Fund (RES 98012)

VENDOR	ENCUMBRANCE	EXPENDITURE	BALANCE	DESCRIPTION
Collaboration Solutions, Inc	\$7,324.80	(\$7,324.80)	\$0.00	Technology Costs
ELB US Inc.	\$182,081.00	(\$182,081.00)	\$0.00	Technology Costs
	\$190,131.74	(\$190,131.74)	\$0.00	Project Totals for 92021-0800000 - Tesoro - Interactive Flat Panels

### 92021-0850000 - West Creek - Interactive Flat Panels

CDW Government, Inc.	\$1,028.42	(\$1,028.42)	\$0.00	Technology Costs
Collaboration Solutions, Inc	\$10,376.80	(\$10,376.80)	\$0.00	Technology Costs
ELB US Inc.	\$284,220.00	(\$284,220.00)	\$0.00	Technology Costs
	\$295,625.22	(\$295,625.22)	\$0.00	Project Totals for 92021-0850000 - West Creek - Interactive Flat Panels

### 92022-0000000 - District Office New Servers & Power Upgrade for IT

Sigmanet, Inc	\$216,159.39	(\$216,159.39)	\$0.00	Technology Costs
	\$216,159.39	(\$216,159.39)	\$0.00	Project Totals for 92022-0000000 - District Office New Servers & Power Upgrade for IT

#### 93001-0000000 - HVAC Zone Upgrade for District Office 2nd Floor

Pacific Mechanical Service, Inc.	\$10,850.00	(\$10,850.00)	\$0.00	HVAC
	\$10,850.00	(\$10,850.00)	\$0.00	Project Totals for 93001-0000000 - HVAC Zone Upgrade for District Office 2nd Floor

### 93006-0200000 - Highlands - New Flex Classroom

	0					
ARC Document Solutions, Llc	\$254.73	(\$254.73)	\$0.00	Contracted Services		
California Geological Survey	\$3,600.00	(\$3,600.00)	\$0.00	Other Construction Costs		
Division Of The State Architect	\$9,110.00	(\$9,110.00)	\$0.00	Plan Check Fees		
Fire Ace Inc	\$175.00	(\$175.00)	\$0.00	Fire Protection		
HMC Architects, Inc	\$21,060.00	(\$10,357.88)	\$10,702.12	Architect Fees		
Koury Engineering & Testing	\$10,600.00	(\$10,600.00)	\$0.00	Testing & Surveys		
Placeworks, Inc.	\$5,077.00	(\$5,077.00)	\$0.00	CEQA Consultant		
PSOMAS	\$38,500.00	(\$38,500.00)	\$0.00	Contracted Services		
	\$88,376.73	(\$77,674.61)	\$10,702.12	Project Totals for 93006-0200000 - Highlands - New Flex Classroom		

### 93006-0250000 - Mountainview - New Flex Classroom

Gonzalez Goodale Architects	\$21,060.00	(\$1,518.75)	\$19,541.25	Architect Fees
Koury Engineering & Testing	\$10,600.00	\$0.00	\$10,600.00	Testing & Surveys
Placeworks, Inc.	\$5,077.00	(\$5,077.00)	\$0.00	CEQA Consultant
PSOMAS	\$42,000.00	(\$42,000.00)	\$0.00	Contracted Services
	\$78,737.00	(\$48,595.75)	\$30,141.25	Project Totals for 93006-0250000 - Mountainview - New Flex Classroom

### 93006-0300000 - Rio Vista - New Flex Classroom

Encumbrances, Expenses and Current Liabilities, Fund 21.1 - RES 0000.0 (Measure EE - Series A) - Acquisition Fund (Fund 21.1:00000), Fund 21.1 - RES 90002.0 (Measure EE - Series A) - Acquisition Fund (Fund 21.1:98301), Fund 21.2 - RES 00000.0 (Measure EE - Series B) - Acquisition Fund (Fund 21.2:00000), Fund 21.2 - RES 90002.0 (Measure EE - Series B) - Acquisition Fund (Fund 21.2:00000), Fund 21.2 - RES 90002.0 (Measure EE - Series B) - Acquisition Fund (Fund 21.2:00000), Fund 21.2 - RES 90002.0 (Measure EE - Series B) - Acquisition Fund (Fund 21.2:90002), X21.1 - RES 08012.0 (CLOSED 14/15 YEAR) - Acquisition Fund (21.1 - RES 98012.0 (CLOSED 14/15 YEAR) - Acquisition Fund (RES 98012)), X21.1 - RES 98012.0 (CLOSED 14/15 YEAR) - Acquisition Fund (RES 98012)

VENDOR	ENCUMBRANCE	EXPENDITURE	BALANCE	DESCRIPTION
PSOMAS	\$42,000.00	(\$42,000.00)	\$0.00	Contracted Services
	\$42,000.00	(\$42,000.00)	\$0.00	Project Totals for 93006-0300000 - Rio Vista - New Flex Classroom

### 93006-0350000 - Rosedell - New Flex Classroom

ARC Document Solutions, Llc	\$91.37	(\$91.37)	\$0.00	Contracted Services
HMC Architects, Inc	\$303.75	(\$303.75)	\$0.00	Architect Fees
PSOMAS	\$38,500.00	(\$38,500.00)	\$0.00	Contracted Services
	\$38,895.12	(\$38,895.12)	\$0.00	Project Totals for 93006-0350000 - Rosedell - New Flex Classroom

### 93006-0400000 - Santa Clarita - New Flex Classroom

Gonzalez Goodale Architects	\$21,060.00	(\$1,518.75)	\$19,541.25	Architect Fees
Koury Engineering & Testing	\$7,733.34	\$0.00	\$7,733.34	Testing & Surveys
Placeworks, Inc.	\$3,048.50	(\$3,048.50)	\$0.00	CEQA Consultant
PSOMAS	\$38,500.00	(\$38,500.00)	\$0.00	Contracted Services
Verde Design	\$0.00	\$0.00	\$0.00	Landscape Designer
	\$70,341.84	(\$43,067.25)	\$27,274.59	Project Totals for 93006-0400000 - Santa Clarita - New Flex Classroom

### 93006-0450000 - Charles Helmers - New Flex Classroom

PSOMAS	\$39,000.00	(\$39,000.00)	\$0.00	Contracted Services
	\$39,000.00	(\$39,000.00)	\$0.00	Project Totals for 93006-0450000 - Charles Helmers - New Flex Classroom

### 93006-0500000 - Skyblue Mesa - New Flex Classroom

PSOMAS	\$35,500.00	(\$35,500.00)	\$0.00	Contracted Services
	\$35,500.00	(\$35,500.00)	\$0.00	Project Totals for 93006-0500000 - Skyblue Mesa - New Flex Classroom

#### 93006-0700000 - North Park - New Flex Classroom

PSOMAS	\$42,000.00	(\$42,000.00)	\$0.00	Contracted Services
	\$42,000.00	(\$42,000.00)	\$0.00	Project Totals for 93006-0700000 - North Park - New Flex Classroom

### 93006-0750000 - Bridgeport - New Flex Classroom

PSOMAS	\$39,000.00	(\$39,000.00)	\$0.00	Contracted Services
	\$39,000.00	(\$39,000.00)	\$0.00	Project Totals for 93006-0750000 - Bridgeport - New Flex Classroom

### 93006-0800000 - Tesoro - New Flex Classroom

PSOMAS	\$36,000.00	(\$36,000.00)	\$0.00	Contracted Services
	\$36,000.00	(\$36,000.00)	\$0.00	Project Totals for 93006-0800000 - Tesoro - New Flex Classroom

Encumbrances, Expenses and Current Liabilities, Fund 21.1 - RES 0000.0 (Measure EE - Series A) - Acquisition Fund (Fund 21.1:00000), Fund 21.1 - RES 90002.0 (Measure EE - Series A) - Acquisition Fund (Fund 21.1:98301), Fund 21.2 - RES 00000.0 (Measure EE - Series B) - Acquisition Fund (Fund 21.2:00000), Fund 21.2 - RES 00000.0 (Measure EE - Series B) - Acquisition Fund (Fund 21.2:00000), Fund 21.2 - RES 90002.0 (Measure EE - Series B) - Acquisition Fund (Fund 21.2:00000), Fund 21.2 - RES 90002.0 (Measure EE - Series B) - Acquisition Fund (Fund 21.2:00002), X21.1 - RES 08012.0 (CLOSED 14/15 YEAR) - Acquisition Fund (21.1 - RES 98012.0 (CLOSED 14/15 YEAR) - Acquisition Fund (RES 98012) (CLOSED 14/15 YEAR) - Acquisition Fund (RES 98012)

VENDOR	ENCUMBRANCE	EXPENDITURE	BALANCE	DESCRIPTION
	93	3009-0070000 - Ma	intenance & Opera	ations - Roof Replacement
Affordable Inspections	\$975.00	(\$975.00)	\$0.00	Inspection Costs
National Roofing Consultants, Inc.	\$5,450.00	(\$5,450.00)	\$0.00	Roofing Consultants
Rey-Crest Construction	\$94,100.00	(\$94,100.00)	\$0.00	Roofing & Waterproofing Installer
	\$100,525.00	(\$100,525.00)	\$0.00	Project Totals for 93009-0070000 - Maintenance & Operations - Roof Replacement

#### 93009-0250000 - Mountainview - Roof Replacement

Affordable Inspections	\$9,405.00	(\$8,550.00)	\$855.00	Inspection Costs
ARC Document Solutions, Llc	\$22.94	(\$22.94)	\$0.00	Contracted Services
Golden State Labor	\$1,029.00	(\$1,029.00)	\$0.00	Contracted Services
National Roofing Consultants, Inc.	\$19,700.00	\$0.00	\$19,700.00	Roofing Consultants
Pacific Single Ply Inc.	\$1,092,421.00	\$0.00	\$1,092,421.00	Roofing Contractor
Signal Multimedia	\$2,785.40	(\$2,785.40)	\$0.00	Advertising
	\$1,125,363.34	(\$12,387.34)	\$1,112,976.00	Project Totals for 93009-0250000 - Mountainview - Roof Replacement

### 93013-0450000 - Charles Helmers - Upper/Lower Pods Flooring

Floor Connection, Inc.	\$28,217.40	(\$28,217.40)	\$0.00	Flooring Costs
Reliable Floor Covering, Inc.	\$27,282.00	(\$27,282.00)	\$0.00	Flooring Costs
	\$55,499.40	(\$55,499.40)	\$0.00	Project Totals for 93013-0450000 - Charles Helmers - Upper/Lower Pods Flooring

### 93013-0750000 - Bridgeport - Building A Flooring

Floor Connection, Inc.	\$67,037.77	(\$67,037.77)	\$0.00	Flooring Costs
Reliable Floor Covering, Inc.	\$47,292.00	(\$47,292.00)	\$0.00	Flooring Costs
	\$114,329.77	(\$114,329.77)	\$0.00	Project Totals for 93013-0750000 - Bridgeport - Building A Flooring

#### 93015-0550000 - James Foster - Interior/Exterior Paint

Mariscal Painting	\$54,600.00	\$0.00	\$54,600.00	Painting Costs
	\$54,600.00	\$0.00	\$54,600.00	Project Totals for 93015-0550000 - James Foster - Interior/Exterior Paint

### 93031-0250000 - Mountainview - Replace Exterior Door Locks & Hardw

Dan Lyman Construction	\$102,500.00	(\$102,500.00)	\$0.00	Door and Door Lock Installer
	\$102,500.00	(\$102,500.00)	\$0.00	Project Totals for 93031-0250000 - Mountainview - Replace Exterior Door Locks & Hardw

### 93035-0350000 - Rosedell - Classroom Building Addition

HMC Architects, Inc	\$333,268.00	\$0.00	\$333,268.00	Architect Fees
	\$333,268.00	\$0.00	\$333,268.00	Project Totals for 93035-0350000 - Rosedell - Classroom Building Addition

Encumbrances, Expenses and Current Liabilities, Fund 21.1 - RES 0000.0 (Measure EE - Series A) - Acquisition Fund (Fund 21.1:00000), Fund 21.1 - RES 90002.0 (Measure EE - Series A) - Acquisition Fund (Fund 21.1:98301), Fund 21.2 - RES 00000.0 (Measure EE - Series B) - Acquisition Fund (Fund 21.2:00000), Fund 21.2 - RES 00000.0 (Measure EE - Series B) - Acquisition Fund (Fund 21.2:00000), Fund 21.2 - RES 90002.0 (Measure EE - Series B) - Acquisition Fund (Fund 21.2:00000), Fund 21.2 - RES 90002.0 (Measure EE - Series B) - Acquisition Fund (Fund 21.2:00000), Fund 21.2 - RES 90002.0 (Measure EE - Series B) - Acquisition Fund (Fund 21.2:90002), X21.1 - RES 08012.0 (CLOSED 14/15 YEAR) - Acquisition Fund (21.1 - RES 8012.0 (CLOSED 14/15 YEAR) - Acquisition Fund (RES 98011), X21.1 - RES 98012.0 (CLOSED 14/15 YEAR) - Acquisition Fund (RES 98012)

VENDOR	ENCUMBRANCE	EXPENDITURE	BALANCE	DESCRIPTION
	93	035-0450000 - Cha	arles Helmers - Cla	assroom Building Addition
ARC Document Solutions, Llc	\$245.28	(\$245.28)	\$0.00	Contracted Services
SGH Architects	\$412,503.52	(\$7,932.76)	\$404,570.76	Architect Fees
	\$412,748.80	(\$8,178.04)	\$404,570.76	Project Totals for 93035-0450000 - Charles Helmers - Classroom Building Addition

### 93038-0100000 - Cedarcreek - New Multipurpose Building

eek - New Multipurpose Building
-

### 98301-0000000 - Charles Helmers - HVAC/Roof/Fire Alarm

Balfour Beatty Construction	\$3,406,300.41	(\$3,406,300.41)	\$0.00	Construction Costs
Bowie, Arneson, Wiles & Giannone	\$13,497.75	(\$13,497.75)	\$0.00	Legal/Auditors
Ca Department Of Education	\$1,680.00	(\$1,680.00)	\$0.00	Plan Check Fees
Carmichael-Kemp	\$272,236.11	(\$272,236.11)	\$0.00	Architect Fees
Division Of The State Architect	\$27,895.80	(\$27,895.80)	\$0.00	Plan Check Fees
Machado Environmental	\$0.00	\$0.00	\$0.00	Environmental Costs
McCarthy Inspection Services, Inc	\$82,041.33	(\$82,041.33)	(\$0.00)	DSA Inspector
Nv5 West, Inc	\$5,168.50	(\$5,168.50)	\$0.00	Other Construction Costs
Office Depot	\$0.00	\$0.00	\$0.00	Materials and Supplies
Reliable Floor Covering, Inc.	\$0.00	\$0.00	\$0.00	Flooring Costs
Santa Clarita Valley School Food Service	\$0.00	\$0.00	\$0.00	Contracted Services
	\$3,808,819.90	(\$3,808,819.90)	\$0.00	Project Totals for 98301-0000000 - Charles Helmers - HVAC/Roof/Fire Alarm

### Salaries & Benefits - Measure EE Staff

CALPERS	\$32,964.73	(\$32,964.73)	\$0.00	District Support Costs
Keenan & Associates	\$349.92	(\$349.92)	\$0.00	District Support Costs
Metropolitan Life Ins. Co.	\$434.73	(\$434.73)	\$0.00	District Support Costs
SIRMA III	\$12,833.45	(\$12,833.45)	\$0.00	District Support Costs
Standard Insurance Co	\$2,949.40	(\$2,949.40)	\$0.00	District Support Costs

Encumbrances, Expenses and Current Liabilities, Fund 21.1 - RES 0000.0 (Measure EE - Series A) - Acquisition Fund (Fund 21.1:00000), Fund 21.1 - RES 90002.0 (Measure EE - Series A) - Acquisition Fund (Fund 21.1:98301), Fund 21.2 - RES 00000.0 (Measure EE - Series B) - Acquisition Fund (Fund 21.2:00000), Fund 21.2 - RES 90002.0 (Measure EE - Series B) - Acquisition Fund (Fund 21.2:00000), Fund 21.2 - RES 90002.0 (Measure EE - Series B) - Acquisition Fund (Fund 21.2:00000), Fund 21.2 - RES 90002.0 (Measure EE - Series B) - Acquisition Fund (Fund 21.2:90002), X21.1 - RES 08012.0 (CLOSED 14/15 YEAR) - Acquisition Fund (21.1 - RES 98012.0 (CLOSED 14/15 YEAR) - Acquisition Fund (RES 98012)), X21.1 - RES 98012.0 (CLOSED 14/15 YEAR) - Acquisition Fund (RES 98012)

VENDOR	ENCUMBRANCE	EXPENDITURE	BALANCE	DESCRIPTION
State of California	\$112.96	(\$112.96)	\$0.00	District Support Costs
S.U.S.D.	\$949,400.04	(\$949,400.04)	\$0.00	District Support Costs
	\$999,045.23	(\$999,045.23)	\$0.00	Project Totals for Salaries & Benefits - Measure EE Staff

[	\$18,444,806.09	(\$16,128,491.53)	\$2,316,314.56	District Grand Totals for Saugus Union School District (for selected data)
	+,	(+,,	+-,,	(