SAUGUS UNION SCHOOL DISTRICT

2014 General Obligation Bond Authorization

Measure EE









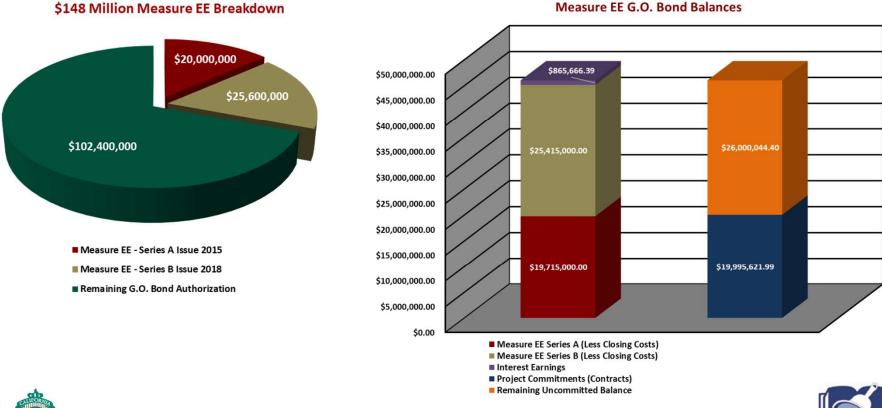
Committee Members:

Robert Aholt, Patricia Conwell, Lisa Eichman, John Estrada, Jason Warren Gibbs, Paul Lin, Collin Schoenfeld, Paul Travis, Judy Umeck Citizen's Oversight Committee Report

September 12, 2019

Measure EE Overview

On November 4, 2014, the voters of the Saugus Union School District (the "District") authorized Measure EE under the Proposition 39 statutes. Measure EE authorized the issuance of \$148 million in General Obligation Bonds (the "Bonds"). The proceeds of the Bonds are intended to be used to improve District schools by upgrading instructional classrooms, improving school safety and security, repairing/replacing deteriorated roofs, lighting and electrical systems where needed.





Priority School Project Budget Estimates & Commitments

		ONGOING	PROJECTS			
No.	Project #	District Project Name	Budget Estimate	Commitments Encumbrance	Expenditures	Remaining Commitments Balance
1	Future Projects	Future Projects	4,580,620.85	0.00	0.00	0.00
2	00000	Bond Project Support (FY 19/20)	175,000.00	43,195.52	0.00	43,195.52
3	90002	State New Const. & Mod. Eligibility	100,000.00	100,000.00	(71,637.50)	28,362.50
4	90005	Window Tint (Helmers)	3,000.00	1,092.36	(1,092.36)	0.00
5	91001	Security System Upgrade - Exterior Door Locks (MV,SC,PC,CH)	369,726.00	595,830.54	(573,396.06)	22,434.48
6	91004	Parking Lot Control Gates (James Foster)	90,272.00	0.00	0.00	0.00
7	91005	Site Fencing (Rio Vista)	531,960.00	864.30	(864.30)	0.00
8	91006	Fire Alarm Replacement (Santa Clarita)	168,895.00	41,670.72	0.00	41,670.72
9	93002	Activity & Turf Areas (Foster, North Park)	277,760.00	157,319.91	0.00	157,319.91
10	93003	Asphalt Concrete Pavement - Play Courts (BP,HE,MV,RV,SC)	2,691,792.00	163,084.00	0.00	163,084.00
11	93004	Shade Structure (Bridgeport)	144,150.00	173,168.08	(156,123.08)	17,045.00
12	93006	New Stand Alone Flex Classroom (9 Sites)	2,511,000.00	1,068,188.77	(425,208.27)	642,980.50
13	93008	Asphalt Concrete Pavement - Parking Lots (Helmers, Mountainview, Rio Vista)	1,327,618.00	47,876.00	0.00	47,876.00
14	93009	Roof Replacement (Mountainview)	1,366,110.00	1,127,642.84	(204,681.84)	922,961.00
15	93013	Flooring Projects (North Park, Santa Clarita, Skyblue Mesa)	130,000.00	116,996.59	0.00	116,996.59
16	93015	Interior/Exterior Painting (M&O, Santa Clarita, Skyblue Mesa)	115,000.00	108,600.00	0.00	108,600.00
17	93033	Vinyl Wall Fabric Replacement (North Park)	30,000.00	27,533.00	(8,763.51)	18,769.49
18	93035	Classroom Building Addition (Rosedell, Helmers)	11,327,400.00	784,911.92	(47,073.16)	737,838.76
19	93038	New Multipurpose Building (Cedarcreek)	3,682,800.00	330,751.29	(217,230.05)	113,521.24
20	Salaries & Benefits	Measure EE Staff (FY 19/20)	400,000.00	0.00	0.00	0.00
21	COMPLETE	**COMPLETED PROJECTS	\$15,106,896.15	\$15,106,896.15	(\$14,994,257.30)	\$112,638.85
		*** GRAND TOTALS (SERIES A & SERIES B):	\$45,130,000.00	<u>\$19,995,621.99</u>	(\$16,700,327.43)	\$3,295,294.56

^{*} All records per District data as of 06/30/2019





^{**} Completed projects detailed starting on Page 25

^{***} Does not include interest earned

Project updates

Project Update Since Last COC Meeting on May 23, 2019

Roof Replacement – Mountainview

Description of Projects

The roof on the buildings at Mountainview are constantly being repaired and are in dire need of replacement. Per the Master Plan the roofs are to be replaced. The scope of the work includes removal and replacement of all existing roofing material, flashing and roof hatches. This project is being done in phases. Phase I was completed during Spring Break. Remaining work will be done during Summer 2019.

Project Start Date: March 2019
Project Completion Date: October 2019

Mountainview Roof Replacement – During Construction











Roof Replacement – Mountainview

Mountainview Roof Replacement – After







Classroom Building Addition - Rosedell

Description of Projects

The District hired HMC Architects to design and engineer the site for a new 2-story classroom building, including a flex classroom. The scope of the building will include classrooms, break out spaces, restrooms, storage and an outdoor learning area.

Construction to commence in 2022-2023.

Pictures will be provided as substantial progress is made





Fencing Project - Rio Vista

Description of Projects

The current back chain link fence at Rio Vista Elementary School is 4'-0" high. For safety and security, the qualified bidder will remove the existing 4'-0" high fence and install a new black vinyl wrapped 8'-0" high fence.

Project Start Date: July 2019
Project Completion Date: August 2019

Rio Vista Fencing - During










Window Tint - Helmers


Description of Projects

To increase security, whiteout tint was added to the lower portion of the windows in the MPR.

Project Start Date: June 2019
Project Completion Date: July 2019

Helmers Window Tint - After











Fire Alarm Replacement - Santa Clarita

Description of Projects

The fire alarm at Santa Clarita is old and in need of replacement. Gonzales Goodale Architects will engineer the replacement of the entire campus-wide fire alarm system bringing it up to the current code. The system will cover the permanent buildings, portables and the CDP building.

Project Start Date: April 2019
Project Completion Date: August 2021

Pictures will be provided as substantial progress is made





Activity & Turf Areas – James Foster

Description of Projects

The existing play equipment at the kindergarten yard at James Foster Elementary School is on top of partial sand and rubberized mat surface. The mat surface is beyond its life expectancy and is in need of replacement.

Project Start Date: May 2019
Project Completion Date: August 2019

James Foster Activity & Turf Areas - During Construction







Activity & Turf Areas - North Park

Description of Projects

The play equipment and surfacing at the kindergarten yard at North Park Elementary School is old and needs to be replaced to meet current code.

Project Start Date: June 2019
Project Completion Date: August 2019

North Park Activity & Turf Areas - After









Asphalt Pavement - Play Courts - Bridgeport, Helmers, Mountainview, Rio Vista, Santa Clarita

Description of Projects

Patch, infill large cracks, slurry coat, and repaint the asphalt hardcourts at Bridgeport, Helmers, Mountainview, Rio Vista and Santa Clarita

Project Start Date: June 2019
Project Completion Date: August 2019

Rio Vista Asphalt Pavement Play Courts - After









Asphalt Pavement - Parking Lots - Helmers, Mountainview, Rio Vista

Description of Projects

Patch, infill large cracks, slurry coat, and restripe the asphalt parking lots at Helmers, Mountainview and Rio Vista

Project Start Date: June 2019
Project Completion Date: August 2019

Rio Vista Asphalt Pavement Parking Lot - During







Flooring Projects - Bridgeport, North Park, Santa Clarita, Skyblue Mesa

Description of Projects

Bridgeport: Remove and replace the flooring, base and walk off mats in two kindergarten rooms and the MPR.

North Park & Santa Clarita: Remove and replace the flooring, base and walk off mats in the MPR.

Skyblue Mesa: Remove and replace carpet in rooms 1, 2, 3, 4, 5, 6, upper pod, offices, workroom, 8, 9, 10, middle

pod, 13, 14, 15, 16, lower pods, including teacher's rooms in pods. Remove VCT tile and install entry carpet tiles in room 30-38. Install subfloor with cement based patch for plank flooring and

rubber base in nurse's office.

Project Start Date: June 2019
Project Completion Date: August 2019

Santa Clarita MPR Flooring - Before










Flooring Projects - Bridgeport, North Park, Santa Clarita, Skyblue Mesa

Skyblue Mesa Flooring Project







After







Painting Projects - Maintenance & Operations, Santa Clarita, Skyblue Mesa

Description of Projects

M & O: The paint on the exterior trim and doors at the Maintenance and Operations Building is fading and pealing. The contractor will be

painting the exterior the new district standard color.

Santa Clarita: The interior of the multi-purpose building at Santa Clarita Elementary School is in need of painting. The Contractors will be

painting the interior walls, window frames, and doors of the MPR and portables classrooms 16-25.

Skyblue Mesa: The paint in the rooms and the administration offices at Skyblue Mesa have not been re-painted for over 20 years. Prep and

paint, two coats on doors, door trim (interior & exterior), interior walls of lower pods, middle pods, upper pods, offices, MPR

building, and front office in Building C.

Project Start Date: May 2019
Project Completion Date: July 2019

Skyblue Mesa Painting Project

Before











Vinyl Wall Fabric Replacement - North Park

Description of Projects

The wallpaper in the MPR is ripped in many places and peeling off the walls. The contractor will remove the old wallpaper and install new micro-vented the wallpaper to improve appearance.

Project Start Date: June 2019
Project Completion Date: July 2019

North Park Vinyl Wall Fabric Replacement - During







Shade Structure - Bridgeport

Description of Projects

The Bridgeport quad has irrigation and drainage issues. The quad has been redesigned to fix these issues as well as install outdoor learning areas, and a sensory garden for the Special Education program. The first phase is the install of two (2) new shade structures. Shade Structure, Inc provided and installed two 30' x 30' shade structures in the quad area.

Project Start Date: October 2018
Project Completion Date: June 2019

Bridgeport Shade Structure - During









Ongoing Projects

Ongoing Measure EE Projects





	WINDOW TINT PROJECTS							
No. Project Number District School Campus Name Budget Estimate Project Commitments Remaining					Remaining Budget			
1	90005-0450000	Charles Helmers - Window Tent	\$3,000.00	\$1,092.36	\$1,907.64			
		TOTAL:	<u>\$3,000.00</u>	<u>\$1,092.36</u>	<u>\$1,907.64</u>			

	SECURITY SYSTEM UPGRADE/EXTERIOR DOOR LOCKS PROJECTS							
No.	Project Number	District School Campus Name	Budget Estimate	Project Commitments	Remaining Budget			
1	91001-0250000	Mountainview - Security System Upgrade - Exterior Door Locks	165,630.00	578,999.52	(420,209.80)			
2	91001-0400000	Santa Clarita - Security System Upgrade - Exterior Door Locks	64,170.00	5,613.78	58,556.22			
3	91001-0450000	Charles Helmers - Security System Upgrade - Exterior Door Locks	49,910.00	5,608.62	44,301.38			
4	91001-0650000	Plum Canyon - Security System Upgrade - Exterior Door Locks	90,016.00	5,608.62	90,016.00			
		TOTAL:	<u>\$369,726.00</u>	<u>\$595,830.54</u>	<u>-\$227,336.20</u>			

	PARKING LOT CONTROL GATE PROJECTS						
No.	Project Number	District School Campus Name	Budget Estimate	Project Commitments	Remaining Budget		
1	91004-0550000	James Foster - Parking Lot Control Gates	\$90,272.00	\$0.00	\$90,272.00		
		TOTAL:	<u>\$90,272.00</u>	<u>\$0.00</u>	<u>\$90,272.00</u>		

	SITE FENCING PROJECTS						
No.	Project Number	District School Campus Name	Budget Estimate	Project Commitments	Remaining Budget		
1	91005-0300000	Rio Vista - Site Fencing	531,960.00	864.30	531,095.70		
		TOTAL:	<u>\$531,960.00</u>	<u>\$864.30</u>	<u>\$531,095.70</u>		

^{*}Per District Data as of 06/30/2019





	FIRE ALARM REPLACEMENT PROJECTS							
No.	Project Number	District School Campus Name	Budget Estimate	Project Commitments	Remaining Budget			
1	91006-0400000	Santa Clarita - Fire Alarm Replacement	168,895.00	41,670.72	127,224.28			
	TOTAL: \$168,895.00 \$41,670.72 \$127							

	ACTIVITY & TURF AREA PROJECTS						
No.	Project Number	District School Campus Name	Budget Estimate	Project Commitments	Remaining Budget		
1	93002-0550000	James Foster - Activity & Turf Areas	138,880.00	47,314.08	91,565.92		
1	93002-0700000	North Park - Activity & Turf Areas	138,880.00	110,005.83	28,874.17		
		TOTAL:	<u>\$277,760.00</u>	<u>\$157,319.91</u>	<u>\$120,440.09</u>		

	ASPHALT CONCRETE PAVEMENT - PLAY COURTS PROJECTS						
No.	Project Number	District School Campus Name	Budget Estimate	Project Commitments	Remaining Budget		
1	93003-0750000	Bridgeport - Asphalt/Concrete Pavement - Play Courts	672,948.00	18,500.00	654,448.00		
2	93003-0450000	Charles Helmers - Asphalt/Concrete Pavement - Play Courts	332,320.00	13,665.00	318,655.00		
3	93003-0250000	Mountainview - Asphalt/Concrete Pavement - Play Courts	498,480.00	16,664.00	481,816.00		
4	93003-0300000	Rio Vista - Asphalt/Concrete Pavement - Play Courts	456,940.00	20,655.00	436,285.00		
5	93003-0400000	Santa Clarita - Asphalt/Concrete Pavement - Play Courts	731,104.00	93,600.00	637,504.00		
		TOTAL:	<u>\$2,691,792.00</u>	<u>\$163,084.00</u>	<u>\$2,528,708.00</u>		

	SHADE STRUCTURE PROJECTS						
No. Project Number District School Campus Name Budget Estimate Project Commitments Remain					Remaining Budget		
1	93004-0750000	Bridgeport - Shade Structure	144,150.00	173,168.08	(29,018.08)		
		TOTAL:	<u>\$144,150.00</u>	<u>\$173,168.08</u>	<u>(\$29,018.08)</u>		

^{*}Per District Data as of 06/30/2019





	New Stand Alone Flex Classroom						
No.	District Project Number	District School Campus Name	Budget Estimate	Project Commitments	Remaining Budget		
1	93006-0200000	Highlands - New Stand Alone Flex Classroom	279,000.00	685,609.93	(406,609.93)		
2	93006-0250000	Mountainview - New Stand Alone Flex Classroom	279,000.00	78,737.00	200,263.00		
3	93006-0300000	Rio Vista - New Stand Alone Flex Classroom	279,000.00	42,000.00	237,000.00		
4	93006-0400000	Santa Clarita - New Stand Alone Flex Classroom	279,000.00	70,341.84	208,658.16		
5	93006-0450000	Charles Helmers - New Stand Alone Flex Classroom	279,000.00	39,000.00	240,000.00		
6	93006-0500000	Skyblue Mesa - New Stand Alone Flex Classroom	279,000.00	35,500.00	243,500.00		
7	93006-0700000	North Park - New Stand Alone Flex Classroom	279,000.00	42,000.00	237,000.00		
8	93006-0750000	Bridgeport - New Stand Alone Flex Classroom	279,000.00	39,000.00	240,000.00		
9	93006-0800000	Tesoro - New Stand Alone Flex Classroom	279,000.00	36,000.00	243,000.00		
		TOTAL:	2,511,000.00	<u>1,068,188.77</u>	<u>1,442,811.23</u>		

^{*} All records per District data as of 06/30/2019





	ASPHALT CONCRETE PAVEMENT - PARKING LOT PROJECTS						
No.	Project Number	District School Campus Name	Budget Estimate	Project Commitments	Remaining Budget		
1	93008-0450000	Charles Helmers - Asphalt/Concrete Pavement - Parking Lot	199,392.00	9,110.00	190,282.00		
2	93008-0250000	Mountainview - Asphalt/Concrete Pavement - Parking Lot	648,024.00	24,996.00	623,028.00		
3	93008-0300000	Rio Vista - Asphalt/Concrete Pavement - Parking Lot	480,202.00	13,770.00	466,432.00		
		TOTAL:	<u>\$1,327,618.00</u>	<u>\$47,876.00</u>	<u>\$1,279,742.00</u>		

	ROOF REPLACEMENT PROJECTS						
No.	Project Number	District School Campus Name	Budget Estimate	Project Commitments	Remaining Budget		
1	93009-0250000	Mountainview - Roof Replacement	\$1,366,110.00	\$1,127,642.84	\$238,467.16		
		TOTAL:	<u>\$1,366,110.00</u>	<u>\$1,127,642.84</u>	<u>\$238,467.16</u>		

	FLOORING PROJECTS							
No. Project Number		District School Campus Name	Budget Estimate	Project Commitments	Remaining Budget			
1	93013-0700000	North Park - Flooring Project	\$50,000.00	\$46,230.87	\$3,769.13			
2	93013-0400000	Santa Clarita - Flooring Project	\$40,000.00	\$37,893.27	\$2,106.73			
3	93013-0500000	Skyblue Mesa - Flooring Project	\$40,000.00	\$32,872.45	\$7,127.55			
		TOTAL:	<u>\$130,000.00</u>	<u>\$116,996.59</u>	<u>\$13,003.41</u>			

^{*}Per District Data as of 06/30/2019





	INTERIOR/EXTERIOR PAINT PROJECTS							
No.	Project Number	District School Campus Name	Budget Estimate	Project Commitments	Remaining Budget			
1	93015-0070000	Maintenance & Operations - Interior/Exterior Paint	\$35,000.00	\$31,800.00	\$3,200.00			
2	93015-0400000 Santa Clarita - Interior/Exterior Paint		\$25,000.00	\$23,800.00	\$1,200.00			
3 93015-0500000 Skyblue Mesa - Interior/Exterior Paint		\$55,000.00	\$53,000.00	\$2,000.00				
	-	TOTAL:	<u>\$115,000.00</u>	<u>\$108,600.00</u>	<u>\$6,400.00</u>			

	VINYL WALL FABRIC REPLACEMENT PROJECTS							
No.	Project Number	District School Campus Name	Budget Estimate	Project Commitments	Remaining Budget			
1	1 93033-0700000 North Park - Vinyl Wall Fabric Replacement		\$30,000.00	\$27,533.00	\$2,467.00			
	-	TOTAL:	<u>\$30,000.00</u>	<u>\$27,533.00</u>	<u>\$2,467.00</u>			

	CLASSROOM BUILDING ADDITION							
No.	Project Number	District School Campus Name	Budget Estimate	Project Commitments	Remaining Budget			
1	93035-0350000	Rosedell - Classroom Building Addition	\$5,189,400.00	\$372,163.12	\$4,817,236.88			
2	2 93035-0450000 Charles Helmers - Classroom Building Addition		\$6,138,000.00	\$412,748.80	\$5,725,251.20			
	-	TOTAL:	<u>\$11,327,400.00</u>	<u>\$784,911.92</u>	<u>\$10,542,488.08</u>			

	NEW MULTIPURPOSE BUILDING							
No.	Project Number	District School Campus Name	Budget Estimate	Project Commitments	Remaining Budget			
1	1 93038-0100000 Cedarcreek - New Multipurpose Building		\$3,682,800.00	\$330,751.29	\$3,352,048.71			
		TOTAL:	\$3,682,800.00	\$330,751.2 <u>9</u>	<u>\$3,352,048.71</u>			

^{*}Per District Data as of 06/30/2019





Completed Projects

Completed Measure EE Projects





PROJECT #	PROJECT DESCRIPTION	COMPLETION DATE	EXPENDITURES
90004-0000000	Science Classroom Performa	JUNE 2019	38,252.19
00000-0000000	Bond Project Support (FY 15/16, FY 16/17, FY 17/18, FY 18/19)	JUNE 2019	240,297.19
Salaries & Benefits	Measure EE Staff (FY 15/16, FY 16/17, FY 17/18, FY 18/19)	JUNE 2019	1,086,893.10
91001-0000000	District Wide - Exterior Door Locks	JANUARY 2019	32,133.02
92022-0000000	IT Servers & Power Upgrade	OCTOBER 2017	216,159.39
92021-0000000	Interactive Flat Panels	JANUARY 2017	34,093.98
90001-0000000	Long Range Comprehensive Master Plan	AUGUST 2016	177,522.01
91002-0000000	New Phone System	MAY 2016	112,484.22
93001-0000000	HVAC Zone Upgrade for District Office 2nd Floor	APRIL 2016	10,850.00
92001-0000000	District - Switch Replacement & Connectivity (IT)	DECEMBER 2015	376,622.67
		DISTRICT OFFICE TOTAL	\$2,325,307.77
90003-0750000	Bridgeport - Site Specific Master Plan	MARCH 2019	5,288.51
91001-0750000	Bridgeport - Exterior Door Locks	SEPTEMBER 2018	194,570.38
91003-0750000	Bridgeport - Lobby Remodel/Single Point of Entry	SEPTEMBER 2017	49,001.04
92021-0750000	Bridgeport - Interactive Flat Panels	JANUARY 2017	271,656.42
92006-0750000	Bridgeport - HVAC EMS	AUGUST 2016	71,653.00
93013-0750000	Bridgeport - Building A Flooring	JULY 2016	114,329.77
91002-0750000	Bridgeport - New Phone System	MAY 2016	21,950.04
92001-0750000	Bridgeport - Switch Replacement/Connectivity (IT)	DECEMBER 2015	138,722.30
		BRIDGEPORT ELEMENTARY TOTAL	\$867,171.46
90003-0100000	Cedarcreek - Site Specific Master Plan	MARCH 2019	7,735.00
92004-0100000	Cedarcreek - Survey Underground Utilities	JUNE 2018	38,500.00
91001-0100000	Cedarcreek - Exterior Door Locks	MAY 2018	90,490.12
92021-0100000	Cedarcreek - Interactive Flat Panels	JANUARY 2017	159,345.10
91002-0100000	Cedarcreek - New Phone System	MAY 2016	17,904.95
92001-0100000	Cedarcreek - Switch Replacement/Connectivity (IT)	DECEMBER 2015	109,726.43
	,	CEDARCREEK ELEMENTARY TOTAL	\$423,701.60
90003-0450000	Charles Helmers - Site Specific Master Plan	MARCH 2019	5,288.50
92021-0450000	Charles Helmers - Interactive Flat Panels	JANUARY 2017	239,741.43
92002-0450000	Charles Helmers - Site Grading & Drainage	DECEMBER 2016	57,805.54
93013-0450000	Charles Helmers - Upper/Lower Pods Flooring	JULY 2016	55,499.40
98301-0000000	Charles Helmers - HVAC, Roof & Fire Alarm	JUNE 2016	3,808,819.90
91002-0450000	Charles Helmers - New Phone System	MAY 2016	21,449.52
92001-0450000	Charles Helmers - Switch Replacement/Connectivity	DECEMBER 2015	148,614.58
52001-0450000	Charles remers - Switch Replacement, Connectivity	CHARLES HELMERS ELEMENTARY TOTAL	\$4,337,218.87





PROJECT#	PROJECT DESCRIPTION	COMPLETION DATE	EXPENDITURES
90003-0150000	Emblem - Site Specific Master Plan	MARCH 2019	8,010.00
91001-0150000	Emblem - Exterior Door Locks	JANUARY 2019	60,826.12
92021-0150000	Emblem - Interactive Flat Panels	JANUARY 2017	277,580.20
91002-0150000	Emblem - New Phone System	MAY 2016	21,829.92
92001-0150000	Emblem - Switch Replacement & Connectivity (IT)	DECEMBER 2015	180,339.20
		EMBLEM ELEMENTARY TOTAL	\$548,585.44
90003-0200000	Highlands - Site Specific Master Plan	MARCH 2019	7,500.00
91001-0200000	Highlands - Exterior Door Locks	MARCH 2018	90,948.26
91007-0200000	Highlands - Reconfig Front of School/Single Point of Entry	MARCH 2017	10,797.00
92021-0200000	Highlands - Interactive Flat Panels	JANUARY 2017	140,556.25
92002-0200000	Highlands - Site Drainage	AUGUST 2016	133,018.73
91002-0200000	Highlands - New Phone System	MAY 2016	17,872.43
92001-0200000	Highlands - Switch Replacement & Connectivity (IT)	DECEMBER 2015	137,451.23
		HIGHLANDS ELEMENTARY TOTAL	\$538,143.90
91009-0550000	James Foster - Interior/Exterior Painting	JUNE 2019	54,600.00
91009-0550000	James Foster - Communication System/PA	MARCH 2019	27,772.66
90003-0550000	James Foster - Site Specific Master Plan	MARCH 2019	6,358.20
91003-0550000	James Foster - Lobby Remodel/Single Point of Entry	JANUARY 2019	638,314.43
91001-0550000	James Foster - Security System Upgrade - Exterior Door Locks	AUGUST 2017	153,947.56
92021-0550000	James Foster - Interactive Flat Panels	JANUARY 2017	194,832.74
91002-0550000	James Foster - New Phone System	MAY 2016	17,612.01
92001-0550000	James Foster - Switch Replacement & Connectivity (IT)	DECEMBER 2015	127,834.20
		JAMES FOSTER ELEMENTARY TOTAL	\$1,221,271.80
93009-0070000	Maintenance & Operations - Roof Replacement	JANUARY 2019	100,525.00
91002-0070000	Maintenance & Operations - New Phone System	MAY 2016	5,370.64
92001-0070000	Maintenance & Operations - Switch Replacement & Connectivity (IT)	DECEMBER 2015	25,407.13
		MAINTENANCE/OPERATIONS TOTAL	\$131,302.77
93031-0250000	Mountainview - Replace Exterior Door Locks & Hardware	MARCH 2019	102,500.00
90003-0250000	Mountainview - Site Specific Master Plan	MARCH 2019	6,840.00
91009-0250000	Mountainview - Communication System/PA	FEBRUARY 2019	26,211.08
91005-0250000	Mountainview - Site Fencing	SEPTEMBER 2017	29,481.00
92021-0250000	Mountainview - Interactive Flat Panels	JANUARY 2017	259,820.62
91002-0250000	Mountainview - New Phone System	MAY 2016	22,446.65
92001-0250000	Mountainview - Switch Replacement & Connectivity (IT)	DECEMBER 2015	141,658.24
		MOUNTAINVIEW ELEMENTARY TOTAL	\$588,957.59





PROJECT#	PROJECT DESCRIPTION	COMPLETION DATE	EXPENDITURES
90003-0700000	North Park - Site Specific Master Plan	MARCH 2019	5,288.50
91001-0700000	North Park - Security System Upgrade - Exterior Door Locks	MARCH 2019	185,281.08
91003-0700000	North Park - Lobby Remodel/Single Point of Entry	SEPTEMBER 2017	45,562.82
92021-0700000	North Park - Interactive Flat Panels	JANUARY 2017	232,477.87
91002-0700000	North Park - New Phone System	MAY 2016	21,217.55
92001-0700000	North Park - Switch Replacement/Connectivity (IT)	DECEMBER 2015	126,705.51
		NORTH PARK ELEMENTARY TOTAL	\$616,533.33
90003-0650000	Plum Canyon - Site Specific Master Plan	MARCH 2019	7,500.00
91004-0650000	Plum Canyon - Parking Lot Control Gates	JANUARY 2017	8,450.00
92021-0650000	Plum Canyon - Interactive Flat Panels	JANUARY 2017	198,201.64
91002-0650000	Plum Canyon - New Phone System	MAY 2016	18,852.30
92001-0650000	Plum Canyon - Switch Replacement/Connectivity (IT)	DECEMBER 2015	128,118.97
		PLUM CANYON ELEMENTARY TOTAL	\$361,122.91
90003-0300000	Rio Vista - Site Specific Master Plan	MARCH 2019	6,247.50
91001-0300000	Rio Vista - Exterior Door Locks	MARCH 2018	134,296.47
92021-0300000	Rio Vista - Interactive Flat Panels	JANUARY 2017	190,267.19
91002-0300000	Rio Vista - New Phone System	MAY 2016	24,294.82
92001-0300000	Rio Vista - Switch Replacement & Connectivity (IT)	DECEMBER 2015	126,299.79
		RIO VISTA ELEMENTARY TOTAL	\$481,405.77
90003-0350000	Rosedell - Site Specific Master Plan	MARCH 2019	7,500.00
91001-0350000	Rosedell - Exterior Door Locks	MAY 2018	109,125.89
92021-0350000	Rosedell - Interactive Flat Panels	JANUARY 2017	250,219.85
91002-0350000	Rosedell - New Phone System	MAY 2016	20,081.40
92001-0350000	Rosedell - Switch Replacement & Connectivity (IT)	DECEMBER 2015	135,424.86
		ROSEDELL ELEMENTARY TOTAL	\$522,352.00
00000 0400000		141 DOLL 2040	5 400 00
90003-0400000	Santa Clarita - Site Specific Master Plan	MARCH 2019	6,180.00
91007-0400000	Santa Clarita - Reconf Front of School/Single Point of Entry Santa Clarita - Interactive Flat Panels	MARCH 2017	53,989.00
92021-0400000		JANUARY 2017	193,247.04
91002-0400000	Santa Clarita - New Phone System	MAY 2016	19,990.98
92001-0400000	Santa Clarita - Switch Replacement & Connectivity	DECEMBER 2015	108,816.84
		SANTA CLARITA ELEMENTARY TOTAL	\$382,223.86





PROJECT#	PROJECT DESCRIPTION	COMPLETION DATE	EXPENDITURES
90003-0500000	Skyblue Mesa - Site Specific Master Plan	MARCH 2019	5,652.50
91001-0500000	Skyblue Mesa - Exterior Door Locks	MAY 2018	139,360.09
91009-0500000	Skyblue Mesa - Communication/P.A. System	APRIL 2017	1,989.38
92021-0500000	Skyblue Mesa - Interactive Flat Panels	JANUARY 2017	172,371.19
91002-0500000	Skyblue Mesa - New Phone System	MAY 2016	17,595.75
92001-0500000	Skyblue Mesa - Switch Replacement/Connectivity (IT)	DECEMBER 2015	123,769.57
		SKYBLUE MESA ELEMENTARY TOTAL	\$460,738.48
91007-0800000	Tesoro - Single Point of Entry Fence	JUNE 2019	34,956.95
91001-0800000	Tesoro - Exterior Door Locks	JANUARY 2019	194,580.80
92021-0800000	Tesoro - Interactive Flat Panels	JANUARY 2017	190,131.74
91002-0800000	Tesoro - New Phone System	MAY 2016	17,966.06
92001-0800000	Tesoro - Switch Replacement & Connectivity	DECEMBER 2015	122,148.93
		TESORO ELEMENTARY TOTAL	\$559,784.48
91001-0850000	West Creek - Exterior Door Locks	JANUARY 2019	110,737.11
92021-0850000	West Creek - Interactive Flat Panels	JANUARY 2017	295,625.22
91002-0850000	West Creek - New Phone System	MAY 2016	21,095.33
92001-0850000	West Creek - Switch Replacement & Connectivity (IT)	DECEMBER 2015	200,977.61
		WEST CREEK ELEMENTARY TOTAL	\$628,435.27
		MEASURE EE COMPLETED PROJECTS TOTAL	\$14,994,257.30

^{*}Per District Data as of 06/30/2019





Expenditure Backup

Expenditure Backup





Encumbrance Report Saugus Union School District Encumbrances, Expenses and Current Liabilities

Encumbrances, Expenses and Current Liabilities				
VENDOR	ENCUMBRANCE	EXPENDITURE	BALANCE	DESCRIPTION
		00000-	0000000 - Bond Pr	oject Support
AALRR	\$3,226.89	(\$3,226.89)	\$0.00	Legal Costs
Amazon.com	\$93.36	(\$93.36)	\$0.00	Materials and Supplies
Atkinson, Andelson, Loya, Rudd	\$2,966.25	(\$2,966.25)	\$0.00	Legal/Auditors
Bowie, Arneson, Wiles & Giannone	\$14,750.00	(\$14,750.00)	\$0.00	Legal/Auditors
California Financial Services	\$167,500.00	(\$147,187.48)	\$20,312.52	Project Planning Support
Golden State Labor	(\$0.00)	\$0.00	(\$0.00)	Contracted Services
Koppel & Gruber Public Finance	\$8,910.45	(\$6,027.45)	\$2,883.00	Consultant Costs
La County Registrar-Recorder	\$0.00	\$0.00	\$0.00	Other Planning Costs
Office Depot	\$1,903.26	(\$1,903.26)	\$0.00	Materials and Supplies
Orbach Huff Suarez & Henderson	\$142.50	(\$142.50)	\$0.00	Legal Costs
Procore Technologies, Inc	\$60,000.00	(\$45,000.00)	\$15,000.00	Technology Costs
U.S. Bank	\$1,000.00	(\$1,000.00)	\$0.00	Other Planning Costs
Vavrinek, Trine, Day & Co., LLP	\$23,000.00	(\$18,000.00)	\$5,000.00	Legal/Auditors
	\$283,492.71	(\$240,297.19)	\$43,195.52	Project Totals for 00000-0000000 - Bond Project Support
	-			
		90001-0000000 -	Long Range Comp	prehensive Master Plan
HMC Architects, Inc	\$177,522.01	(\$177,522.01)	\$0.00	
	\$177,522.01	(\$177,522.01)	\$0.00	Project Totals for 90001-0000000 - Long Range Comprehensive Master Plan
	-			
		90002-000000	0 - State New Con	st. & Mod. Eligibility
School Facility Consultants	\$100,000.00	(\$71,637.50)	\$28,362.50	Consultant Costs
	\$100,000.00	(\$71,637.50)	\$28,362.50	Project Totals for 90002-0000000 - State New Const. & Mod. Eligibility
		90003-0100000	- Cedarcreek - Site	e Specific Master Plan
Rachlin Partners, Inc.	\$7,735.00	(\$7,735.00)	\$0.00	
	\$7,735.00	(\$7,735.00)	\$0.00	Project Totals for 90003-0100000 - Cedarcreek - Site Specific Master Plan
		90003-015000	0 - Emblem - Site	Specific Master Plan
Gonzalez Goodale Architects	\$8,010.00	(\$8,010.00)	\$0.00	·
Communication And International Communication	\$8,010.00	(\$8,010.00)	•	Project Totals for 90003-0150000 - Emblem - Site Specific Master Plan
	Ψ0,010.00	(40,010.00)	ψ0.00	1 Topost Totalio Tot. 00000 0 Tobotto Unitro Openino musico T fun
		00003-0300000	_ Liablands _ Sita	Specific Master Plan
LIMO Analistanta Inc	AT FOC 25		,	,
HMC Architects, Inc	\$7,500.00	(\$7,500.00)	\$0.00	
	\$7,500.00	(\$7,500.00)	\$0.00	Project Totals for 90003-0200000 - Highlands - Site Specific Master Plan
		00002 0250002	Mauntairedae C	ita Spacifia Master Dian
	A		1	ite Specific Master Plan
Gonzalez Goodale Architects	\$6,840.00	(\$6,840.00)	\$0.00	Architect Fees

\$6,840.00

(\$6,840.00)

\$0.00 Project Totals for 90003-0250000 - Mountainview - Site Specific Master Plan

Encumbrance Report Saugus Union School District Encumbrances, Expenses and Current Liabilities

	Encumbrances, Expenses and Current Liabilities					
VENDOR	ENCUMBRANCE	EXPENDITURE	BALANCE	DESCRIPTION		
		90003-0300000	- Rio Vista - Site	Specific Master Plan		
Rachlin Partners, Inc.	\$6,247.50	(\$6,247.50)	\$0.00	Architect Fees		
	\$6,247.50	(\$6,247.50)	\$0.00	Project Totals for 90003-0300000 - Rio Vista - Site Specific Master Plan		
		90003-0350000	- Rosedell - Site	Specific Master Plan		
HMC Architects, Inc	\$7,500.00	(\$7,500.00)	\$0.00	Architect Fees		
	\$7,500.00	(\$7,500.00)	\$0.00	Project Totals for 90003-0350000 - Rosedell - Site Specific Master Plan		
	90003-0400000 - Santa Clarita - Site Specific Master Plan					
Gonzalez Goodale Architects	\$6,180.00	(\$6,180.00)	\$0.00	Architect Fees		
	\$6,180.00	(\$6,180.00)	\$0.00	Project Totals for 90003-0400000 - Santa Clarita - Site Specific Master Plan		
90003-0450000 - Charles Helmers - Site Specific Master Plan						
DLR Group, Inc	\$5,288.50	(\$5,288.50)	\$0.00			
	\$5,288.50	(\$5,288.50)	\$0.00	Project Totals for 90003-0450000 - Charles Helmers - Site Specific Master Plan		
				te Specific Master Plan		
Rachlin Partners, Inc.	\$5,652.50	(\$5,652.50)	\$0.00	Architect Fees		
	\$5,652.50	(\$5,652.50)	\$0.00	Project Totals for 90003-0500000 - Skyblue Mesa - Site Specific Master Plan		
		90003-0550000 - 、	James Foster - Si	te Specific Master Plan		
ARC Document Solutions, Llc	\$178.20	(\$178.20)	\$0.00	Contracted Services		
Gonzalez Goodale Architects	\$6,180.00	(\$6,180.00)	\$0.00	Architect Fees		
	\$6,358.20	(\$6,358.20)	\$0.00	Project Totals for 90003-0550000 - James Foster - Site Specific Master Plan		
		90003-0650000 - I	Plum Canyon - Si	te Specific Master Plan		
HMC Architects, Inc	\$7,500.00	(\$7,500.00)	\$0.00	Architect Fees		
	\$7,500.00	(\$7,500.00)	\$0.00	Project Totals for 90003-0650000 - Plum Canyon - Site Specific Master Plan		
		90003-0700000 -	· North Park - Site	e Specific Master Plan		
DLR Group, Inc	\$5,288.50	(\$5,288.50)	\$0.00	Architect Fees		
	\$5,288.50	(\$5,288.50)	\$0.00	Project Totals for 90003-0700000 - North Park - Site Specific Master Plan		
		90003-0750000 -	· Bridgeport - Site	e Specific Master Plan		
DLR Group, Inc	\$5,288.51	(\$5,288.51)	\$0.00	Architect Fees		
	\$5,288.51	(\$5,288.51)	\$0.00	Project Totals for 90003-0750000 - Bridgeport - Site Specific Master Plan		
		90004-0000	000 - Science Cla	ssroom Performa		
ARC Document Solutions, Llc	\$111.74	(\$111.74)	\$0.00	Contracted Services		

Encumbrance Report Saugus Union School District

Encumbrances, Expenses and Current Liabilities

VENDOR	ENCUMBRANCE	EXPENDITURE	BALANCE	DESCRIPTION
HMC Architects, Inc	\$15,000.00	(\$15,000.00)	\$0.00	Architect Fees
JTS Modular	\$23,140.45	(\$23,140.45)	\$0.00	Portable/Modular Building Designer/Builder
	\$38,252.19	(\$38,252.19)	\$0.00	Project Totals for 90004-0000000 - Science Classroom Performa

90005-0450000 - Charles Helmers - Window Tent

Xlint Tint of Anaheim, Inc.	\$1,092.36	(\$1,092.36)	\$0.00	
	\$1,092.36	(\$1,092.36)	\$0.00	Project Totals for 90005-0450000 - Charles Helmers - Window Tent

91001-0000000 - District-Wide - Sec. Sys. Upgrade - Ext. Door Lock

			•	
ARC Document Solutions, Llc	\$305.45	(\$305.45)	\$0.00	Contracted Services
Kratos Public Safety & Security	\$9,661.54	(\$9,661.54)	\$0.00	Security Door Locks
Redrock Security & Cabling, Inc.	\$22,166.03	(\$22,166.03)	\$0.00	Security Door Locks
Traka USA, LLC	\$5,608.62	\$0.00	\$5,608.62	Key Cabinet/Locker System Installer
	\$37,741.64	(\$32,133.02)	\$5,608.62	Project Totals for 91001-0000000 - District-Wide - Sec. Sys. Upgrade - Ext. Door Lock

91001-0000811 - BR (Holding) - Sec. Sys. Upgrade - Ext. Door Locks

Traka USA, LLC	\$0.00	\$0.00	\$0.00	Key Cabinet/Locker System Installer
	\$0.00	\$0.00	\$0.00	Project Totals for 91001-0000811 - BR (Holding) - Sec. Sys. Upgrade - Ext. Door Locks

91001-0100000 - Cedarcreek - Sec. Sys. Upgrade - Ext. Door Locks

Access Hardware Supply Inc	\$4,399.16	(\$4,399.16)	\$0.00	Materials and Supplies
Kratos Public Safety & Security	\$86,090.96	(\$86,090.96)	\$0.00	Security Door Locks
Traka USA, LLC	\$5,608.62	\$0.00	\$5,608.62	Key Cabinet/Locker System Installer
	\$96,098.74	(\$90,490.12)	\$5,608.62	Project Totals for 91001-0100000 - Cedarcreek - Sec. Sys. Upgrade - Ext. Door Locks

91001-0150000 - Emblem - Sec. Sys. Upgrade - Ext. Door Locks

ARC Document Solutions, Llc	\$5.16	(\$5.16)	\$0.00	Contracted Services
Redrock Security & Cabling, Inc.	\$60,605.00	(\$60,605.00)	\$0.00	Security Door Locks
Signal Multimedia	\$215.96	(\$215.96)	\$0.00	Advertising
Traka USA, LLC	\$0.00	\$0.00	\$0.00	Key Cabinet/Locker System Installer
	\$60,826.12	(\$60,826.12)	\$0.00	Project Totals for 91001-0150000 - Emblem - Sec. Sys. Upgrade - Ext. Door Locks

91001-0200000 - Highlands - Sec. Sys. Upgrade - Ext. Door Locks

Access Hardware Supply Inc	\$1,167.58	(\$1,167.58)	\$0.00	Materials and Supplies
Integrated Security & Communications	\$13,856.66	(\$13,856.66)	\$0.00	Security Door Locks
Redrock Security & Cabling, Inc.	\$4,312.50	(\$4,312.50)	\$0.00	Security Door Locks
Traka USA, LLC	\$5,608.62	\$0.00	\$5,608.62	Key Cabinet/Locker System Installer
Tutela, Inc.	\$71,611.52	(\$71,611.52)	\$0.00	Security Door Locks
	\$96,556.88	(\$90,948.26)	\$5,608.62	Project Totals for 91001-0200000 - Highlands - Sec. Sys. Upgrade - Ext. Door Locks

Encumbrance Report Saugus Union School District

	Encumbrances, Expenses and Current Liabilities						
VENDOR	ENCUMBRANCE	EXPENDITURE	BALANCE	DESCRIPTION			
	91001-0250000 - Mountainview - Sec. Sys. Upgrade - Ext. Door Locks						
ARC Document Solutions, Llc	\$92.18	(\$92.18)	\$0.00	Contracted Services			
Dan Lyman Construction	\$556,658.72	(\$556,658.72)	\$0.00	Door and Door Lock Installer			
Golden State Labor	\$3,035.00	(\$3,035.00)	\$0.00	Contracted Services			
Mariscal Painting	\$12,500.00	(\$12,500.00)	\$0.00	Painting Costs			
Signal Multimedia	\$1,105.00	(\$1,105.00)	\$0.00	Advertising			
Traka USA, LLC	\$5,608.62	\$0.00	\$5,608.62	Key Cabinet/Locker System Installer			
	\$578,999.52	(\$573,390.90)	\$5,608.62	Project Totals for 91001-0250000 - Mountainview - Sec. Sys. Upgrade - Ext. Door Locks			
	910	001-0300000 - Rio	Vista - Sec. Svs.	Upgrade - Ext. Door Locks			
Access Hardware Supply Inc	\$4,750.12	(\$4,750.12)	\$0.00				
Redrock Security & Cabling, Inc.	\$129,546.35	(\$129,546.35)	\$0.00	• • • • • • • • • • • • • • • • • • • •			
Traka USA, LLC	\$5,608.62	\$0.00	\$5,608.62	Key Cabinet/Locker System Installer			
	\$139,905.09	(\$134,296.47)	\$5,608.62	Project Totals for 91001-0300000 - Rio Vista - Sec. Sys. Upgrade - Ext. Door Locks			
	910	001-0350000 - Ros	sedell - Sec. Svs. l	Upgrade - Ext. Door Locks			
Access Hardware Supply Inc	\$3,326.47	(\$3,326.47)	\$0.00				
Redrock Security & Cabling, Inc.	\$105,799.42	(\$105,799.42)	\$0.00	Security Door Locks			
Traka USA, LLC	\$5,608.62	\$0.00	\$5,608.62	Key Cabinet/Locker System Installer			
	\$114,734.51	(\$109,125.89)	\$5,608.62	Project Totals for 91001-0350000 - Rosedell - Sec. Sys. Upgrade - Ext. Door Locks			
	9100	01-0400000 - Santa	a Clarita - Sec. Sv	s. Upgrade - Ext. Door Lock			
ARC Document Solutions, LIc	\$5.16	(\$5.16)	<u>-</u>	Contracted Services			
Traka USA, LLC	\$5,608.62	\$0.00	\$5,608.62	Key Cabinet/Locker System Installer			
	\$5,613.78	(\$5.16)	\$5,608.62	Project Totals for 91001-0400000 - Santa Clarita - Sec. Sys. Upgrade - Ext. Door Lock			
	9100 ⁻	1-0450000 - Charl	es Helmers - Sec.	Sys. Upgrade - Ext. Door Lo			
Traka USA, LLC	\$5,608.62	\$0.00		Key Cabinet/Locker System Installer			
	\$5,608.62	\$0.00	\$5,608.62	Project Totals for 91001-0450000 - Charles Helmers - Sec. Sys. Upgrade - Ext. Door Lo			
91001-0500000 - Skyblue Mesa - Sec. Sys. Upgrade - Ext. Door Locks							
Access Hardware Supply Inc	\$3,312.34	(\$3,312.34)		Materials and Supplies			
Kratos Public Safety & Security	\$136,047.75	(\$136,047.75)	\$0.00	Security Door Locks			
Traka USA, LLC	\$0.00	\$0.00	\$0.00	Key Cabinet/Locker System Installer			
	\$139,360.09	(\$139,360.09)	\$0.00	Project Totals for 91001-0500000 - Skyblue Mesa - Sec. Sys. Upgrade - Ext. Door Locks			
	91001	I-0550000 - James	s Foster - Sec. Sv	s. Upgrade - Ext. Door Locks			
Access Hardware Supply Inc	\$1,167.58	(\$1,167.58)		Materials and Supplies			

\$0.00 Security Door Locks

\$0.00 Security Door Locks

\$152,311.23

\$468.75

(\$152,311.23)

(\$468.75)

Kratos Public Safety & Security

Redrock Security & Cabling, Inc.

Encumbrance Report Saugus Union School District

Encumbrances, Expenses and Current Liabilities

VENDOR	ENCUMBRANCE	EXPENDITURE	BALANCE	DESCRIPTION
Traka USA, LLC	\$5,608.62	\$0.00	\$5,608.62	Key Cabinet/Locker System Installer
	\$159,556.18	(\$153,947.56)	\$5,608.62	Project Totals for 91001-0550000 - James Foster - Sec. Sys. Upgrade - Ext. Door Locks

91001-0650000 - Plum Canyon - Sec. Sys. Upgrade - Ext. Door Locks

Traka USA, LLC	\$5,608.62	\$0.00	\$5,608.62	Key Cabinet/Locker System Installer
	\$5,608.62	\$0.00	\$5,608.62	Project Totals for 91001-0650000 - Plum Canyon - Sec. Sys. Upgrade - Ext. Door Locks

91001-0700000 - North Park - Sec. Sys. Upgrade - Ext. Door Locks

Kratos Public Safety & Security	\$185,065.12	(\$185,065.12)	\$0.00	Security Door Locks
Signal Multimedia	\$215.96	(\$215.96)	\$0.00	Advertising
Traka USA, LLC	\$5,608.62	\$0.00	\$5,608.62	Key Cabinet/Locker System Installer
	\$190,889.70	(\$185,281.08)	\$5,608.62	Project Totals for 91001-0700000 - North Park - Sec. Sys. Upgrade - Ext. Door Locks

91001-0750000 - Bridgeport - Sec. Sys. Upgrade - Ext. Door Locks

ARC Document Solutions, Llc	\$5.16	(\$5.16)	\$0.00	Contracted Services
Redrock Security & Cabling, Inc.	\$194,349.26	(\$194,349.26)	\$0.00	Security Door Locks
Signal Multimedia	\$215.96	(\$215.96)	\$0.00	Advertising
Traka USA, LLC	\$5,608.62	\$0.00	\$5,608.62	Key Cabinet/Locker System Installer
	\$200,179.00	(\$194,570.38)	\$5,608.62	Project Totals for 91001-0750000 - Bridgeport - Sec. Sys. Upgrade - Ext. Door Locks

91001-0800000 - Tesoro - Sec. Sys. Upgrade - Ext. Door Locks

Redrock Security & Cabling, Inc.	\$192,064.84	(\$192,064.84)	\$0.00	Security Door Locks
Santa Clarita Elevators	\$2,300.00	(\$2,300.00)	\$0.00	Elevator Costs
Signal Multimedia	\$215.96	(\$215.96)	\$0.00	Advertising
Traka USA, LLC	\$0.00	\$0.00	\$0.00	Key Cabinet/Locker System Installer
	\$194,580.80	(\$194,580.80)	\$0.00	Project Totals for 91001-0800000 - Tesoro - Sec. Sys. Upgrade - Ext. Door Locks

91001-0850000 - West Creek - Sec. Sys. Upgrade - Ext. Door Locks

			•	. •
ARC Document Solutions, Llc	\$5.15	(\$5.15)	\$0.00	Contracted Services
Redrock Security & Cabling, Inc.	\$110,516.00	(\$110,516.00)	\$0.00	Security Door Locks
Signal Multimedia	\$215.96	(\$215.96)	\$0.00	Advertising
Traka USA, LLC	\$0.00	\$0.00	\$0.00	Key Cabinet/Locker System Installer
	\$110,737.11	(\$110,737.11)	\$0.00	Project Totals for 91001-0850000 - West Creek - Sec. Sys. Upgrade - Ext. Door Locks

91002-0000000 - District Office - New Phone System

Bowie, Arneson, Wiles & Giannone	\$1,665.00	(\$1,665.00)	\$0.00	Legal/Auditors
Sigmanet, Inc	\$110,819.22	(\$110,819.22)	\$0.00	Technology Costs
	\$112,484.22	(\$112,484.22)	\$0.00	Project Totals for 91002-0000000 - District Office - New Phone System

91002-0000007 - Maintenance/Operations - New Phone System

VENDOR	ENCUMBRANCE	EXPENDITURE	BALANCE	DESCRIPTION
Sigmanet, Inc	\$5,370.64	(\$5,370.64)	\$0.00	Technology Costs
	\$5,370.64	(\$5,370.64)	\$0.00	Project Totals for 91002-0000007 - Maintenance/Operations - New Phone System
		91002-01000	00 - Cedarcreek - I	New Phone System
Sigmanet, Inc	\$17,904.95	(\$17,904.95)		Technology Costs
3,	\$17,904.95	(\$17,904.95)		Project Totals for 91002-0100000 - Cedarcreek - New Phone System
		91002-0150	000 - Emblem - Ne	ew Phone System
Sigmanet, Inc	\$21,829.92	(\$21,829.92)		Technology Costs
	\$21,829.92	(\$21,829.92)	\$0.00	Project Totals for 91002-0150000 - Emblem - New Phone System
		91002-02000	000 - Highlands - N	lew Phone System
Sigmanet, Inc	\$17,872.43	(\$17,872.43)	\$0.00	U,
	\$17,872.43	(\$17,872.43)	\$0.00	Project Totals for 91002-0200000 - Highlands - New Phone System
		91002-025000	0 - Mountainview -	New Phone System
Sigmanet, Inc	\$22,446.65	(\$22,446.65)	\$0.00	Technology Costs
	\$22,446.65	(\$22,446.65)	\$0.00	Project Totals for 91002-0250000 - Mountainview - New Phone System
	20100100		000 - Rio Vista - N	
Sigmanet, Inc	\$24,294.82	(\$24,294.82) (\$24,294.82)	\$0.00	U,
	\$24,294.82	(\$24,294.62)	\$0.00	Project Totals for 91002-0300000 - Rio Vista - New Phone System
		91002-0350	000 - Rosedell - N	ew Phone System
Sigmanet, Inc	\$20,081.40	(\$20,081.40)	\$0.00	Technology Costs
	\$20,081.40	(\$20,081.40)	\$0.00	Project Totals for 91002-0350000 - Rosedell - New Phone System
			0 - Santa Clarita -	New Phone System
Sigmanet, Inc	\$19,990.98	(\$19,990.98)		Technology Costs
	\$19,990.98	(\$19,990.98)	\$0.00	Project Totals for 91002-0400000 - Santa Clarita - New Phone System
		91002-0450000	- Charles Helmers	- New Phone System
		3100 <u>2</u> 0 1 00000		
Sigmanet, Inc	\$21,449.52	(\$21,449.52)		Technology Costs
Sigmanet, Inc	\$21,449.52 \$21,449.52		\$0.00	Technology Costs Project Totals for 91002-0450000 - Charles Helmers - New Phone System
Sigmanet, Inc		(\$21,449.52) (\$21,449.52)	\$0.00 \$0.00	=-
Sigmanet, Inc Sigmanet, Inc		(\$21,449.52) (\$21,449.52)	\$0.00 \$0.00	Project Totals for 91002-0450000 - Charles Helmers - New Phone System New Phone System

Encumbrances, Expenses and Current Liabilities					
VENDOR	ENCUMBRANCE	EXPENDITURE	BALANCE	DESCRIPTION	
		91002-0550000	- James Foster -	New Phone System	
Sigmanet, Inc	\$17,612.01	(\$17,612.01)	\$0.00	Technology Costs	
	\$17,612.01	(\$17,612.01)	\$0.00	Project Totals for 91002-0550000 - James Foster - New Phone System	
				New Phone System	
Sigmanet, Inc	\$18,852.30	(\$18,852.30)		Technology Costs	
	\$18,852.30	(\$18,852.30)	\$0.00	Project Totals for 91002-0650000 - Plum Canyon - New Phone System	
			00 - North Park - N	New Phone System	
Sigmanet, Inc	\$21,217.55	(\$21,217.55)	\$0.00	Technology Costs	
	\$21,217.55	(\$21,217.55)	\$0.00	Project Totals for 91002-0700000 - North Park - New Phone System	
		91002-075000	00 - Bridgeport - N	New Phone System	
Sigmanet, Inc	\$21,950.04	(\$21,950.04)	\$0.00	Technology Costs	
	\$21,950.04	(\$21,950.04)	\$0.00	Project Totals for 91002-0750000 - Bridgeport - New Phone System	
Sigmanet, Inc	\$17,966.06	91002-0800		w Phone System Technology Costs	
Oiginatici, ind	\$17,966.06	(\$17,966.06)		Project Totals for 91002-0800000 - Tesoro - New Phone System	
	40,000.00			New Phone System	
Sigmanet, Inc	\$21,095.33	(\$21,095.33)		Technology Costs	
	\$21,095.33	(\$21,095.33)	\$0.00	Project Totals for 91002-0850000 - West Creek - New Phone System	
	91003	3-0550000 - James	Foster - Lobby R	Remodel/Single Point of Entry	
ARC Document Solutions, Llc	\$1,308.67	(\$1,308.67)	\$0.00	Contracted Services	
Blinds & Shutters Of All Kinds, Inc.	\$1,817.77	(\$1,817.77)	\$0.00	Blinds and Shutters	
CDW Government, Inc.	\$1,786.87	(\$1,786.87)	(\$0.00)	Technology Costs	
Dept. of General Services	\$8,117.29	(\$8,117.29)	\$0.00	District Support Costs	
Division Of The State Architect	\$4,100.00	(\$4,100.00)	\$0.00	Plan Check Fees	
Gonzalez Goodale Architects	\$18,358.00	(\$17,018.20)	\$1,339.80	Architect Fees	
Home Depot Credit Services	\$146.73	(\$146.73)	\$0.00	Materials and Supplies	
Office Depot	\$2,170.08	(\$2,170.08)	\$0.00	Materials and Supplies	
Plumbing Authority	\$2,871.00	(\$2,871.00)	\$0.00	Plumbing Costs	
Pyrotection Specialists, Inc.	\$1,250.00	(\$1,250.00)	\$0.00	Fire Protection	
Redrock Security & Cabling, Inc.	\$1,916.72	(\$1,916.72)	\$0.00	Security Door Locks	
Signal Multimedia	\$1,137.40	(\$1,137.40)	\$0.00	Advertising	
Spec Compliance Service	\$3,575.00	(\$3,575.00)	\$0.00	DSA Inspector	

\$0.00

\$0.00

Construction Costs

Construction Costs

\$26,770.00

\$564,328.70

(\$26,770.00)

(\$564,328.70)

T. Figg Casework Installations

The Nazerian Group

VENDOR	ENCUMBRANCE	EXPENDITURE	BALANCE	DESCRIPTION
	\$639,654.23	(\$638,314.43)	\$1,339.80	Project Totals for 91003-0550000 - James Foster - Lobby Remodel/Single Point of Entry
	9100	03-0700000 - North	n Park - Lobby Re	model/Single Point of Entry
Karnak Developments, Inc	\$42,817.82	(\$42,817.82)	\$0.00	Construction Costs
Rachlin Partners, Inc.	\$2,745.00	(\$2,745.00)	\$0.00	Architect Fees
	\$45,562.82	(\$45,562.82)	\$0.00	Project Totals for 91003-0700000 - North Park - Lobby Remodel/Single Point of Entry
	9100	3-0750000 - Bridg	eport - Lobby Rer	nodel - Single Point of Entry
Karnak Developments, Inc	\$46,256.04	(\$46,256.04)	\$0.00	Construction Costs
Rachlin Partners, Inc.	\$2,745.00	(\$2,745.00)	\$0.00	Architect Fees
	\$49,001.04	(\$49,001.04)	\$0.00	Project Totals for 91003-0750000 - Bridgeport - Lobby Remodel - Single Point of Entry
		91004-0650000 - F	Plum Canyon - Pa	rking Lot Control Gates
Carter Fence Company Inc.	\$8,450.00	(\$8,450.00)	\$0.00	Fencing Costs
	\$8,450.00	(\$8,450.00)	\$0.00	Project Totals for 91004-0650000 - Plum Canyon - Parking Lot Control Gates
Magnum Fence And Security, Inc.	\$29,481.00 \$29,481.00	(\$29,481.00) (\$29,481.00)	0000 - Mountainvie \$0.00 \$0.00	
		,,,,,,,,,,,,,,,,,,,,,,,,,,,,,,,,,,,,,,,		•
		91005-03	800000 - Rio Vista	- Site Fencing
ARC Document Solutions, Llc	\$20.00	91005-03	800000 - Rio Vista \$0.00	
	\$20.00 \$844.30			
		(\$20.00)	\$0.00 \$0.00	Contracted Services
	\$844.30	(\$20.00) (\$844.30) (\$864.30)	\$0.00 \$0.00 \$0.00	Contracted Services Advertising
Signal Multimedia	\$844.30	(\$20.00) (\$844.30) (\$864.30)	\$0.00 \$0.00 \$0.00 Santa Clarita - Fi	Contracted Services Advertising Project Totals for 91005-0300000 - Rio Vista - Site Fencing
Signal Multimedia	\$844.30 \$864.30	(\$20.00) (\$844.30) (\$864.30) 91006-0400000 -	\$0.00 \$0.00 \$0.00 Santa Clarita - Fil \$41,670.72	Contracted Services Advertising Project Totals for 91005-0300000 - Rio Vista - Site Fencing re Alarm Replacement
Signal Multimedia	\$844.30 \$864.30 \$41,670.72	(\$20.00) (\$844.30) (\$864.30) 91006-0400000 - \$0.00 \$0.00	\$0.00 \$0.00 \$0.00 Santa Clarita - Fii \$41,670.72 \$41,670.72	Contracted Services Advertising Project Totals for 91005-0300000 - Rio Vista - Site Fencing re Alarm Replacement Architect Fees
ARC Document Solutions, Llc Signal Multimedia Gonzalez Goodale Architects Magnum Fence And Security, Inc.	\$844.30 \$864.30 \$41,670.72	(\$20.00) (\$844.30) (\$864.30) 91006-0400000 - \$0.00 \$0.00	\$0.00 \$0.00 \$0.00 Santa Clarita - Fii \$41,670.72 \$41,670.72	Contracted Services Advertising Project Totals for 91005-0300000 - Rio Vista - Site Fencing re Alarm Replacement Architect Fees Project Totals for 91006-0400000 - Santa Clarita - Fire Alarm Replacement e Point of Entry Fence
Signal Multimedia Gonzalez Goodale Architects	\$844.30 \$864.30 \$41,670.72 \$41,670.72	(\$20.00) (\$844.30) (\$864.30) 91006-0400000 - \$0.00 \$0.00	\$0.00 \$0.00 \$0.00 Santa Clarita - Fil \$41,670.72 \$41,670.72 Highlands - Singl	Contracted Services Advertising Project Totals for 91005-0300000 - Rio Vista - Site Fencing re Alarm Replacement Architect Fees Project Totals for 91006-0400000 - Santa Clarita - Fire Alarm Replacement e Point of Entry Fence
Signal Multimedia Gonzalez Goodale Architects	\$844.30 \$864.30 \$41,670.72 \$41,670.72 \$10,797.00 \$10,797.00	(\$20.00) (\$844.30) (\$864.30) 91006-0400000 - \$0.00 \$0.00 91007-0200000 - (\$10,797.00) (\$10,797.00)	\$0.00 \$0.00 \$0.00 Santa Clarita - Fit \$41,670.72 \$41,670.72 Highlands - Singl \$0.00 \$0.00	Contracted Services Advertising Project Totals for 91005-0300000 - Rio Vista - Site Fencing re Alarm Replacement Architect Fees Project Totals for 91006-0400000 - Santa Clarita - Fire Alarm Replacement e Point of Entry Fence Fencing Costs
Gonzalez Goodale Architects Magnum Fence And Security, Inc.	\$844.30 \$864.30 \$41,670.72 \$41,670.72 \$10,797.00 \$10,797.00	(\$20.00) (\$844.30) (\$864.30) 91006-0400000 - \$0.00 \$0.00 91007-0200000 - (\$10,797.00) (\$10,797.00)	\$0.00 \$0.00 \$0.00 Santa Clarita - Fit \$41,670.72 \$41,670.72 Highlands - Singl \$0.00 \$0.00	Contracted Services Advertising Project Totals for 91005-0300000 - Rio Vista - Site Fencing re Alarm Replacement Architect Fees Project Totals for 91006-0400000 - Santa Clarita - Fire Alarm Replacement e Point of Entry Fence Fencing Costs Project Totals for 91007-0200000 - Highlands - Single Point of Entry Fence gle Point of Entry Fence
Signal Multimedia Gonzalez Goodale Architects	\$844.30 \$864.30 \$41,670.72 \$41,670.72 \$10,797.00 \$10,797.00	(\$20.00) (\$844.30) (\$864.30) 91006-0400000 - \$0.00 \$0.00 91007-0200000 - (\$10,797.00) (\$10,797.00)	\$0.00 \$0.00 \$0.00 Santa Clarita - Fin \$41,670.72 \$41,670.72 Highlands - Singl \$0.00 \$0.00	Contracted Services Advertising Project Totals for 91005-0300000 - Rio Vista - Site Fencing re Alarm Replacement Architect Fees Project Totals for 91006-0400000 - Santa Clarita - Fire Alarm Replacement e Point of Entry Fence Fencing Costs Project Totals for 91007-0200000 - Highlands - Single Point of Entry Fence gle Point of Entry Fence

Encumbrances, Expenses and Current Liabilities

VENDOR	ENCUMBRANCE	EXPENDITURE	BALANCE	DESCRIPTION
Blinds & Shutters Of All Kinds, Inc.	\$328.90	(\$328.90)	\$0.00	Blinds and Shutters
Floor Connection, Inc.	\$0.00	\$0.00	\$0.00	Flooring Costs
Karnak Developments, Inc	\$15,653.05	(\$15,653.05)	\$0.00	Construction Costs
Mariscal Painting	\$0.00	\$0.00	\$0.00	Painting Costs
Office Depot	\$0.00	\$0.00	\$0.00	Materials and Supplies
Rachlin Partners, Inc.	\$0.00	\$0.00	\$0.00	Architect Fees
T. Figg Casework Installations	\$0.00	\$0.00	\$0.00	Construction Costs
The Nazerian Group	\$18,975.00	(\$18,975.00)	\$0.00	Construction Costs
Vertical V, Inc.	\$0.00	\$0.00	\$0.00	Blinds & Shutters
	\$34,956.95	(\$34,956.95)	\$0.00	Project Totals for 91007-0800000 - Tesoro - Single Point of Entry Fence

91009-0250000 - Mountainview - Communication System/PA

Convergeone	\$26,211.08	(\$26,211.08)	\$0.00	Technology Costs
	\$26,211.08	(\$26,211.08)	\$0.00	Project Totals for 91009-0250000 - Mountainview - Communication System/PA

91009-0500000 - Communication System/PA - Skyblue Mesa

Pacificom	\$1,989.38	(\$1,989.38)	\$0.00	Technology Costs
	\$1,989.38	(\$1,989.38)	\$0.00	Project Totals for 91009-0500000 - Communication System/PA - Skyblue Mesa

91009-0550000 - Communication System/PA - James Foster

Convergeone	\$27,522.66	(\$27,522.66)	\$0.00	Technology Costs
Redrock Security & Cabling, Inc.	\$250.00	(\$250.00)	\$0.00	Security Door Locks
	\$27,772.66	(\$27,772.66)	\$0.00	Project Totals for 91009-0550000 - Communication System/PA - James Foster

92001-0000000 - District Office - Switch Replace/Connectivity (IT)

Allconnected Inc	\$375,700.17	(\$375,700.17)	\$0.00	Technology Costs
Bowie, Arneson, Wiles & Giannone	\$922.50	(\$922.50)	\$0.00	Legal/Auditors
	\$376,622.67	(\$376,622.67)	\$0.00	Project Totals for 92001-0000000 - District Office - Switch Replace/Connectivity (IT)

92001-0000007 - M & O - Switch Replace/Connectivity (IT)

Allconnected Inc	\$25,407.13	(\$25,407.13)	\$0.00	Technology Costs
	\$25,407.13	(\$25,407.13)	\$0.00	Project Totals for 92001-0000007 - M & O - Switch Replace/Connectivity (IT)

92001-0100000 - Cedarcreek - Switch Replace/Connectivity (IT)

Allconnected Inc	\$109,726.43	(\$109,726.43)	\$0.00	Technology Costs
	\$109,726.43	(\$109,726.43)	\$0.00	Project Totals for 92001-0100000 - Cedarcreek - Switch Replace/Connectivity (IT)

92001-0150000 - Emblem - Switch Replace/Connectivity (IT)

Allconnected Inc	\$180,339.20	(\$180,339.20)	\$0.00	Technology Costs
	\$180,339.20	(\$180,339.20)	\$0.00	Project Totals for 92001-0150000 - Emblem - Switch Replace/Connectivity (IT)

Encumbrances, Expenses and Current Liabilities

		Encumbrances	s, Expenses and (Current Liadilities
VENDOR	ENCUMBRANCE E	XPENDITURE	BALANCE	DESCRIPTION
	9200	1-0200000 - Highla	ands - Switch I	Replace/Connectivity (IT)
Allconnected Inc	\$137,451.23	(\$137,451.23)	\$0.00	Technology Costs
	\$137,451.23	(\$137,451.23)	\$0.00	Project Totals for 92001-0200000 - Highlands - Switch Replace/Connectivity (IT)
	92001-	0250000 - Mountai	inview - Switcl	h Replace/Connectivity (IT)
Allconnected Inc	\$141,658.24	(\$141,658.24)	\$0.00	
	\$141,658.24	(\$141,658.24)	\$0.00	Project Totals for 92001-0250000 - Mountainview - Switch Replace/Connectivity (IT)
	920	01-0300000 - Rio V	ista - Switch F	Replace/Connectivity (IT)
Allconnected Inc	\$126,299.79	(\$126,299.79)	\$0.00	Technology Costs
	\$126,299.79	(\$126,299.79)	\$0.00	Project Totals for 92001-0300000 - Rio Vista - Switch Replace/Connectivity (IT)
	920	01-0350000 - Rose	dell - Switch R	Replace/Connectivity (IT)
Allconnected Inc	\$135,424.86	(\$135,424.86)	\$0.00	Technology Costs
	\$135,424.86	(\$135,424.86)	\$0.00	Project Totals for 92001-0350000 - Rosedell - Switch Replace/Connectivity (IT)
Allconnected Inc	92001 \$108,816.84	-0400000 - Santa C	Clarita - Switch	Replace/Connectivity (IT) Technology Costs
	\$108,816.84	(\$108,816.84)	\$0.00	Project Totals for 92001-0400000 - Santa Clarita - Switch Replace/Connectivity (IT)
	92001-0	450000 - Charles H	lelmers - Swit	ch Replace/Connectivity (IT)
Allconnected Inc	\$148,614.58	(\$148,614.58)	\$0.00	Technology Costs
	\$148,614.58	(\$148,614.58)	\$0.00	Project Totals for 92001-0450000 - Charles Helmers - Switch Replace/Connectivity (IT)
	92001-	0500000 - Skyblue	Mesa - Switcl	h Replace/Connectivity (IT)
Allconnected Inc	\$123,769.57	(\$123,769.57)	\$0.00	Technology Costs
	\$123,769.57	(\$123,769.57)	\$0.00	Project Totals for 92001-0500000 - Skyblue Mesa - Switch Replace/Connectivity (IT)
	92001	-0550000 - James F	Foster - Switch	h Replace/Connectivity (IT)
Allconnected Inc	\$127,834.20	(\$127,834.20)	\$0.00	Technology Costs
	\$127,834.20	(\$127,834.20)	\$0.00	Project Totals for 92001-0550000 - James Foster - Switch Replace/Connectivity (IT)
	92001	-0650000 - Plum Ca	anyon - Switch	n Replace/Connectivity (IT)
Allconnected Inc	\$128,118.97	(\$128,118.97)	\$0.00	Technology Costs
	\$128,118.97	(\$128,118.97)	\$0.00	Project Totals for 92001-0650000 - Plum Canyon - Switch Replace/Connectivity (IT)
	9200	1-0700000 - North	Park - Switch	Replace/Connectivity (IT)

Technology Costs

\$0.00 Project Totals for 92001-0700000 - North Park - Switch Replace/Connectivity (IT)

\$126,705.51

\$126,705.51

(\$126,705.51)

(\$126,705.51)

Allconnected Inc

		Liteambra	nces, Expenses and				
VENDOR	ENCUMBRANCE	EXPENDITURE	BALANCE	DESCRIPTION			
	920	01-0750000 - Bri	dgeport - Switch	Replace/Connectivity (IT)			
Allconnected Inc	\$138,722.30	(\$138,722.30)	\$0.00	Technology Costs			
	\$138,722.30	(\$138,722.30)	\$0.00	Project Totals for 92001-0750000 - Bridgeport - Switch Replace/Connectivity (IT)			
92001-0800000 - Tesoro - Switch Replace/Connectivity (IT)							
Allconnected Inc	\$122,148.93	(\$122,148.93)	\$0.00				
	\$122,148.93	(\$122,148.93)	\$0.00	Project Totals for 92001-0800000 - Tesoro - Switch Replace/Connectivity (IT)			
	9200)1-0850000 - We	st Creek - Switch	Replace/Connectivity (IT)			
Allconnected Inc	\$200,977.61	(\$200,977.61)	\$0.00				
	\$200,977.61	(\$200,977.61)	\$0.00	Project Totals for 92001-0850000 - West Creek - Switch Replace/Connectivity (IT)			
Carter Fence Company Inc.	\$2,950.00	92002-020 (\$2,950.00)	00000 - Highlands \$0.00	- Site Drainage Fencing Costs			
PSOMAS	\$20,225.00	(\$20,225.00)	\$0.00	Contracted Services			
R.C. Becker & Son	\$108,896.25	(\$108,896.25)	\$0.00	Land Improvements			
Signal Multimedia	\$947.48	(\$947.48)	\$0.00	Advertising			
	\$133,018.73	(\$133,018.73)	\$0.00	Project Totals for 92002-0200000 - Highlands - Site Drainage			
	\$133,018.73		·	Project Totals for 92002-0200000 - Highlands - Site Drainage ers - Site Drainage			
R.C. Becker & Son	\$133,018.73 \$57,805.54		·				
R.C. Becker & Son		92002-045000	00 - Charles Helm (\$0.00)	ers - Site Drainage			
R.C. Becker & Son	\$57,805.54 \$57,805.54	92002-045000 (\$57,805.54) (\$57,805.54)	00 - Charles Helm (\$0.00) (\$0.00)	ers - Site Drainage Land Improvements			
	\$57,805.54 \$57,805.54	92002-045000 (\$57,805.54) (\$57,805.54)	00 - Charles Helm (\$0.00) (\$0.00)	ers - Site Drainage Land Improvements Project Totals for 92002-0450000 - Charles Helmers - Site Drainage			
R.C. Becker & Son	\$57,805.54 \$57,805.54	92002-045000 (\$57,805.54) (\$57,805.54)	00 - Charles Helm (\$0.00) (\$0.00) edarcreek - Surve	ers - Site Drainage Land Improvements Project Totals for 92002-0450000 - Charles Helmers - Site Drainage ey Underground Utilities			
	\$57,805.54 \$57,805.54 92 \$38,500.00	92002-045000 (\$57,805.54) (\$57,805.54) 004-0100000 - C (\$38,500.00) (\$38,500.00)	00 - Charles Helm (\$0.00) (\$0.00) edarcreek - Surve	ers - Site Drainage Land Improvements Project Totals for 92002-0450000 - Charles Helmers - Site Drainage ey Underground Utilities Contracted Services Project Totals for 92004-0100000 - Cedarcreek - Survey Underground Utilities			
PSOMAS	\$57,805.54 \$57,805.54 92 \$38,500.00	92002-045000 (\$57,805.54) (\$57,805.54) 004-0100000 - C (\$38,500.00) (\$38,500.00)	00 - Charles Helm (\$0.00) (\$0.00) edarcreek - Surve \$0.00 \$0.00	ers - Site Drainage Land Improvements Project Totals for 92002-0450000 - Charles Helmers - Site Drainage ey Underground Utilities Contracted Services Project Totals for 92004-0100000 - Cedarcreek - Survey Underground Utilities			
PSOMAS	\$57,805.54 \$57,805.54 \$2 \$38,500.00 \$38,500.00	92002-045000 (\$57,805.54) (\$57,805.54) 004-0100000 - C (\$38,500.00) (\$38,500.00)	00 - Charles Helm (\$0.00) (\$0.00) edarcreek - Surve \$0.00 \$0.00 50000 - Bridgepo \$0.00	ers - Site Drainage Land Improvements Project Totals for 92002-0450000 - Charles Helmers - Site Drainage ey Underground Utilities Contracted Services Project Totals for 92004-0100000 - Cedarcreek - Survey Underground Utilities rt - HVAC EMS			
PSOMAS	\$57,805.54 \$57,805.54 \$22 \$38,500.00 \$38,500.00 \$71,653.00 \$71,653.00	92002-045000 (\$57,805.54) (\$57,805.54) 004-0100000 - C (\$38,500.00) (\$38,500.00) 92006-07 (\$71,653.00) (\$71,653.00)	00 - Charles Helm (\$0.00) (\$0.00) edarcreek - Surve \$0.00 \$0.00 50000 - Bridgepo \$0.00 \$0.00	ers - Site Drainage Land Improvements Project Totals for 92002-0450000 - Charles Helmers - Site Drainage Ey Underground Utilities Contracted Services Project Totals for 92004-0100000 - Cedarcreek - Survey Underground Utilities rt - HVAC EMS HVAC			
PSOMAS American Building Automation, Inc.	\$57,805.54 \$57,805.54 \$22 \$38,500.00 \$38,500.00 \$71,653.00 \$71,653.00	92002-045000 (\$57,805.54) (\$57,805.54) 004-0100000 - C (\$38,500.00) (\$38,500.00) 92006-07 (\$71,653.00) (\$71,653.00)	00 - Charles Helm (\$0.00) (\$0.00) edarcreek - Surve \$0.00 \$0.00 50000 - Bridgepo \$0.00 \$0.00	ers - Site Drainage Land Improvements Project Totals for 92002-0450000 - Charles Helmers - Site Drainage ey Underground Utilities Contracted Services Project Totals for 92004-0100000 - Cedarcreek - Survey Underground Utilities rt - HVAC EMS HVAC Project Totals for 92006-0750000 - Bridgeport - HVAC EMS			
PSOMAS American Building Automation, Inc. Bowie, Arneson, Wiles & Giannone	\$57,805.54 \$57,805.54 92 \$38,500.00 \$38,500.00 \$71,653.00 \$71,653.00	92002-045000 (\$57,805.54) (\$57,805.54) 004-0100000 - C (\$38,500.00) (\$38,500.00) 92006-07 (\$71,653.00) (\$71,653.00)	00 - Charles Helm (\$0.00) (\$0.00) edarcreek - Surve \$0.00 \$0.00 50000 - Bridgepo \$0.00 \$0.00	ers - Site Drainage Land Improvements Project Totals for 92002-0450000 - Charles Helmers - Site Drainage ey Underground Utilities Contracted Services Project Totals for 92004-0100000 - Cedarcreek - Survey Underground Utilities rt - HVAC EMS HVAC Project Totals for 92006-0750000 - Bridgeport - HVAC EMS nteractive Flat Panels Legal/Auditors			
PSOMAS American Building Automation, Inc. Bowie, Arneson, Wiles & Giannone CDW Government, Inc.	\$57,805.54 \$57,805.54 92 \$38,500.00 \$38,500.00 \$71,653.00 \$71,653.00 \$8,733.60	92002-045000 (\$57,805.54) (\$57,805.54) 004-0100000 - Co (\$38,500.00) (\$38,500.00) 92006-07 (\$71,653.00) (\$71,653.00) 92021-0000000 - (\$8,733.60)	00 - Charles Helm (\$0.00) (\$0.00) edarcreek - Surve \$0.00 \$0.00 50000 - Bridgepo \$0.00 \$0.00 District Office - I	ers - Site Drainage Land Improvements Project Totals for 92002-0450000 - Charles Helmers - Site Drainage ey Underground Utilities Contracted Services Project Totals for 92004-0100000 - Cedarcreek - Survey Underground Utilities rt - HVAC EMS HVAC Project Totals for 92006-0750000 - Bridgeport - HVAC EMS nteractive Flat Panels Legal/Auditors			
	\$57,805.54 \$57,805.54 \$22 \$38,500.00 \$38,500.00 \$71,653.00 \$71,653.00 \$8,733.60 \$362.96	92002-045000 (\$57,805.54) (\$57,805.54) 004-0100000 - Co (\$38,500.00) (\$38,500.00) 92006-07 (\$71,653.00) (\$71,653.00) (\$71,653.00) (\$71,653.00) (\$71,653.00) (\$71,653.00) (\$71,653.00)	00 - Charles Helm (\$0.00) (\$0.00) edarcreek - Surve \$0.00 \$0.00 50000 - Bridgepo \$0.00 \$0.00 District Office - I \$0.00 \$0.00	ers - Site Drainage Land Improvements Project Totals for 92002-0450000 - Charles Helmers - Site Drainage ey Underground Utilities Contracted Services Project Totals for 92004-0100000 - Cedarcreek - Survey Underground Utilities rt - HVAC EMS HVAC Project Totals for 92006-0750000 - Bridgeport - HVAC EMS nteractive Flat Panels Legal/Auditors Technology Costs			
PSOMAS American Building Automation, Inc. Bowie, Arneson, Wiles & Giannone CDW Government, Inc. Collaboration Solutions, Inc	\$57,805.54 \$57,805.54 \$22 \$38,500.00 \$38,500.00 \$71,653.00 \$71,653.00 \$71,653.00 \$362.96 \$1,526.00	92002-045000 (\$57,805.54) (\$57,805.54) 004-0100000 - Co (\$38,500.00) (\$38,500.00) (\$71,653.00) (\$71,653.00) (\$71,653.00) (\$8,733.60) (\$362.96) (\$1,526.00)	00 - Charles Helm (\$0.00) (\$0.00) (\$0.00) edarcreek - Surve \$0.00 \$0.00 50000 - Bridgepo \$0.00 \$0.00 District Office - I \$0.00 \$0.00 \$0.00	ers - Site Drainage Land Improvements Project Totals for 92002-0450000 - Charles Helmers - Site Drainage ey Underground Utilities Contracted Services Project Totals for 92004-0100000 - Cedarcreek - Survey Underground Utilities rt - HVAC EMS HVAC Project Totals for 92006-0750000 - Bridgeport - HVAC EMS nteractive Flat Panels Legal/Auditors Technology Costs Technology Costs			

Encumbrances, Expenses and Current Liabilities

Encumbrances, Expenses and Current Liabilities					
VENDOR	ENCUMBRANCE	EXPENDITURE	BALANCE	DESCRIPTION	
		92021-0100000) - Cedarcreek - In	teractive Flat Panels	
CDW Government, Inc.	\$604.95	(\$604.95)	\$0.00	Technology Costs	
Collaboration Solutions, Inc	\$6,104.00	(\$6,104.00)	\$0.00	Technology Costs	
ELB US Inc.	\$152,636.15	(\$152,636.15)	\$0.00	Technology Costs	
	\$159,345.10	(\$159,345.10)	\$0.00	Project Totals for 92021-0100000 - Cedarcreek - Interactive Flat Panels	
92021-0150000 - Emblem - Interactive Flat Panels					
CDW Government, Inc.	\$1,374.40	(\$1,374.40)	\$0.00	Technology Costs	
Collaboration Solutions, Inc	\$10,376.80	(\$10,376.80)	\$0.00	Technology Costs	
ELB US Inc.	\$265,829.00	(\$265,829.00)	\$0.00	Technology Costs	
	\$277,580.20	(\$277,580.20)	\$0.00	Project Totals for 92021-0150000 - Emblem - Interactive Flat Panels	
				eractive Flat Panels	
CDW Government, Inc.	\$574.70	(\$574.70)	\$0.00	Technology Costs	
Collaboration Solutions, Inc	\$5,798.80	(\$5,798.80)	\$0.00	Technology Costs	
ELB US Inc.	\$134,182.75	(\$134,182.75)	·	Technology Costs	
	\$140,556.25	(\$140,556.25)	\$0.00	Project Totals for 92021-0200000 - Highlands - Interactive Flat Panels	
		92021-0250000	- Mountainview - I	nteractive Flat Panels	
CDW Government, Inc.	\$937.67	(\$937.67)	\$0.00	Technology Costs	
Collaboration Solutions, Inc	\$9,461.20	(\$9,461.20)	\$0.00	Technology Costs	
ELB US Inc.	\$249,421.75	(\$249,421.75)		Technology Costs	
	\$259,820.62	(\$259,820.62)	\$0.00	Project Totals for 92021-0250000 - Mountainview - Interactive Flat Panels	
		92021-030000	00 - Rio Vista - Inte	eractive Flat Panels	
CDW Government, Inc.	\$756.19	(\$756.19)	\$0.00	Technology Costs	
Collaboration Solutions, Inc	\$7,630.00	(\$7,630.00)	\$0.00	Technology Costs	
ELB US Inc.	\$181,881.00	(\$181,881.00)	\$0.00	Technology Costs	
	\$190,267.19	(\$190,267.19)	\$0.00	Project Totals for 92021-0300000 - Rio Vista - Interactive Flat Panels	
		92021-035000	00 - Rosedell - Inte	ractive Flat Panels	
CDW Government, Inc.	\$967.92	(\$967.92)	\$0.00	Technology Costs	
Collaboration Solutions, Inc	\$9,766.40	(\$9,766.40)	\$0.00	Technology Costs	
ELB US Inc.	\$239,485.53	(\$239,485.53)	\$0.00	Technology Costs	
	\$250,219.85	(\$250,219.85)	\$0.00	Project Totals for 92021-0350000 - Rosedell - Interactive Flat Panels	
		92021-0400000	- Santa Clarita - Ir	iteractive Flat Panels	
CDW Government, Inc.	\$695.69	(\$695.69)	\$0.00	Technology Costs	

\$0.00 Technology Costs

\$0.00 Technology Costs

\$7,019.60

\$185,531.75

(\$7,019.60)

(\$185,531.75)

Collaboration Solutions, Inc

ELB US Inc.

	Encumbrances, Expenses and Current Liabilities					
VENDOR	ENCUMBRANCE	EXPENDITURE	BALANCE	DESCRIPTION		
	\$193,247.04	(\$193,247.04)	\$0.00	Project Totals for 92021-0400000 - Santa Clarita - Interactive Flat Panels		
		92021-0450000 -	Charles Helmers -	Interactive Flat Panels		
CDW Government, Inc.	\$907.43	(\$907.43)	\$0.00	Technology Costs		
Collaboration Solutions, Inc	\$9,156.00	(\$9,156.00)	\$0.00	Technology Costs		
ELB US Inc.	\$229,678.00	(\$229,678.00)	\$0.00	Technology Costs		
	\$239,741.43	(\$239,741.43)	\$0.00	Project Totals for 92021-0450000 - Charles Helmers - Interactive Flat Panels		
	92021-0500000 - Skyblue Mesa - Interactive Flat Panels					
CDW Government, Inc.	\$756.19	(\$756.19)	\$0.00			
Collaboration Solutions, Inc	\$7,630.00	(\$7,630.00)	\$0.00	Technology Costs		
ELB US Inc.	\$163,985.00	(\$163,985.00)	\$0.00	Technology Costs		
	\$172,371.19	(\$172,371.19)	\$0.00	Project Totals for 92021-0500000 - Skyblue Mesa - Interactive Flat Panels		
92021-0550000 - James Foster - Interactive Flat Panels						
CDW Government, Inc.	\$725.94	(\$725.94)	\$0.00	Technology Costs		
Collaboration Solutions, Inc	\$7,324.80	(\$7,324.80)	\$0.00	Technology Costs		
ELB US Inc.	\$186,782.00	(\$186,782.00)	\$0.00	Technology Costs		
	\$194,832.74	(\$194,832.74)	\$0.00	Project Totals for 92021-0550000 - James Foster - Interactive Flat Panels		
		92021-0650000	- Plum Canvon - I	nteractive Flat Panels		
CDW Government, Inc.	\$786.44	(\$786.44)	\$0.00			
Collaboration Solutions, Inc	\$7,935.20	(\$7,935.20)	\$0.00	Technology Costs		
ELB US Inc.	\$189,480.00	(\$189,480.00)	\$0.00	Technology Costs		
	\$198,201.64	(\$198,201.64)		Project Totals for 92021-0650000 - Plum Canyon - Interactive Flat Panels		
		02024 070000	O Novile Doule Int	Lavastina Flat Danala		
0000				teractive Flat Panels		
CDW Government, Inc.	\$937.67	(\$937.67)		Technology Costs		
Collaboration Solutions, Inc	\$9,461.20	(\$9,461.20)	\$0.00	Technology Costs		
ELB US Inc.	\$222,079.00	(\$222,079.00)	\$0.00	Technology Costs		
	\$232,477.87	(\$232,477.87)	\$0.00	Project Totals for 92021-0700000 - North Park - Interactive Flat Panels		
		92021-075000	0 - Bridgeport - Int	teractive Flat Panels		
CDW Government, Inc.	\$1,058.66	(\$1,058.66)	\$0.00	Technology Costs		
Collaboration Solutions, Inc	\$10,682.00	(\$10,682.00)	\$0.00	Technology Costs		
ELB US Inc.	\$259,915.76	(\$259,915.76)	\$0.00	<u></u>		
	\$271,656.42	(\$271,656.42)	\$0.00	Project Totals for 92021-0750000 - Bridgeport - Interactive Flat Panels		
		92021-08000)00 - Tesoro - Inte	ractive Flat Panels		
CDW Government, Inc.	\$725.94	(\$725.94)	\$0.00	Technology Costs		
, , ,	,,,,,,,,,,,,,,,,,,,,,,,,,,,,,,,,,,,,,,,	(, 1010 1)				

VENDOR	ENCUMBRANCE	EXPENDITURE	BALANCE	DESCRIPTION			
Collaboration Solutions, Inc	\$7,324.80	(\$7,324.80)	\$0.00	Technology Costs			
ELB US Inc.	\$182,081.00	(\$182,081.00)	\$0.00	Technology Costs			
	\$190,131.74	(\$190,131.74)	\$0.00	Project Totals for 92021-0800000 - Tesoro - Interactive Flat Panels			
92021-0850000 - West Creek - Interactive Flat Panels							
CDW Government, Inc.	\$1,028.42	(\$1,028.42)	\$0.00	Technology Costs			
Collaboration Solutions, Inc	\$10,376.80	(\$10,376.80)	\$0.00				
ELB US Inc.	\$284,220.00	(\$284,220.00)	\$0.00	Technology Costs			
	\$295,625.22	(\$295,625.22)	\$0.00	Project Totals for 92021-0850000 - West Creek - Interactive Flat Panels			
	92022-0000000 - District Office New Servers & Power Upgrade for IT						
Sigmanet, Inc	\$216,159.39	(\$216,159.39)	\$0.00	Technology Costs			
	\$216,159.39	(\$216,159.39)	\$0.00	Project Totals for 92022-0000000 - District Office New Servers & Power Upgrade for IT			
	930			for District Office 2nd Floor			
Pacific Mechanical Service, Inc.	\$10,850.00	(\$10,850.00)	•	HVAC			
	\$10,850.00	(\$10,850.00)	\$0.00	Project Totals for 93001-0000000 - HVAC Zone Upgrade for District Office 2nd Floor			
		93002-0550000	- James Foster	Activity & Turf Areas			
Dave Bang Associates, Inc. Of California	\$47,314.08	\$0.00	\$47,314.08	Furniture & Equipment			
	\$47,314.08	\$0.00	\$47,314.08	Project Totals for 93002-0550000 - James Foster - Activity & Turf Areas			
93002-0700000 - North Park - Activity & Turf Areas							
		93002-070000	00 - North Park - A	ctivity & Turf Areas			
Dave Bang Associates, Inc. Of California	\$110,005.83	93002-070000	00 - North Park - A \$110,005.83				
Dave Bang Associates, Inc. Of California	\$110,005.83 \$110,005.83		\$110,005.83				
Dave Bang Associates, Inc. Of California	\$110,005.83	\$0.00 \$0.00	\$110,005.83 \$110,005.83	Furniture & Equipment			
Dave Bang Associates, Inc. Of California Mission Paving & Sealing	\$110,005.83	\$0.00 \$0.00	\$110,005.83 \$110,005.83	Furniture & Equipment Project Totals for 93002-0700000 - North Park - Activity & Turf Areas Concrete Pavement - Play C			
	\$110,005.83 9300	\$0.00 \$0.00 3-0250000 - Moun	\$110,005.83 \$110,005.83 tainview - Asphalt \$16,664.00	Furniture & Equipment Project Totals for 93002-0700000 - North Park - Activity & Turf Areas Concrete Pavement - Play C Paving & Sealing			
	\$110,005.83 9300 \$16,664.00 \$16,664.00	\$0.00 \$0.00 3-0250000 - Moun \$0.00 \$0.00	\$110,005.83 \$110,005.83 tainview - Asphalt \$16,664.00 \$16,664.00	Furniture & Equipment Project Totals for 93002-0700000 - North Park - Activity & Turf Areas Concrete Pavement - Play C Paving & Sealing			
	\$110,005.83 9300 \$16,664.00 \$16,664.00	\$0.00 \$0.00 3-0250000 - Moun \$0.00 \$0.00	\$110,005.83 \$110,005.83 tainview - Asphalt \$16,664.00 \$16,664.00	Furniture & Equipment Project Totals for 93002-0700000 - North Park - Activity & Turf Areas Concrete Pavement - Play C Paving & Sealing Project Totals for 93003-0250000 - Mountainview - Asphalt Concrete Pavement - Play C crete Pavement - Play Court Paving & Sealing			
Mission Paving & Sealing	\$110,005.83 9300 \$16,664.00 \$16,664.00	\$0.00 \$0.00 3-0250000 - Moun \$0.00 \$0.00	\$110,005.83 \$110,005.83 tainview - Asphalt \$16,664.00 \$16,664.00	Furniture & Equipment Project Totals for 93002-0700000 - North Park - Activity & Turf Areas Concrete Pavement - Play C Paving & Sealing Project Totals for 93003-0250000 - Mountainview - Asphalt Concrete Pavement - Play C acrete Pavement - Play Court			
Mission Paving & Sealing	\$110,005.83 9300 \$16,664.00 \$16,664.00 9300 \$20,655.00 \$20,655.00	\$0.00 \$0.00 3-0250000 - Moun \$0.00 \$0.00 \$0.00 \$0.00 \$0.00	\$110,005.83 \$110,005.83 tainview - Asphalt \$16,664.00 \$16,664.00 (ista - Asphalt/Con \$20,655.00 \$20,655.00	Furniture & Equipment Project Totals for 93002-0700000 - North Park - Activity & Turf Areas Concrete Pavement - Play C Paving & Sealing Project Totals for 93003-0250000 - Mountainview - Asphalt Concrete Pavement - Play C crete Pavement - Play Court Paving & Sealing			
Mission Paving & Sealing	\$110,005.83 9300 \$16,664.00 \$16,664.00 9300 \$20,655.00 \$20,655.00	\$0.00 \$0.00 3-0250000 - Moun \$0.00 \$0.00 \$0.00 \$0.00 \$0.00	\$110,005.83 \$110,005.83 tainview - Asphalt \$16,664.00 \$16,664.00 (ista - Asphalt/Con \$20,655.00 \$20,655.00	Furniture & Equipment Project Totals for 93002-0700000 - North Park - Activity & Turf Areas Concrete Pavement - Play C Paving & Sealing Project Totals for 93003-0250000 - Mountainview - Asphalt Concrete Pavement - Play C acrete Pavement - Play Court Paving & Sealing Project Totals for 93003-0300000 - Rio Vista - Asphalt/Concrete Pavement - Play Court Concrete Pavement - Play C			

93003-0450000 - Charles Helmers - Asphalt/Concrete Pavement - Play

Encumbrances, Expenses and Current Liabilities

VENDOR	ENCUMBRANCE	EXPENDITURE	BALANCE	DESCRIPTION
Mission Paving & Sealing	\$13,665.00	\$0.00	\$13,665.00	Paving & Sealing
	\$13,665.00	\$0.00	\$13,665.00	Project Totals for 93003-0450000 - Charles Helmers - Asphalt/Concrete Pavement - Play

93003-0750000 - Bridgeport - Asphalt/Concrete Pavement - Play Cour

Mission Paving & Sealing	\$18,500.00	\$0.00	\$18,500.00	Paving & Sealing
	¥10,000	*****	¥110,000100	gg
	\$18,500.00	\$0.00	\$18.500.00	Project Totals for 93003-0750000 - Bridgeport - Asphalt/Concrete Pavement - Play Cour
	¥ ,	70.00	T	· · · · · · · · · · · · · · · · · ·

93004-0750000 - Bridgeport - Shade Structure

	▼ ·				
ARC Document Solutions, Llc	\$403.30	(\$403.30)	\$0.00	Contracted Services	
GHM Construction & Engineering	\$14,973.00	(\$14,973.00)	\$0.00	General Contractor	
Greenshine New Energy	\$22,228.78	(\$22,228.78)	\$0.00	Solar Light Poles Providers	
Mark Beall & Associates	\$15,390.00	(\$2,790.00)	\$12,600.00	Landscape Architecture	
Nv5 West, Inc	\$9,299.00	(\$4,854.00)	\$4,445.00	Other Construction Costs	
Shade Structures	\$89,790.00	(\$89,790.00)	\$0.00	Shade Structure Contractor	
The Nazerian Group	\$18,584.00	(\$18,584.00)	\$0.00	Construction Costs	
Valley	\$2,500.00	(\$2,500.00)	\$0.00	Pest Control	
	\$173,168.08	(\$156,123.08)	\$17,045.00	Project Totals for 93004-0750000 - Bridgeport - Shade Structure	

93006-0200000 - Highlands - New Flex Classroom

ARC Document Solutions, Llc	\$668.33	(\$668.33)	\$0.00	Contracted Services
California Geological Survey	\$3,600.00	(\$3,600.00)	\$0.00	Other Construction Costs
Division Of The State Architect	\$9,110.00	(\$9,110.00)	\$0.00	Plan Check Fees
Fire Ace Inc	\$175.00	(\$175.00)	\$0.00	Fire Protection
HMC Architects, Inc	\$21,060.00	(\$11,805.75)	\$9,254.25	Architect Fees
JTS Modular	\$590,000.00	\$0.00	\$590,000.00	Portable/Modular Building Designer/Builder
Koury Engineering & Testing	\$10,600.00	(\$10,600.00)	\$0.00	Testing & Surveys
Leach Group Inc.	\$5,150.00	\$0.00	\$5,150.00	DSA In-plant Inspector
Placeworks, Inc.	\$5,077.00	(\$5,077.00)	\$0.00	CEQA Consultant
PSOMAS	\$38,500.00	(\$38,500.00)	\$0.00	Contracted Services
The Signal	\$1,669.60	(\$1,669.60)	\$0.00	Advertising
	\$685,609.93	(\$81,205.68)	\$604,404.25	Project Totals for 93006-0200000 - Highlands - New Flex Classroom

93006-0250000 - Mountainview - New Flex Classroom

Gonzalez Goodale Architects	\$21,060.00	(\$1,518.75)	\$19,541.25	Architect Fees
Koury Engineering & Testing	\$10,600.00	(\$10,600.00)	\$0.00	Testing & Surveys
Placeworks, Inc.	\$5,077.00	(\$5,077.00)	\$0.00	CEQA Consultant
PSOMAS	\$42,000.00	(\$42,000.00)	\$0.00	Contracted Services
	\$78,737.00	(\$59,195.75)	\$19,541.25	Project Totals for 93006-0250000 - Mountainview - New Flex Classroom

93006-0300000 - Rio Vista - New Flex Classroom

Encumbrances, Expenses and Current Liabilities

VENDOR	ENCUMBRANCE	EXPENDITURE	BALANCE	DESCRIPTION		
PSOMAS	\$42,000.00	(\$42,000.00)	\$0.00	Contracted Services		
	\$42,000.00	(\$42,000.00)	\$0.00	Project Totals for 93006-0300000 - Rio Vista - New Flex Classroom		
		03006-03500	MO - Posodoll - No	ew Flex Classroom		
ARC Document Solutions, Llc	\$91.37	(\$91.37)	\$0.00 \$0.00	Contracted Services		
HMC Architects, Inc	\$303.75	(\$303.75)	\$0.00	Architect Fees		
PSOMAS	\$38,500.00	(\$38,500.00)	\$0.00	Contracted Services		
	\$38,895.12	(\$38,895.12)	\$0.00	Project Totals for 93006-0350000 - Rosedell - New Flex Classroom		
		-) - Santa Clarita - I	New Flex Classroom		
Gonzalez Goodale Architects	\$21,060.00	(\$2,025.00)	\$19,035.00	Architect Fees		
Koury Engineering & Testing	\$7,733.34	(\$7,733.34)	\$0.00	Testing & Surveys		
Placeworks. Inc.	\$3,048.50	(\$3,048.50)	\$0.00	CEQA Consultant		
PSOMAS	\$38,500.00	(\$38,500.00)	\$0.00	Contracted Services		
Verde Design	\$0.00	\$0.00	\$0.00	Landscape Designer		
	\$70,341.84	(\$51,306.84)	\$19,035.00	Project Totals for 93006-0400000 - Santa Clarita - New Flex Classroom		
PSOMAS	\$39,000.00	93006-0450000 - (\$39,000.00)	Charles Helmers	- New Flex Classroom Contracted Services		
	\$39,000.00	(\$39,000.00)	\$0.00	Project Totals for 93006-0450000 - Charles Helmers - New Flex Classroom		
		93006-0500000	- Skyblue Mesa -	New Flex Classroom		
PSOMAS	\$35,500.00	(\$35,500.00)	\$0.00	Contracted Services		
	\$35,500.00	(\$35,500.00)	\$0.00	Project Totals for 93006-0500000 - Skyblue Mesa - New Flex Classroom		
		93006-070000	00 - North Park - N	ew Flex Classroom		
PSOMAS	\$42,000.00	(\$42,000.00)	\$0.00	Contracted Services		
	\$42,000.00	(\$42,000.00)	\$0.00	Project Totals for 93006-0700000 - North Park - New Flex Classroom		
		93006-075000	00 - Bridgeport - N	ew Flex Classroom		
PSOMAS	\$39,000.00	(\$39,000.00)	\$0.00	Contracted Services		
	\$39,000.00	(\$39,000.00)	\$0.00	Project Totals for 93006-0750000 - Bridgeport - New Flex Classroom		
		93006-0800	000 - Tesoro - Nev	w Flex Classroom		
PSOMAS	\$36,000.00	(\$36,000.00)	\$0.00	Contracted Services		
	\$36,000.00	(\$36,000.00)	\$0.00	Project Totals for 93006-0800000 - Tesoro - New Flex Classroom		
93008-0250000 - Mountainview - Asphalt Concrete Pavement (Parking)						

\$24,996.00 | Paving & Sealing

\$24,996.00

\$0.00

Mission Paving & Sealing

Encumbrances, Expenses and Current Liabilities							
VENDOR	ENCUMBRANCE	EXPENDITURE	BALANCE	DESCRIPTION			
	\$24,996.00	\$0.00	\$24,996.00	Project Totals for 93008-0250000 - Mountainview - Asphalt Concrete Pavement (Parking)			
	004	000 000000 B'-	Vista Assilation	December (Post in a)			
			·	oncrete Pavement (Parking)			
Mission Paving & Sealing	\$13,770.00	\$0.00		Paving & Sealing			
	\$13,770.00	\$0.00	\$13,770.00	Project Totals for 93008-0300000 - Rio Vista - Asphalt Concrete Pavement (Parking)			
93008-0450000 - Charles Helmers - Asphalt Concrete Pavement (Parki							
Mission Paving & Sealing	\$9,110.00	\$0.00	\$9,110.00	Paving & Sealing			
	\$9,110.00	\$0.00	\$9,110.00	Project Totals for 93008-0450000 - Charles Helmers - Asphalt Concrete Pavement (Parki			
93009-0070000 - Maintenance & Operations - Roof Replacement							
Affordable Inspections	\$975.00	(\$975.00)		Inspection Costs			
National Roofing Consultants, Inc.	\$5,450.00	(\$5,450.00)		Roofing Consultants			
Rey-Crest Construction	\$94,100.00	(\$94,100.00)		Roofing & Waterproofing Installer			
	\$100,525.00	(\$100,525.00)	\$0.00	Project Totals for 93009-0070000 - Maintenance & Operations - Roof Replacement			
		93009-025000	0 - Mountainview	- Roof Replacement			
Affordable Inspections	\$9,405.00	(\$8,550.00)	\$855.00	Inspection Costs			
ARC Document Solutions, Llc	\$22.94	(\$22.94)	\$0.00	Contracted Services			
Golden State Labor	\$2,486.50	(\$2,486.50)	\$0.00	Contracted Services			
National Roofing Consultants, Inc.	\$19,700.00	(\$6,100.00)	\$13,600.00	Roofing Consultants			
Pacific Single Ply Inc.	\$1,092,421.00	(\$183,915.00)	\$908,506.00	Roofing Contractor			
Plumbing Authority	\$822.00	(\$822.00)	\$0.00	Plumbing Costs			
Signal Multimedia	\$2,785.40	(\$2,785.40)	\$0.00	Advertising			
	\$1,127,642.84	(\$204,681.84)	\$922,961.00	Project Totals for 93009-0250000 - Mountainview - Roof Replacement			
		93013-0	400000 - Santa Cla	arita - Flooring			
Floor Connection, Inc.	\$37,893.27	\$0.00	\$37,893.27	Flooring Costs			
	\$37,893.27	\$0.00	\$37,893.27	Project Totals for 93013-0400000 - Santa Clarita - Flooring			
	9:	3013-0450000 - Ch	arles Helmers - U	pper/Lower Pods Flooring			
Floor Connection, Inc.	\$28,217.40	(\$28,217.40)	\$0.00	Flooring Costs			
Reliable Floor Covering, Inc.	\$27,282.00	(\$27,282.00)	\$0.00	Flooring Costs			
	\$55,499.40	(\$55,499.40)	\$0.00	Project Totals for 93013-0450000 - Charles Helmers - Upper/Lower Pods Flooring			

Floor Connection, Inc.	\$32,872.45	\$0.00	\$32,872.45	Flooring Costs
	\$32,872.45	\$0.00	\$32,872.45	Project Totals for 93013-0500000 - Skyblue Mesa - Flooring

Encumbrances, Expenses and Current Liabilities								
VENDOR	ENCUMBRANCE	EXPENDITURE	BALANCE	DESCRIPTION				
93013-0700000 - North Park - Flooring								
Floor Connection, Inc.	\$46,230.87	\$0.00	\$46,230.87	Flooring Costs				
	\$46,230.87	\$0.00	\$46,230.87	Project Totals for 93013-0700000 - North Park - Flooring				
	93013-0750000 - Bridgeport - Building A Flooring							
Floor Connection, Inc.	\$133,467.86	(\$67,037.77)	<u> </u>	Flooring Costs				
Reliable Floor Covering, Inc.	\$47,292.00	(\$47,292.00)	\$0.00	Flooring Costs				
Renable Floor Governig, inc.	\$180,759.86	(\$114,329.77)	<u>`</u>	Project Totals for 93013-0750000 - Bridgeport - Building A Flooring				
	\$100,100.00	(\$114,020117)	+00,100.00	Troject rotate for econo or cooks Emagopett Editating / Trocking				
	9301	5-0070000 - Main	tenance & Operat	ions - Interior/Exterior Paint				
Cali Painting Inc.	\$31,800.00	\$0.00	\$31,800.00	Painting Costs				
	\$31,800.00	\$0.00	\$31,800.00	Project Totals for 93015-0070000 - Maintenance & Operations - Interior/Exterior Paint				
		93015-0400000	- Santa Clarita - I	nterior/Exterior Paint				
Cali Painting Inc.	\$23,800.00	\$0.00	\$23,800.00	Painting Costs				
	\$23,800.00	\$0.00	\$23,800.00	Project Totals for 93015-0400000 - Santa Clarita - Interior/Exterior Paint				
		93015-0500000	- Skyblue Mesa - I	Interior/Exterior Paint				
Prime Painting Contractors, Inc.	\$53,000.00	\$0.00	\$53,000.00	Painting Costs				
	\$53,000.00	\$0.00	\$53,000.00	Project Totals for 93015-0500000 - Skyblue Mesa - Interior/Exterior Paint				
		93015-0550000	- James Foster - I	nterior/Exterior Paint				
Mariscal Painting	\$54,600.00	(\$54,600.00)	\$0.00	Painting Costs				
	\$54,600.00	(\$54,600.00)	\$0.00	Project Totals for 93015-0550000 - James Foster - Interior/Exterior Paint				
	93031-0250000 - Mountainview - Replace Exterior Door Locks & Hardw							
Dan Lyman Construction	\$102,500.00	(\$102,500.00)	\$0.00	Door and Door Lock Installer				
	\$102,500.00	(\$102,500.00)	\$0.00	Project Totals for 93031-0250000 - Mountainview - Replace Exterior Door Locks & Hardw				
93033-0700000 - North Park - Vinyl Wall Fabric replacement								
Excel Acoustics	\$27,533.00	(\$8,763.51)	\$18,769.49	Ceiling Contractor				
	\$27,533.00	(\$8,763.51)	\$18,769.49	Project Totals for 93033-0700000 - North Park - Vinyl Wall Fabric replacement				
93035-0350000 - Rosedell - Classroom Building Addition								
HMC Architects, Inc	\$333,268.00	\$0.00	\$333,268.00	Architect Fees				
	\$333,268.00	\$0.00	\$333,268.00	Project Totals for 93035-0350000 - Rosedell - Classroom Building Addition				
	930)35-0450000 - Cha	ırles Helmers - Cla	assroom Building Addition				
ARC Document Solutions, Llc	\$245.28	(\$245.28)		Contracted Services				
·		, ,						

Encumbrances, Expenses and Current Liabilities

VENDOR	ENCUMBRANCE	EXPENDITURE	BALANCE	DESCRIPTION
SGH Architects	\$412,503.52	(\$7,932.76)	\$404,570.76	Architect Fees
	\$412,748.80	(\$8,178.04)	\$404,570.76	Project Totals for 93035-0450000 - Charles Helmers - Classroom Building Addition

93038-0100000 - Cedarcreek - New Multipurpose Building

, , ,			·	
ARC Document Solutions, Llc	\$129.29	(\$129.29)	\$0.00	Contracted Services
California Geological Survey	\$3,600.00	(\$3,600.00)	\$0.00	Other Construction Costs
County Of Los Angeles	\$1,530.00	(\$1,530.00)	\$0.00	Permits & Fees
Division Of The State Architect	\$65,190.00	(\$65,190.00)	\$0.00	Plan Check Fees
Fire Ace Inc	\$350.00	(\$350.00)	\$0.00	Fire Protection
Placeworks, Inc.	\$6,097.00	(\$6,097.00)	\$0.00	CEQA Consultant
RMA Geoscience	\$0.00	\$0.00	\$0.00	Geotechnical Costs
RMA Group	\$14,135.00	(\$14,135.00)	\$0.00	Geotechnical Services Consultant
SGH Architects	\$239,720.00	(\$126,198.76)	\$113,521.24	Architect Fees
	\$330,751.29	(\$217,230.05)	\$113,521.24	Project Totals for 93038-0100000 - Cedarcreek - New Multipurpose Building

98301-0000000 - Charles Helmers - HVAC/Roof/Fire Alarm

Balfour Beatty Construction	\$3,406,300.41	(\$3,406,300.41)	\$0.00	Construction Costs
Bowie, Arneson, Wiles & Giannone	\$13,497.75	(\$13,497.75)	\$0.00	Legal/Auditors
Ca Department Of Education	\$1,680.00	(\$1,680.00)	\$0.00	Plan Check Fees
Carmichael-Kemp	\$272,236.11	(\$272,236.11)	\$0.00	Architect Fees
Division Of The State Architect	\$27,895.80	(\$27,895.80)	\$0.00	Plan Check Fees
Machado Environmental	\$0.00	\$0.00	\$0.00	Environmental Costs
McCarthy Inspection Services, Inc	\$82,041.33	(\$82,041.33)	(\$0.00)	DSA Inspector
Nv5 West, Inc	\$5,168.50	(\$5,168.50)	\$0.00	Other Construction Costs
Office Depot	\$0.00	\$0.00	\$0.00	Materials and Supplies
Reliable Floor Covering, Inc.	\$0.00	\$0.00	\$0.00	Flooring Costs
Santa Clarita Valley School Food Service	\$0.00	\$0.00	\$0.00	Contracted Services
	\$3,808,819.90	(\$3,808,819.90)	\$0.00	Project Totals for 98301-0000000 - Charles Helmers - HVAC/Roof/Fire Alarm

Salaries & Benefits - Measure EE Staff

CALPERS	\$35,112.01	(\$35,112.01)	\$0.00	District Support Costs
Keenan & Associates	\$349.92	(\$349.92)	\$0.00	District Support Costs
Metropolitan Life Ins. Co.	\$487.37	(\$487.37)	\$0.00	District Support Costs
SIRMA III	\$13,619.31	(\$13,619.31)	\$0.00	District Support Costs
Standard Insurance Co	\$3,146.56	(\$3,146.56)	\$0.00	District Support Costs
State of California	\$112.96	(\$112.96)	\$0.00	District Support Costs
S.U.S.D.	\$1,034,064.97	(\$1,034,064.97)	\$0.00	District Support Costs
	\$1,086,893.10	(\$1,086,893.10)	\$0.00	Project Totals for Salaries & Benefits - Measure EE Staff

	\$19,995,621.99	(\$16,700,327.43)	\$3,295,294.56	District Grand Totals for Saugus Union School District (for selected data)