SAUGUS UNION SCHOOL DISTRICT

2014 General Obligation Bond Authorization

Measure EE









Citizen's Oversight Committee Report

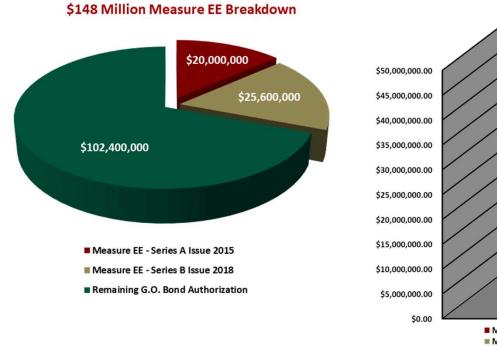
February 6, 2020

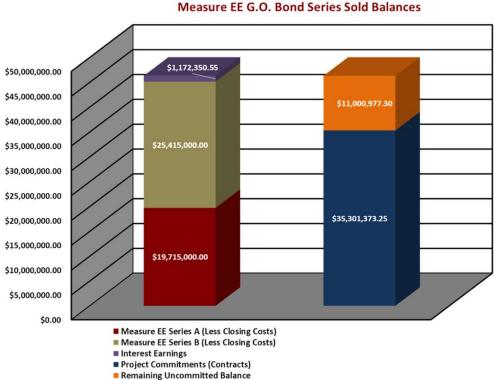
Committee Members:

Robert Aholt, Patricia Conwell, Lisa Eichman, John Estrada, Jason Warren Gibbs, Paul Lin, Collin Schoenfeld, Paul Travis, Judy Umeck

Measure EE Overview

On November 4, 2014, the voters of the Saugus Union School District (the "District") authorized Measure EE under the Proposition 39 statutes. Measure EE authorized the issuance of \$148 million in General Obligation Bonds (the "Bonds"). The proceeds of the Bonds are intended to be used to improve District schools by upgrading instructional classrooms, improving school safety and security, repairing/replacing deteriorated roofs, lighting and electrical systems where needed.









Priority School Project Budget Estimates & Commitments

ONGOING PROJECTS						
No.	Project #	District Project Name	Budget Estimate	Commitments Encumbrance	Expenditures	Remaining Commitments Balance
1	Future Projects	Future Projects	75,292,320.22	0.00	0.00	0.00
2	00000	Bond Project Support (FY 19/20)	175,000.00	44,044.02	(23,973.50)	20,070.52
3	90002	State New Const. & Mod. Eligibility	100,000.00	100,000.00	(85,995.00)	14,005.00
4	90005	Window Tint (Santa Clarita)	1,000.00	779.07	0.00	779.07
5	90007	Landscaping (Bridgeport & Cedarcreek)	1,400,000.00	169,320.96	(91,506.59)	77,814.37
6	91001	Security System Upgrade - Exterior Door Locks (HE,PL,SC)	910,000.00	895,713.18	(728,933.60)	166,779.58
7	91001	Security System Upgrade - Exterior Door Locks - Phase II (7 Sites)	720,000.00	691,324.74	0.00	691,324.74
8	91005	Site Fencing (Highlands, Plum Canyon)	55,000.00	53,066.00	(1,311.01)	51,754.99
9	91006	Fire Alarm Replacement (Santa Clarita)	400,000.00	41,670.72	(13,422.78)	28,247.94
10	91007	Single Point of Entry & Admin Building Remodel (Cedarcreek)	1,687,500.00	2,970.00	(2,970.00)	0.00
11	91009	Communication System/P.A. (Helmers)	35,000.00	34,735.40	(23,591.28)	11,144.12
12	91011	Seismic Upgrade (Rio Vista)	40,000.00	34,788.00	(15,653.15)	19,134.85
13	92008	HVAC (Rio Vista)	75,000.00	70,326.06	(45,726.06)	24,600.00
14	93002	Activity & Turf Areas (Bridgeport, Highlands, North Park, Rio Vista)	491,640.00	419,980.42	(101,310.58)	318,669.84
15	93003	Asphalt Concrete Pavement - Play Courts (Santa Clarita)	116,900.00	93,600.00	0.00	93,600.00
16	93004	Shade Structure (Cedarcreek, Charles Helmers)	135,000.00	18,564.50	0.00	18,564.50
17	93004	Shade Structure - Phase II (Bridgeport)	115,000.00	24,557.50	0.00	24,557.50
18	93006	New Stand Alone Flex Classroom (6 Sites)	2,985,000.00	983,453.34	(488,508.84)	494,944.50
19	93008	Asphalt Concrete Pavement - Parking Lots (Highlands, Santa Clarita)	840,000.00	408,555.44	(285,531.87)	123,023.57
20	93013	Flooring Projects (Highlands, James Foster, North Park, Santa Clarita)	336,300.00	245,555.02	(165,053.07)	80,501.95
21	93015	Interior/Exterior Painting (Bridgeport, North Park)	160,000.00	134,478.72	(10,028.72)	124,450.00
22	93035	Classroom Building Addition (Rosedell, Helmers, Plum Canyon)	33,500,000.00	11,574,486.14	(1,202,265.35)	10,372,220.79
23	93036	Modernize Existing Permanent Building (Highlands)	3,600,000.00	340,600.00	0.00	340,600.00
24	93038	New Multipurpose Building (Cedarcreek)	6,357,500.00	637,294.29	(331,957.54)	305,336.75
25	Salaries & Benefits	Measure EE Staff (FY 19/20)	400,000.00	209,669.95	(209,669.95)	0.00
26	COMPLETE	**COMPLETED PROJECTS	\$18,071,839.78	\$18,071,839.78	(\$18,061,424.54)	\$10,415.24
		*** GRAND TOTALS :	<u>\$148,000,000.00</u>	<u>\$35,301,373.25</u>	(\$21,888,833.43)	\$13,412,539.82

^{*} All records per District data as of 01/15/2020





^{**} Completed projects detailed starting on Page 41

^{***} Does not include interest earned

Project updates

Project Update Since Last COC Meeting on November 7, 2019

Bridgeport Elementary School Project Pictures



Activity & Turf Areas

During Construction

Remove sand and replace with rubber matting.



Bridgeport Elementary School Project Pictures




Flooring Project Complete

Remove and replace kindergarten flooring.









Bridgeport Elementary School Project Pictures



Landscaping During Construction

Modernization of the Quad Area.







Bridgeport Elementary School Project Pictures



Landscaping Project Complete

Modernization of the Quad Area.











Bridgeport Elementary School Project Pictures



Painting During Construction

Paint the exterior of school.





Highlands Elementary School Project Pictures



Activity & Turf Areas

During Construction

Remove sand and replace with rubber matting.



Highlands Elementary School Project Pictures



Activity & Turf Areas

Project Complete

Remove sand and replace with rubber matting.



Highlands Elementary School Project Pictures




Asphalt Concrete Pavement - Parking Lots

Project Complete

Portables were removed & asphalt was repaired. Curbs & stripes were added to create 11 new parking spaces.






Highlands Elementary School Project Pictures



Flooring During Construction







Highlands Elementary School Project Pictures



Flooring Project Complete






James Foster Elementary School Project Pictures



Flooring Before Construction

Remove and replace flooring in the kitchen.





James Foster Elementary School Project Pictures



Flooring During Construction

Remove and replace flooring in the kitchen.







James Foster Elementary School Project Pictures



Flooring Before Construction










James Foster Elementary School Project Pictures




Flooring During Construction










James Foster Elementary School Project Pictures



Flooring Project Complete







James Foster Elementary School Project Pictures



Flooring Project Complete






James Foster Elementary School Project Pictures



Flooring During Construction

Remove and replace flooring in Room 7.




James Foster Elementary School Project Pictures



Painting During Construction

Paint the kitchen.



James Foster Elementary School Project Pictures



Painting During Construction

Paint the MPR.










James Foster Elementary School Project Pictures



Painting Project Complete

Paint the MPR.







Mountainview Elementary School Project Pictures



Flooring Project Complete

Remove and replace flooring in rooms 34 and 38.





North Park Elementary School Project Pictures



Activity & Turf Areas

During Construction

Widen access from the playground to the lunch area.





North Park Elementary School Project Pictures



Flooring Before Construction

Remove and replace flooring for corridors in the 4 classroom buildings.



North Park Elementary School Project Pictures



Flooring During Construction

Remove and replace flooring for corridors in the 4 classroom buildings.



Plum Canyon Elementary School Project Pictures



Classroom Building Addition

During Construction

New construction to build a 10 classroom building, including a flex classroom, outdoor learning area and ADA parking.









Plum Canyon Elementary School Project Pictures



Classroom Building Addition

During Construction

New construction to build a 10 classroom building, including a flex classroom, outdoor learning area and ADA parking.





Rio Vista Elementary School Project Pictures



Activity & Turf Areas

During Construction

Remove sand and replace with rubber matting.



Rio Vista Elementary School Project Pictures



Activity & Turf Areas

Project Complete

Remove sand and replace with rubber matting.



Rio Vista Elementary School Project Pictures



HVAC During Construction

Remove and replace HVAC in Building D.





Santa Clarita Elementary School Project Pictures



Asphalt Concrete Pavement - Parking Lots

Project Complete

New construction to reconfigure drop off and pickup area, creating 20 new parking spaces. Fencing was removed and replaced.








Santa Clarita Elementary School Project Pictures




Asphalt Concrete Pavement - Parking Lots

Project Complete

New construction to reconfigure drop off and pickup area, creating 20 new parking spaces. Fencing was removed and replaced.





Ongoing Projects

Ongoing Measure EE Projects





	WINDOW TINT/BLINDS PROJECTS						
No.	Project Number	District School Campus Name	Budget Estimate	Project Commitments	Remaining Budget		
1	90005-0400000	Santa Clarita - Window Tint/Blinds	1,000.00	779.07	220.93		
		TOTAL:	<u>\$1,000.00</u>	<u>\$779.07</u>	<u>\$220.93</u>		

	LANDSCAPING PROJECTS							
No.	Project Number	District School Campus Name	Budget Estimate	Project Commitments	Remaining Budget			
1	90007-0100000	Cedarcreek - Landscaping	750,000.00	57,847.50	692,152.50			
2	90007-0750000	Bridgeport - Landscaping	650,000.00	111,473.46	538,526.54			
	-	TOTAL:	<u>\$1,400,000.00</u>	<u>\$169,320.96</u>	<u>\$1,230,679.04</u>			

	SECURITY SYSTEM UPGRADE/EXTERIOR DOOR LOCKS PROJECTS								
No.	Project Number	District School Campus Name	Budget Estimate	Project Commitments	Remaining Budget				
1	91001-0400000	Santa Clarita - Security System Upgrade - Exterior Door Locks	330,000.00	324,892.47	5,107.53				
2	91001-0450000	Charles Helmers - Security System Upgrade - Exterior Door Locks	275,000.00	271,069.63	3,930.37				
3	91001-0650000	Plum Canyon - Security System Upgrade - Exterior Door Locks	305,000.00	299,751.08	5,248.92				
	_	TOTAL:	<u>\$910,000.00</u>	<u>\$895,713.18</u>	<u>\$14,286.82</u>				

	SECURITY SYSTEM UPGRADE/EXTERIOR DOOR LOCKS PHASE II PROJECTS				
No.	Project Number	District School Campus Name	Budget Estimate	Project Commitments	Remaining Budget
1	91001-0000000	District Wide - Security System Upgrade - Door Locks Phase II	35,000.00	33,268.18	1,731.82
	91001-0100000	Cedarcreek - Security System Upgrade - Door Locks Phase II	240,000.00	231,057.71	8,942.29
	91001-0200000	Highlands - Security System Upgrade - Door Locks Phase II	100,000.00	94,617.77	5,382.23
	91001-0300000	Rio Vista - Security System Upgrade - Door Locks Phase II	100,000.00	98,067.09	1,932.91
	91001-0550000	James Foster - Security System Upgrade - Door Locks Phase II	75,000.00	72,304.16	2,695.84
2	91001-0700000	North Park - Security System Upgrade - Exterior Door Locks	70,000.00	66,382.30	3,617.70
3	91001-0750000	Bridgeport - Security System Upgrade - Exterior Door Locks	100,000.00	95,627.53	4,372.47
		TOTAL:	<u>\$720,000.00</u>	<u>\$691,324.74</u>	<u>\$28,675.26</u>





	SITE FENCING PROJECTS							
No.	Project Number	District School Campus Name	Budget Estimate	Project Commitments	Remaining Budget			
1	91005-0200000	Highlands - Site Fencing	20,000.00	18,980.00	1,020.00			
2	91005-0650000	Plum Canyon - Fencing	35,000.00	34,086.00	914.00			
		TOTAL:	<u>\$55,000.00</u>	<u>\$53,066.00</u>	<u>\$1,934.00</u>			

	FIRE ALARM REPLACEMENT PROJECTS							
No.	Project Number	District School Campus Name	Budget Estimate	Project Commitments	Remaining Budget			
1	91006-0400000	Santa Clarita - Fire Alarm Replacement	400,000.00	41,670.72	358,329.28			
	·	TOTAL:	\$400,000.00	\$41,670.72	\$358,329.28			

	SINGLE POINT OF ENTRY & ADMIN BUILDING REMODEL PROJECTS							
No.	Project Number	District School Campus Name	Budget Estimate	Project Commitments	Remaining Budget			
1	91007-0100000	Cedarcreek - Single Point of Entry & Admin Building Remodel	1,687,500.00	2,970.00	1,684,530.00			
		TOTAL:	<u>\$1,687,500.00</u>	<u>\$2,970.00</u>	<u>\$1,684,530.00</u>			

	COMMUNICATION/P.A PROJECTS							
No.	Project Number	District School Campus Name	Budget Estimate	Project Commitments	Remaining Budget			
1	91009-0450000	Charles Helmers - Communication System/P.A.	35,000.00	34,735.40	264.60			
		TOTAL:	<u>\$35,000.00</u>	<u>\$34,735.40</u>	<u>\$264.60</u>			

	SEISMIC UPGRADE PROJECTS						
No.	Project Number	District School Campus Name	Budget Estimate	Project Commitments	Remaining Budget		
1	91011-0300000	Rio Vista - Seismic Upgrade	40,000.00	34,788.00	5,212.00		
		TOTAL:	<u>\$40,000.00</u>	<u>\$34,788.00</u>	<u>\$5,212.00</u>		





	HVAC PROJECTS							
No.	Project Number	District School Campus Name	Budget Estimate	Project Commitments	Remaining Budget			
1	92008-0300000	Rio Vista - HVAC	75,000.00	70,326.06	4,673.94			
		TOTAL:	<u>\$75,000.00</u>	<u>\$70,326.06</u>	<u>\$4,673.94</u>			

	ACTIVITY & TURF AREA PROJECTS						
No.	Project Number	District School Campus Name	Budget Estimate	Project Commitments	Remaining Budget		
1	93002-0200000	Highlands - Activity & Turf Areas	75,000.00	65,441.66	9,558.34		
2	93002-0300000	Rio Vista - Activity & Turf Areas	138,880.00	90,179.56	48,700.44		
3	93002-0700000	North Park - Activity & Turf Areas	138,880.00	165,931.33	-27,051.33		
4	93002-0750000	Bridgeport - Activity & Turf Areas	138,880.00	98,427.87	40,452.13		
		TOTAL:	\$491,640.00	\$419,980.42	<u>\$71,659.58</u>		

	ASPHALT CONCRETE PAVEMENT - PLAY COURTS PROJECTS						
No.	Project Number	District School Campus Name	Budget Estimate	Project Commitments	Remaining Budget		
2	93003-0400000	Santa Clarita - Asphalt/Concrete Pavement - Play Courts	116,900.00	93,600.00	23,300.00		
		TOTAL:	<u>\$116,900.00</u>	<u>\$93,600.00</u>	<u>\$23,300.00</u>		

	SHADE STRUCTURE PROJECTS					
No.	Project Number	District School Campus Name	Budget Estimate	Project Commitments	Remaining Budget	
1	93004-0100000	Cedarcreek - Shade Structure	60,000.00	8,875.50	51,124.50	
2	93004-0450000	Charles Helmers - Shade Structure	75,000.00	9,689.00	65,311.00	
		TOTAL:	<u>\$135,000.00</u>	<u>\$18,564.50</u>	<u>\$116,435.50</u>	

	SHADE STRUCTURE PHASE II PROJECTS					
No.	Project Number	District School Campus Name	Budget Estimate	Project Commitments	Remaining Budget	
1	93004-0750000	Bridgeport - Shade Structure Phase II	115,000.00	24,557.50	90,442.50	
		TOTAL:	<u>\$115,000.00</u>	<u>\$24,557.50</u>	<u>\$90,442.50</u>	





	NEW STAND ALONE FLEX CLASSROOM					
No.	Project Number	District School Campus Name	Budget Estimate	Project Commitments	Remaining Budget	
1	93006-0100000	Cedarcreek - New Flex Classroom	1,590,000.00	749,950.75	840,049.25	
2	93006-0250000	Mountainview - New Flex Classroom	279,000.00	59,195.75	219,804.25	
3	93006-0300000	Rio Vista - New Flex Classroom	279,000.00	42,000.00	237,000.00	
4	93006-0400000	Santa Clarita - New Flex Classroom	279,000.00	51,306.84	227,693.16	
5	93006-0700000	North Park - New Flex Classroom	279,000.00	42,000.00	237,000.00	
6	93006-0750000	Bridgeport - New Flex Classroom	279,000.00	39,000.00	240,000.00	
		TOTAL:	<u>\$2,985,000.00</u>	<u>\$983,453.34</u>	<u>\$2,001,546.66</u>	

	ASPHALT CONCRETE PAVEMENT - PARKING LOT PROJECTS					
No.	Project Number	District School Campus Name	Budget Estimate	Project Commitments	Remaining Budget	
1	93008-0200000	Highlands - Asphalt Concrete Pavement - Parking Lot	55,000.00	52,518.00	2,482.00	
2	93008-0400000	Santa Clarita - Asphalt Concrete Pavement - Parking Lot	785,000.00	356,037.44	428,962.56	
		TOTAL:	<u>\$840,000.00</u>	<u>\$408,555.44</u>	<u>\$431,444.56</u>	

	FLOORING PROJECTS					
No.	Project Number	District School Campus Name	Budget Estimate	Project Commitments	Remaining Budget	
1	93013-0200000	Highlands - Flooring	\$85,000.00	\$25,133.50	\$59,866.50	
2	93013-0400000	Santa Clarita - Flooring	\$45,000.00	\$41,648.27	\$3,351.73	
3	93013-0550000	James Foster - Flooring	\$6,300.00	\$6,270.68	\$29.32	
4	93013-0700000	North Park - Flooring	\$200,000.00	\$172,502.57	\$27,497.43	
		TOTAL:	\$336,300.00	\$245,555.02	\$90,744.98	

	INTERIOR/EXTERIOR PAINT PROJECTS					
No.	Project Number	District School Campus Name	Budget Estimate	Project Commitments	Remaining Budget	
1	93015-0700000	North Park - Interior/Exterior Paint	\$20,000.00	\$13,450.00	\$6,550.00	
2	93015-0750000	Bridgeport - Interior/Exterior Paint	\$140,000.00	\$121,028.72	\$18,971.28	
	-	TOTAL:	<u>\$160,000.00</u>	<u>\$134,478.72</u>	<u>\$25,521.28</u>	





	CLASSROOM BUILDING ADDITION					
No.	Project Number	District School Campus Name	Budget Estimate	Project Commitments	Remaining Budget	
1	93035-0350000	Rosedell - Classroom Building Addition	\$11,250,000.00	\$644,998.00	\$10,605,002.00	
2	93035-0450000	Charles Helmers - Classroom Building Addition	\$10,250,000.00	\$420,069.80	\$5,725,251.20	
3	93035-0650000	Plum Canyon - Classroom Building Addition	\$12,000,000.00	\$10,509,418.34	\$1,490,581.66	
		TOTAL:	<u>\$33,500,000.00</u>	<u>\$11,574,486.14</u>	<u>\$17,820,834.86</u>	

	MODERNIZATION EXISTING PERMANENT BUILDING					
No.	Project Number	District School Campus Name	Budget Estimate	Project Commitments	Remaining Budget	
1	93036-0200000	Highlands - Modernize Existing Permanent Building	\$3,600,000.00	\$340,600.00	\$3,259,400.00	
		TOTAL:	\$3,600,000.00	\$340,600.00	\$3,259,400.00	

	NEW MULTIPURPOSE BUILDING					
No.	Project Number	District School Campus Name	Budget Estimate	Project Commitments	Remaining Budget	
1	93038-0100000	Cedarcreek - New Multipurpose Building	\$6,357,500.00	\$637,294.29	\$5,720,205.71	
		TOTAL:	\$6,357,500.00	\$637,294.2 <u>9</u>	\$5,720,205.71	

^{*}Per District Data as of 01/15/2020





Completed Projects

Completed Measure EE Projects





COMPLETED MEASURE EE PROJECTS

22225 222222	PROJECT DESCRIPTION	COMPLETION DATE	EXPENDITURES
90006-0000000	IT Wireless Access Points	DECEMBER 2019	22,452.22
90004-0000000	Science Classroom Performa	JUNE 2019	52,752.19
00000-0000000	Bond Project Support (FY 15/16, FY 16/17, FY 17/18, FY 18/19)	JUNE 2019	240,297.19
Salaries & Benefits	Measure EE Staff (FY 15/16, FY 16/17, FY 17/18, FY 18/19)	JUNE 2019	1,086,893.10
91001-0000000	District Wide - Exterior Door Locks	JANUARY 2019	37,741.67
92022-0000000	IT Servers & Power Upgrade	OCTOBER 2017	216,159.39
92021-0000000	Interactive Flat Panels	JANUARY 2017	34,093.98
90001-0000000	Long Range Comprehensive Master Plan	AUGUST 2016	177,522.01
91002-0000000	New Phone System	MAY 2016	112,484.22
93001-0000000	HVAC Zone Upgrade for District Office 2nd Floor	APRIL 2016	10,850.00
92001-0000000	District - Switch Replacement & Connectivity (IT)	DECEMBER 2015	376,622.67
		DISTRICT OFFICE TOTAL	\$2,367,868.64
90006-0750000	Bridgeport - IT Wireless Access Points	DECEMBER 2019	20,099.20
93003-0750000	Bridgeport - Asphalt/Concrete Pavement - Play Court	NOVEMBER 2019	18,500.00
93003-0750000	Bridgeport - Shade Structure	SEPTEMBER 2019	156,123.08
90003-0750000	Bridgeport - Site Specific Master Plan	MARCH 2019	5.288.51
91001-0750000	Bridgeport - Exterior Door Locks	SEPTEMBER 2018	200,179.00
91003-0750000	Bridgeport - Lobby Remodel/Single Point of Entry	SEPTEMBER 2017	49,001.04
92021-0750000	Bridgeport - Interactive Flat Panels	JANUARY 2017	271,656.42
92006-0750000	Bridgeport - HVAC EMS	AUGUST 2016	71,653.00
93013-0750000	Bridgeport - Building A Flooring	JULY 2016	207,556.36
91002-0750000	Bridgeport - New Phone System	MAY 2016	21,950.04
92001-0750000	Bridgeport - Switch Replacement/Connectivity (IT)	DECEMBER 2015	138,722.30
52001 0750000	singepore switch replacement connectivity (11)	BRIDGEPORT ELEMENTARY TOTAL	\$1,160,728.95
			¥=/===/.===
	Cedarcreek - IT Wireless Access Points	DECEMBER 2019	17,749.33
90006-0100000	CCGGGGCCK II WINCICSS / GGCSS / GINES	DECLIVIDEN 2019	17,749.55
90003-0100000	Cedarcreek - Site Specific Master Plan	MARCH 2019	7,735.00
			7,735.00 38,500.00
90003-0100000 92004-0100000 91001-0100000	Cedarcreek - Site Specific Master Plan	MARCH 2019	7,735.00 38,500.00 96,098.74
90003-0100000 92004-0100000	Cedarcreek - Site Specific Master Plan Cedarcreek - Survey Underground Utilities	MARCH 2019 JUNE 2018	7,735.00 38,500.00
90003-0100000 92004-0100000 91001-0100000	Cedarcreek - Site Specific Master Plan Cedarcreek - Survey Underground Utilities Cedarcreek - Exterior Door Locks	MARCH 2019 JUNE 2018 MAY 2018	7,735.00 38,500.00 96,098.74
90003-0100000 92004-0100000 91001-0100000 92021-0100000	Cedarcreek - Site Specific Master Plan Cedarcreek - Survey Underground Utilities Cedarcreek - Exterior Door Locks Cedarcreek - Interactive Flat Panels	MARCH 2019 JUNE 2018 MAY 2018 JANUARY 2017	7,735.00 38,500.00 96,098.74 159,345.10
90003-0100000 92004-0100000 91001-0100000 92021-0100000 91002-0100000	Cedarcreek - Site Specific Master Plan Cedarcreek - Survey Underground Utilities Cedarcreek - Exterior Door Locks Cedarcreek - Interactive Flat Panels Cedarcreek - New Phone System	MARCH 2019 JUNE 2018 MAY 2018 JANUARY 2017 MAY 2016	7,735.00 38,500.00 96,098.74 159,345.10 17,904.95
90003-0100000 92004-0100000 91001-0100000 92021-0100000 91002-0100000 92001-0100000	Cedarcreek - Site Specific Master Plan Cedarcreek - Survey Underground Utilities Cedarcreek - Exterior Door Locks Cedarcreek - Interactive Flat Panels Cedarcreek - New Phone System Cedarcreek - Switch Replacement/Connectivity (IT)	MARCH 2019 JUNE 2018 MAY 2018 JANUARY 2017 MAY 2016 DECEMBER 2015 CEDARCREEK ELEMENTARY TOTAL	7,735.00 38,500.00 96,098.74 159,345.10 17,904.95 109,726.43 \$447,059.55
90003-0100000 92004-0100000 91001-0100000 92021-0100000 91002-0100000 92001-0100000	Cedarcreek - Site Specific Master Plan Cedarcreek - Survey Underground Utilities Cedarcreek - Exterior Door Locks Cedarcreek - Interactive Flat Panels Cedarcreek - New Phone System Cedarcreek - Switch Replacement/Connectivity (IT) Charles Helmers - IT Wireless Access Points	MARCH 2019 JUNE 2018 MAY 2018 JANUARY 2017 MAY 2016 DECEMBER 2015 CEDARCREEK ELEMENTARY TOTAL DECEMBER 2019	7,735.00 38,500.00 96,098.74 159,345.10 17,904.95 109,726.43 \$447,059.55
90003-0100000 92004-0100000 91001-0100000 92021-0100000 91002-0100000 92001-0100000 90006-0450000 93003-0450000	Cedarcreek - Site Specific Master Plan Cedarcreek - Survey Underground Utilities Cedarcreek - Exterior Door Locks Cedarcreek - Interactive Flat Panels Cedarcreek - New Phone System Cedarcreek - Switch Replacement/Connectivity (IT) Charles Helmers - IT Wireless Access Points Charles Helmers - Asphalt/Concrete Pavement - Play Court	MARCH 2019 JUNE 2018 MAY 2018 JANUARY 2017 MAY 2016 DECEMBER 2015 CEDARCREEK ELEMENTARY TOTAL DECEMBER 2019 NOVEMBER 2019	7,735.00 38,500.00 96,098.74 159,345.10 17,904.95 109,726.43 \$447,059.55
90003-0100000 92004-0100000 91001-0100000 92021-0100000 92001-0100000 92001-0100000 90006-0450000 93003-0450000 93008-0450000	Cedarcreek - Site Specific Master Plan Cedarcreek - Survey Underground Utilities Cedarcreek - Exterior Door Locks Cedarcreek - Interactive Flat Panels Cedarcreek - New Phone System Cedarcreek - Switch Replacement/Connectivity (IT) Charles Helmers - IT Wireless Access Points Charles Helmers - Asphalt/Concrete Pavement - Play Court Charles Helmers - Asphalt Concrete Pavement - Parking Lot	MARCH 2019 JUNE 2018 MAY 2018 JANUARY 2017 MAY 2016 DECEMBER 2015 CEDARCREEK ELEMENTARY TOTAL DECEMBER 2019 NOVEMBER 2019 NOVEMBER 2019	7,735.00 38,500.00 96,098.74 159,345.10 17,904.95 109,726.43 \$447,059.55 18,164.38 13,665.00 9,110.00
90003-0100000 92004-0100000 91001-0100000 91001-0100000 91002-0100000 92001-0100000 90006-0450000 93003-0450000 93008-0450000 93006-0450000	Cedarcreek - Site Specific Master Plan Cedarcreek - Survey Underground Utilities Cedarcreek - Exterior Door Locks Cedarcreek - Interactive Flat Panels Cedarcreek - New Phone System Cedarcreek - Switch Replacement/Connectivity (IT) Charles Helmers - IT Wireless Access Points Charles Helmers - Asphalt/Concrete Pavement - Play Court Charles Helmers - Asphalt Concrete Pavement - Parking Lot Charles Helmers - New Flex Classroom *	MARCH 2019 JUNE 2018 MAY 2018 JANUARY 2017 MAY 2016 DECEMBER 2015 CEDARCREEK ELEMENTARY TOTAL DECEMBER 2019 NOVEMBER 2019 SEPTEMBER 2019 SEPTEMBER 2019	7,735.00 38,500.00 96,098.74 159,345.10 17,904.95 109,726.43 \$447,059.55 18,164.38 13,665.00 9,110.00 39,000.00
90003-0100000 92004-0100000 91001-0100000 91002-0100000 92001-0100000 92001-0100000 93003-0450000 93008-0450000 93006-0450000 93006-0450000 90005-0450000	Cedarcreek - Site Specific Master Plan Cedarcreek - Survey Underground Utilities Cedarcreek - Exterior Door Locks Cedarcreek - Interior Plat Panels Cedarcreek - New Phone System Cedarcreek - Switch Replacement/Connectivity (IT) Charles Helmers - IT Wireless Access Points Charles Helmers - Asphalt/Concrete Pavement - Play Court Charles Helmers - Asphalt Concrete Pavement - Parking Lot Charles Helmers - Window Tint/Blinds	MARCH 2019 JUNE 2018 MAY 2018 JANUARY 2017 MAY 2016 DECEMBER 2015 CEDARCREEK ELEMENTARY TOTAL DECEMBER 2019 NOVEMBER 2019 NOVEMBER 2019 SEPTEMBER 2019 SEPTEMBER 2019	7,735.00 38,500.00 96,098.74 159,345.10 17,904.95 109,726.43 \$447,059.55 18,164.38 13,665.00 9,110.00 39,000.00 5,063.93
90003-0100000 92004-0100000 91001-0100000 92021-0100000 91002-0100000 92001-0100000 93006-0450000 93008-0450000 93006-0450000 93005-0450000 90005-0450000 90003-0450000	Cedarcreek - Site Specific Master Plan Cedarcreek - Survey Underground Utilities Cedarcreek - Exterior Door Locks Cedarcreek - Interactive Flat Panels Cedarcreek - New Phone System Cedarcreek - Switch Replacement/Connectivity (IT) Charles Helmers - IT Wireless Access Points Charles Helmers - Asphalt/Concrete Pavement - Play Court Charles Helmers - Asphalt Concrete Pavement - Parking Lot Charles Helmers - Window Tint/Blinds Charles Helmers - Window Tint/Blinds Charles Helmers - Site Specific Master Plan	MARCH 2019 JUNE 2018 MAY 2018 JANUARY 2017 MAY 2016 DECEMBER 2015 CEDARCREEK ELEMENTARY TOTAL DECEMBER 2019 NOVEMBER 2019 NOVEMBER 2019 SEPTEMBER 2019 SEPTEMBER 2019 SEPTEMBER 2019 MARCH 2019	7,735.00 38,500.00 96,098.74 159,345.10 17,904.95 109,726.43 \$447,059.55 18,164.38 13,665.00 9,110.00 39,000.00 5,063.93 5,288.50
90003-0100000 92004-0100000 91001-0100000 92021-0100000 92001-0100000 92001-0100000 93003-0450000 93008-0450000 93008-0450000 93008-0450000 93008-0450000 93008-0450000	Cedarcreek - Site Specific Master Plan Cedarcreek - Survey Underground Utilities Cedarcreek - Exterior Door Locks Cedarcreek - Interactive Flat Panels Cedarcreek - New Phone System Cedarcreek - Switch Replacement/Connectivity (IT) Charles Helmers - IT Wireless Access Points Charles Helmers - Asphalt/Concrete Pavement - Play Court Charles Helmers - New Flex Classroom * Charles Helmers - Window Tint/Blinds Charles Helmers - Window Tint/Blinds Charles Helmers - Site Specific Master Plan Charles Helmers - Interactive Flat Panels	MARCH 2019 JUNE 2018 MAY 2018 JANUARY 2017 MAY 2016 DECEMBER 2015 CEDARCREEK ELEMENTARY TOTAL DECEMBER 2019 NOVEMBER 2019 SEPTEMBER 2019 SEPTEMBER 2019 SEPTEMBER 2019 JANUARY 2017	7,735.00 38,500.00 96,098.74 159,345.10 17,904.95 109,726.43 \$447,059.55 18,164.38 13,665.00 9,110.00 39,000.00 5,063.93 5,288.50 239,741.43
90003-0100000 92004-0100000 92001-0100000 92001-0100000 92001-0100000 92001-0100000 93003-0450000 93008-0450000 93006-0450000 93006-0450000 92001-0450000 92001-0450000	Cedarcreek - Site Specific Master Plan Cedarcreek - Survey Underground Utilities Cedarcreek - Exterior Door Locks Cedarcreek - Interactive Flat Panels Cedarcreek - New Phone System Cedarcreek - Switch Replacement/Connectivity (IT) Charles Helmers - IT Wireless Access Points Charles Helmers - Asphalt/Concrete Pavement - Play Court Charles Helmers - New Flex Classroom * Charles Helmers - Window Tint/Blinds Charles Helmers - Site Specific Master Plan Charles Helmers - Interactive Flat Panels Charles Helmers - Site Grading & Drainage	MARCH 2019 JUNE 2018 MAY 2018 JANUARY 2017 MAY 2016 DECEMBER 2015 CEDARCREEK ELEMENTARY TOTAL DECEMBER 2019 NOVEMBER 2019 NOVEMBER 2019 SEPTEMBER 2019 SEPTEMBER 2019 JANUARY 2017 DECEMBER 2016	7,735.00 38,500.00 96,098.74 159,345.10 17,904.95 109,726.43 \$447,059.55 18,164.38 13,665.00 9,110.00 39,000.00 5,063.93 5,288.50 239,741.43 57,805.54
90003-0100000 92004-0100000 91001-0100000 91002-0100000 92001-0100000 92001-0100000 93003-0450000 93008-0450000 93006-0450000 90005-0450000 90005-0450000 92001-0450000 92001-0450000 93003-0450000 93003-0450000 93003-0450000	Cedarcreek - Site Specific Master Plan Cedarcreek - Survey Underground Utilities Cedarcreek - Exterior Door Locks Cedarcreek - Interactive Flat Panels Cedarcreek - New Phone System Cedarcreek - Switch Replacement/Connectivity (IT) Charles Helmers - IT Wireless Access Points Charles Helmers - Asphalt/Concrete Pavement - Play Court Charles Helmers - Asphalt Concrete Pavement - Parking Lot Charles Helmers - New Flex Classroom * Charles Helmers - Site Specific Master Plan Charles Helmers - Site Specific Master Plan Charles Helmers - Interactive Flat Panels Charles Helmers - Site Grading & Drainage Charles Helmers - Upper/Lower Pods Flooring	MARCH 2019 JUNE 2018 MAY 2018 JANUARY 2017 MAY 2016 DECEMBER 2015 CEDARCREEK ELEMENTARY TOTAL DECEMBER 2019 NOVEMBER 2019 SEPTEMBER 2019 SEPTEMBER 2019 SEPTEMBER 2019 JANUARY 2017 DECEMBER 2016 JULY 2016	7,735.00 38,500.00 96,098.74 159,345.10 17,904.95 109,726.43 \$447,059.55 18,164.38 13,665.00 9,110.00 39,000.00 5,063.93 5,288.50 239,741.43 57,805.54
90003-0100000 92004-0100000 91001-0100000 91002-0100000 92001-0100000 92001-0100000 93003-0450000 93008-0450000 93006-0450000 90005-0450000 90005-0450000 92002-0450000 93013-0450000 93013-0450000 93013-0450000	Cedarcreek - Site Specific Master Plan Cedarcreek - Survey Underground Utilities Cedarcreek - Exterior Door Locks Cedarcreek - Interactive Flat Panels Cedarcreek - New Phone System Cedarcreek - Switch Replacement/Connectivity (IT) Charles Helmers - IT Wireless Access Points Charles Helmers - Asphalt/Concrete Pavement - Play Court Charles Helmers - Asphalt Concrete Pavement - Parking Lot Charles Helmers - Window Tint/Blinds Charles Helmers - Site Specific Master Plan Charles Helmers - Interactive Flat Panels Charles Helmers - Interactive Flat Panels Charles Helmers - Upper/Lower Pods Flooring Charles Helmers - Upper/Lower Pods Flooring Charles Helmers - HVAC, Roof & Fire Alarm	MARCH 2019 JUNE 2018 MAY 2018 JANUARY 2017 MAY 2016 DECEMBER 2015 CEDARCREEK ELEMENTARY TOTAL DECEMBER 2019 NOVEMBER 2019 NOVEMBER 2019 SEPTEMBER 2019 SEPTEMBER 2019 JANUARY 2017 DECEMBER 2016 JUNE 2016	7,735.00 38,500.00 96,098.74 159,345.10 17,904.95 109,726.43 \$447,059.55 18,164.38 13,665.00 9,110.00 39,000.00 5,063.93 5,288.50 239,741.43 57,805.54 55,499.40 3,808,819.90
90003-0100000 92004-0100000 91001-0100000 92021-0100000 92001-0100000 92001-0100000 93003-0450000 93008-0450000 93008-0450000 93008-0450000 93008-0450000 93008-0450000 93008-0450000 93008-0450000 93008-0450000 93008-0450000 93008-0450000 93008-0450000 93008-0450000 93008-0450000 93008-0450000 93008-0450000 93008-0450000	Cedarcreek - Site Specific Master Plan Cedarcreek - Survey Underground Utilities Cedarcreek - Exterior Door Locks Cedarcreek - Interactive Flat Panels Cedarcreek - New Phone System Cedarcreek - Switch Replacement/Connectivity (IT) Charles Helmers - IT Wireless Access Points Charles Helmers - Asphalt/Concrete Pavement - Play Court Charles Helmers - New Flex Classroom * Charles Helmers - Window Tint/Blinds Charles Helmers - Window Tint/Blinds Charles Helmers - Site Specific Master Plan Charles Helmers - Site Specific Master Plan Charles Helmers - Upper/Lower Pods Flooring Charles Helmers - Upper/Lower Pods Flooring Charles Helmers - HVAC, Roof & Fire Alarm Charles Helmers - New Phone System	MARCH 2019 JUNE 2018 MAY 2018 JANUARY 2017 MAY 2016 DECEMBER 2015 CEDARCREEK ELEMENTARY TOTAL DECEMBER 2019 NOVEMBER 2019 NOVEMBER 2019 SEPTEMBER 2019 SEPTEMBER 2019 SEPTEMBER 2019 JANUARY 2017 DECEMBER 2016 JUNE 2016 MAY 2016	7,735.00 38,500.00 96,098.74 159,345.10 17,904.95 109,726.43 \$447,059.55 18,164.38 13,665.00 9,110.00 39,000.00 5,063.93 5,288.50 239,741.43 57,805.54 55,499.40 3,808,819.90 21,449.52
90003-0100000 92004-0100000 91001-0100000 91002-0100000 92001-0100000 92001-0100000 93003-0450000 93008-0450000 93006-0450000 90005-0450000 90005-0450000 92002-0450000 93013-0450000 93013-0450000 93013-0450000	Cedarcreek - Site Specific Master Plan Cedarcreek - Survey Underground Utilities Cedarcreek - Exterior Door Locks Cedarcreek - Interactive Flat Panels Cedarcreek - New Phone System Cedarcreek - Switch Replacement/Connectivity (IT) Charles Helmers - IT Wireless Access Points Charles Helmers - Asphalt/Concrete Pavement - Play Court Charles Helmers - Asphalt Concrete Pavement - Parking Lot Charles Helmers - Window Tint/Blinds Charles Helmers - Site Specific Master Plan Charles Helmers - Interactive Flat Panels Charles Helmers - Interactive Flat Panels Charles Helmers - Upper/Lower Pods Flooring Charles Helmers - Upper/Lower Pods Flooring Charles Helmers - HVAC, Roof & Fire Alarm	MARCH 2019 JUNE 2018 MAY 2018 JANUARY 2017 MAY 2016 DECEMBER 2015 CEDARCREEK ELEMENTARY TOTAL DECEMBER 2019 NOVEMBER 2019 NOVEMBER 2019 SEPTEMBER 2019 SEPTEMBER 2019 JANUARY 2017 DECEMBER 2016 JUNE 2016	7,735.00 38,500.00 96,098.74 159,345.10 17,904.95 109,726.43 \$447,059.55 18,164.38 13,665.00 9,110.00 39,000.00 5,063.93 5,288.50 239,741.43 57,805.54 55,499.40 3,808,819.90 21,449.52 148,614.58





COMPLETED MEASURE EE PROJECTS

PROJECT#	PROJECT DESCRIPTION	COMPLETION DATE	EXPENDITURES
90003-0150000	Emblem - Site Specific Master Plan	MARCH 2019	8,010.00
91001-0150000	Emblem - Exterior Door Locks	JANUARY 2019	60,826.12
92021-0150000	Emblem - Interactive Flat Panels	JANUARY 2017	277,580.20
91002-0150000	Emblem - New Phone System	MAY 2016	21,829.92
92001-0150000	Emblem - Switch Replacement & Connectivity (IT)	DECEMBER 2015	180,339.20
		EMBLEM ELEMENTARY TOTAL	\$548,585.44
90006-0200000	Highlands - IT Wireless Access Points	DECEMBER 2019	18,141.92
93006-0200000	Highlands - New Flex Classroom	NOVEMBER 2019	83,660.93
90003-0200000	Highlands - Site Specific Master Plan	MARCH 2019	7,500.00
91001-0200000	Highlands - Exterior Door Locks	MARCH 2018	96,556.88
91007-0200000	Highlands - Reconfig Front of School/Single Point of Entry	MARCH 2017	10,797.00
92021-0200000	Highlands - Interactive Flat Panels	JANUARY 2017	140,556.25
92002-0200000	Highlands - Site Drainage	AUGUST 2016	133,018.73
91002-0200000	Highlands - New Phone System	MAY 2016	17,872.43
92001-0200000	Highlands - Switch Replacement & Connectivity (IT)	DECEMBER 2015	137,451.23
	, , ,	HIGHLANDS ELEMENTARY TOTAL	\$645,555.37
90006-0550000	James Foster - IT Wireless Access Points	DECEMBER 2019	21,044.15
93002-0550000	James Foster - Activity & Turf Areas	SEPTEMBER 2019	48,014.08
93015-0550000	James Foster - Interior/Exterior Painting	JUNE 2019	54,600.00
91009-0550000	James Foster - Communication System/PA	MARCH 2019	27,772.66
90003-0550000	James Foster - Site Specific Master Plan	MARCH 2019	6,358.20
91003-0550000	James Foster - Lobby Remodel/Single Point of Entry	JANUARY 2019	639,654.23
91003-0550000	James Foster - Security System Upgrade - Exterior Door Locks	AUGUST 2017	159,556.18
92021-0550000	James Foster - Security System Opgrade - Exterior Door Locks James Foster - Interactive Flat Panels	JANUARY 2017	194,832.74
91002-0550000		MAY 2016	,
92001-0550000	James Foster - New Phone System	DECEMBER 2015	17,612.01 127,834.20
92001-0530000	James Foster - Switch Replacement & Connectivity (IT)	JAMES FOSTER ELEMENTARY TOTAL	\$1,297,278.45
93015-0070000	Maintenance & Operations - Interior/Exterior Paint	SEPTEMBER 2019	31,800.00
93009-0070000	Maintenance & Operations - Roof Replacement	JANUARY 2019	100,525.00
91002-0000007	Maintenance & Operations - New Phone System	MAY 2016	5,370.64
92001-0000007	Maintenance & Operations - Switch Replacement & Connectivity (IT)	DECEMBER 2015	25,407.13
		MAINTENANCE/OPERATIONS TOTAL	\$163,102.77
90006-0250000	Mountainview - IT Wireless Access Points	DECEMBER 2019	28,208.61
93009-0250000	Mountainview - Roof Replacement	NOVEMBER 2019	1,048,749.84
93003-0250000	Mountainview - Asphalt/Concrete Pavement - Play Court	NOVEMBER 2019	22,172.00
93008-0250000	Mountainview - Asphalt Concrete Pavement - Parking Lot	NOVEMBER 2019	24,996.00
91001-0250000	Mountainview - Security System Upgrade - Exterior Door Locks	MAY 2019	578,999.52
93031-0250000	Mountainview - Replace Exterior Door Locks & Hardware	MARCH 2019	102,500.00
90003-0250000	Mountainview - Site Specific Master Plan	MARCH 2019	6,840.00
91009-0250000	Mountainview - Communication System/PA	FEBRUARY 2019	27,821.08
91005-0250000	Mountainview - Site Fencing	SEPTEMBER 2017	29,481.00
92021-0250000	Mountainview - Interactive Flat Panels	JANUARY 2017	259,820.62
91002-0250000	Mountainview - New Phone System	MAY 2016	22,446.65
92001-0250000	Mountainview - Switch Replacement & Connectivity (IT)	DECEMBER 2015	141,658.24
		MOUNTAINVIEW ELEMENTARY TOTAL	\$2,293,693.56





COMPLETED MEASURE EE PROJECTS

PROJECT#	PROJECT DESCRIPTION	COMPLETION DATE	EXPENDITURES
90006-0700000	North Park - IT Wireless Access Points	DECEMBER 2019	22,978.97
93033-0700000	North Park - Vinyl Wall Fabric Replacement	JULY 2019	27,533.00
90003-0700000	North Park - Site Specific Master Plan	MARCH 2019	5,288.50
91001-0700000	North Park - Security System Upgrade - Exterior Door Locks	MARCH 2019	190,889.70
91003-0700000	North Park - Lobby Remodel/Single Point of Entry	SEPTEMBER 2017	45,562.82
92021-0700000	North Park - Interactive Flat Panels	JANUARY 2017	232,477.87
91002-0700000	North Park - New Phone System	MAY 2016	21,217.55
92001-0700000	North Park - Switch Replacement/Connectivity (IT)	DECEMBER 2015	126,705.51
		NORTH PARK ELEMENTARY TOTAL	\$672,653.92
90006-0650000	Plum Canyon - IT Wireless Access Points	DECEMBER 2019	22,011.56
90003-0650000	Plum Canyon - Site Specific Master Plan	MARCH 2019	7,500.00
91004-0650000	Plum Canyon - Parking Lot Control Gates	JANUARY 2017	8,450.00
92021-0650000	Plum Canyon - Interactive Flat Panels	JANUARY 2017	198,201.64
91002-0650000	Plum Canyon - New Phone System	MAY 2016	18,852.30
92001-0650000	Plum Canyon - Switch Replacement/Connectivity (IT)	DECEMBER 2015	128,118.97
	,	PLUM CANYON ELEMENTARY TOTAL	\$383,134.47
90006-0300000	Rio Vista - IT Wireless Access Points	DECEMBER 2019	20,651.56
91005-0300000	Rio Vista - Site Fencing	NOVEMBER 2019	74,331.60
93003-0300000	Rio Vista - Asphalt/Concrete Pavement - Play Court	NOVEMBER 2019	20,655.00
93008-0300000	Rio Vista - Asphalt Concrete Pavement - Parking Lot	NOVEMBER 2019	13,770.00
90003-0300000	Rio Vista - Site Specific Master Plan	MARCH 2019	6,247.50
91001-0300000	Rio Vista - Exterior Door Locks	MARCH 2018	140,530.09
92021-0300000	Rio Vista - Interactive Flat Panels	JANUARY 2017	190,267.19
91002-0300000	Rio Vista - New Phone System	MAY 2016	24,294.82
92001-0300000	Rio Vista - Switch Replacement & Connectivity (IT)	DECEMBER 2015	126,299.79
		RIO VISTA ELEMENTARY TOTAL	\$617,047.55
93015-0350000	Rosedell - Interior/Exterior Paint	DECEMBER 2019	62,090.00
90006-0350000	Rosedell - IT Wireless Access Points	DECEMBER 2019	24,913.79
93006-0350000	Rosedell - Flex Classroom *	JUNE 2019	38,895.12
90003-0350000	Rosedell - Site Specific Master Plan	MARCH 2019	7,500.00
91001-0350000	Rosedell - Exterior Door Locks	MAY 2018	114,734.51
92021-0350000	Rosedell - Interactive Flat Panels	JANUARY 2017	250,219.85
91002-0350000	Rosedell - New Phone System	MAY 2016	20,081.40
92001-0350000	Rosedell - Switch Replacement & Connectivity (IT)	DECEMBER 2015	135,424.86
	* This project was combined with the Rosedell New Building Project	ROSEDELL ELEMENTARY TOTAL	\$653,859.53
93015-0400000	Santa Clarita - Interior/Exterior Paint	DECEMBER 2019	41,800.00
90006-0400000	Santa Clarita - IT Wireless Access Points	DECEMBER 2019	25,393.79
93002-0400000	Santa Clarita - Activity & Turf Areas	NOVEMBER 2019	132,885.83
90003-0400000	Santa Clarita - Site Specific Master Plan	MARCH 2019	6,180.00
91007-0400000	Santa Clarita - Reconf Front of School/Single Point of Entry	MARCH 2017	53,989.00
92021-0400000	Santa Clarita - Interactive Flat Panels	JANUARY 2017	193,247.04
91002-0400000	Santa Clarita - New Phone System	MAY 2016	19,990.98
92001-0400000	Santa Clarita - Switch Replacement & Connectivity	DECEMBER 2015	108,816.84
		SANTA CLARITA ELEMENTARY TOTAL	\$582.303.48





COMPLETED MEASURE EE PROJECTS

PROJECT #	PROJECT DESCRIPTION	COMPLETION DATE	EXPENDITURES
93015-0500000	Skyblue Mesa - Interior/Exterior Paint	NOVEMBER 2019	53,000.00
93006-0500000	Skyblue Mesa - New Flex Classroom *	SEPTEMBER 2019	35,500.00
93013-0500000	Skyblue Mesa - Flooring	AUGUST 2019	32,872.45
90003-0500000	Skyblue Mesa - Site Specific Master Plan	MARCH 2019	5,652.50
91001-0500000	Skyblue Mesa - Exterior Door Locks	MAY 2018	139,360.09
91009-0500000	Skyblue Mesa - Communication/P.A. System	APRIL 2017	1,989.38
92021-0500000	Skyblue Mesa - Interactive Flat Panels	JANUARY 2017	172,371.19
91002-0500000	Skyblue Mesa - New Phone System	MAY 2016	17,595.75
92001-0500000	Skyblue Mesa - Switch Replacement/Connectivity (IT)	DECEMBER 2015	123,769.57
	* This project was combined with the Skyblue Mesa New Building Proje	ct SKYBLUE MESA ELEMENTARY TOTAL	\$582,110.93
93006-0800000	Tesoro - New Flex Classroom	NOVEMBER 2019	36,000.00
91007-0800000	Tesoro - Single Point of Entry Fence	JUNE 2019	34,956.95
91001-0800000	Tesoro - Exterior Door Locks	JANUARY 2019	194,580.80
92021-0800000	Tesoro - Interactive Flat Panels	JANUARY 2017	190,131.74
91002-0800000	Tesoro - New Phone System	MAY 2016	17,966.06
92001-0800000	Tesoro - Switch Replacement & Connectivity	DECEMBER 2015	122,148.93
		TESORO ELEMENTARY TOTAL	\$595,784.48
91001-0850000	West Creek - Exterior Door Locks	JANUARY 2019	110,737.11
92021-0850000	West Creek - Interactive Flat Panels	JANUARY 2017	295,625.22
91002-0850000	West Creek - New Phone System	MAY 2016	21,095.33
92001-0850000	West Creek - Switch Replacement & Connectivity (IT)	DECEMBER 2015	200,977.61
		WEST CREEK ELEMENTARY TOTAL	\$628,435.27
	M	EASURE EE COMPLETED PROJECTS TOTA	L \$18,061,424.54

*Per District Data as of 01/15/2020





Expenditure Backup

Expenditure Backup





		Encumbi	ances, Expenses and	Current Liabilities			
VENDOR	ENCUMBRANCE	EXPENDITURE	BALANCE	DESCRIPTION			
00000-00000000 - Bond Project Support							
AALRR	\$3,825.39	(\$3,825.39)	\$0.00	Legal Costs			
Amazon.com	\$93.36	(\$93.36)	\$0.00	Materials and Supplies			
Atkinson, Andelson, Loya, Rudd	\$2,966.25	(\$2,966.25)	\$0.00	Legal/Auditors			
Bowie, Arneson, Wiles & Giannone	\$14,750.00	(\$14,750.00)	\$0.00	Legal/Auditors			
California Financial Services	\$167,500.00	(\$155,312.48)	\$12,187.52	Project Planning Support			
Golden State Labor Compliance	(\$0.00)	\$0.00	(\$0.00)	Contracted Services			
Koppel & Gruber Public Finance	\$8,910.45	(\$6,027.45)	\$2,883.00	Consultant Costs			
La County Registrar-Recorder	\$0.00	\$0.00	\$0.00	Other Planning Costs			
Office Depot	\$1,903.26	(\$1,903.26)	\$0.00	Materials and Supplies			
Orbach Huff Suarez & Henderson	\$142.50	(\$142.50)	\$0.00	Legal Costs			
Procore Technologies, Inc	\$60,000.00	(\$60,000.00)	\$0.00	Technology Costs			
U.S. Bank Corporate Payment System	\$1,250.00	(\$1,250.00)	\$0.00	Other Planning Costs			
Vavrinek, Trine, Day & Co. LLP	\$23,000.00	(\$18,000.00)	\$5,000.00	Legal/Auditors			
-	\$284,341.21	(\$264,270.69)	\$20,070.52	Project Totals for 00000-0000000 - Bond Project Support			
		90001-0000000 -	Long Range Com	prehensive Master Plan			
HMC Architects, Inc	\$177,522.01	(\$177,522.01)	\$0.00				
	\$177,522.01	(\$177,522.01)	\$0.00	Project Totals for 90001-0000000 - Long Range Comprehensive Master Plan			
		90002-000000	0 - State New Con	st. & Mod. Eligibility			
School Facility Consultants	\$100,000.00	(\$85,995.00)	\$14,005.00	Consultant Costs			
	\$100,000.00	(\$85,995.00)	\$14,005.00	Project Totals for 90002-0000000 - State New Const. & Mod. Eligibility			
		90003-0100000	- Cedarcreek - Site	e Specific Master Plan			
Rachlin Partners, Inc.	\$7,735.00	(\$7,735.00)	\$0.00	Architect Fees			
	\$7,735.00	(\$7,735.00)	\$0.00	Project Totals for 90003-0100000 - Cedarcreek - Site Specific Master Plan			
				·			
		90003-015000	0 - Emblem - Site	Specific Master Plan			
Gonzalez Goodale Architects	\$8,010.00	(\$8,010.00)	\$0.00	•			
	\$8,010.00	(\$8,010.00)	·	Project Totals for 90003-0150000 - Emblem - Site Specific Master Plan			
	\$5,510.00	(40,010100)	\$0.00				
		90003-0200000	- Highlands - Site	Specific Master Plan			
HMC Architects, Inc	\$7,500.00	(\$7,500.00)					
	\$7,500.00	(\$7,500.00)		Project Totals for 90003-0200000 - Highlands - Site Specific Master Plan			
	φ1,300.00	(ψ1,300.00)	\$0.00	1 Tojour Totals for 20000 0200000 - Highlands - Oite Opecinic master Fian			
		90003-0250000 -	Mountainview - Si	ite Specific Master Plan			
Gonzalez Goodale Architects	\$6,840.00	(\$6,840.00)		Architect Fees			
Constant Country Attended	ψ0,040.00	(\$0,040.00)	ψ3.00				

\$6,840.00

(\$6,840.00)

\$0.00 Project Totals for 90003-0250000 - Mountainview - Site Specific Master Plan

		Encumbr	ances, Expenses and	Current Liabilities				
VENDOR	ENCUMBRANCE	EXPENDITURE	BALANCE	DESCRIPTION				
	90003-0300000 - Rio Vista - Site Specific Master Plan							
Rachlin Partners, Inc.	\$6,247.50	(\$6,247.50)	\$0.00	Architect Fees				
,	\$6,247.50	(\$6,247.50)	\$0.00	Project Totals for 90003-0300000 - Rio Vista - Site Specific Master Plan				
	•	90003-035000	0 - Rosedell - Site	Specific Master Plan				
HMC Architects, Inc	\$7,500.00	(\$7,500.00)	\$0.00					
	\$7,500.00	(\$7,500.00)	<u> </u>					
		90003-0400000 -	Santa Clarita - Sit	e Specific Master Plan				
Gonzalez Goodale Architects	\$6,180.00	(\$6,180.00)	\$0.00	Architect Fees				
	\$6,180.00	(\$6,180.00)	\$0.00	Project Totals for 90003-0400000 - Santa Clarita - Site Specific Master Plan				
	90003-0450000 - Charles Helmers - Site Specific Master Plan							
DLR Group, Inc	\$5,288.50	(\$5,288.50)	\$0.00					
	\$5,288.50	(\$5,288.50)	\$0.00	Project Totals for 90003-0450000 - Charles Helmers - Site Specific Master Plan				
	90003-0500000 - Skyblue Mesa - Site Specific Master Plan							
Rachlin Partners, Inc.	\$5,652.50	(\$5,652.50)	** **	Architect Fees				
	\$5,652.50	(\$5,652.50)	\$0.00	Project Totals for 90003-0500000 - Skyblue Mesa - Site Specific Master Plan				
		90003-0550000 -	James Foster - Si	te Specific Master Plan				
ARC Document Solutions, Llc	\$178.20	(\$178.20)	\$0.00	Contracted Services				
Gonzalez Goodale Architects	\$6,180.00	(\$6,180.00)	\$0.00	Architect Fees				
	\$6,358.20	(\$6,358.20)	\$0.00	Project Totals for 90003-0550000 - James Foster - Site Specific Master Plan				
		90003-0650000 -	Plum Canyon - Si	te Specific Master Plan				
HMC Architects, Inc	\$7,500.00	(\$7,500.00)	\$0.00	Architect Fees				
	\$7,500.00	(\$7,500.00)	\$0.00	Project Totals for 90003-0650000 - Plum Canyon - Site Specific Master Plan				
		90003-0700000	- North Park - Site	Specific Master Plan				
DLR Group, Inc	\$5,288.50	(\$5,288.50)	\$0.00	Architect Fees				
	\$5,288.50	(\$5,288.50)	\$0.00	Project Totals for 90003-0700000 - North Park - Site Specific Master Plan				
		90003-0750000	- Bridgeport - Site	Specific Master Plan				
DLR Group, Inc	\$5,288.51	(\$5,288.51)	\$0.00	Architect Fees				
	\$5,288.51	(\$5,288.51)	\$0.00	Project Totals for 90003-0750000 - Bridgeport - Site Specific Master Plan				
		90004-0000	0000 - Science Cla	ssroom Performa				
ARC Document Solutions, Llc	\$111.74	(\$111.74)	\$0.00	Contracted Services				

	Encumbrances, Expenses and Current Liabilities					
VENDOR	ENCUMBRANCE	EXPENDITURE	BALANCE	DESCRIPTION		
HMC Architects, Inc	\$29,500.00	(\$29,500.00)	\$0.00	Architect Fees		
JTS Modular Inc	\$23,140.45	(\$23,140.45)	\$0.00	Portable/Modular Building Designer/Builder		
	\$52,752.19	(\$52,752.19)	\$0.00	Project Totals for 90004-0000000 - Science Classroom Performa		
		90005-040000	0 - Santa Clarita -	Window Tint/Blinds		
Blinds & Shutters Of All Kinds, Inc.	\$779.07	\$0.00	\$779.07	Blinds and Shutters		
	\$779.07	\$0.00	\$779.07	Project Totals for 90005-0400000 - Santa Clarita - Window Tint/Blinds		
		90005-0450000	- Charles Helmers	s - Window Tint/Blinds		
Blinds & Shutters Of All Kinds, Inc.	\$3,971.57	(\$3,971.57)	\$0.00	Blinds and Shutters		
Xlint Tint of Anaheim, Inc.	\$1,092.36	(\$1,092.36)	\$0.00	Window Tint Installer		
	\$5,063.93	(\$5,063.93)	\$0.00	Project Totals for 90005-0450000 - Charles Helmers - Window Tint/Blinds		
90006-0000000 - IT Wireless Access Points						
Convergeone, Inc	\$22,452.22	(\$22,452.22)	\$0.00	Technology Costs		
	\$22,452.22	(\$22,452.22)	\$0.00	Project Totals for 90006-0000000 - IT Wireless Access Points		
90006-0100000 - Cedarcreek - IT Wireless Access Points						
Convergeone, Inc George Kwiter	\$13,327.33 \$4,422.00	(\$13,327.33) (\$4,422.00)	\$0.00 \$0.00			
George Kwiter	\$17,749.33	(\$17,749.33)	*****	Project Totals for 90006-0100000 - Cedarcreek - IT Wireless Access Points		
	¥11,170.00	90006-0200000		reless Access Points		
Convergeone, Inc	\$12,359.92	(\$12,359.92)	\$0.00	Technology Costs		
G&Y General Contractors, Inc.	\$5,782.00	(\$5,782.00)	\$0.00			
	\$18,141.92	(\$18,141.92)	\$0.00	Project Totals for 90006-0200000 - Highlands - IT Wireless Access Points		
		90006-0250000 - N	/lountainview - IT	Wireless Access Points		
Convergeone, Inc	\$21,066.61	(\$21,066.61)	\$0.00	Technology Costs		
G&Y General Contractors, Inc.	\$7,142.00	(\$7,142.00)	\$0.00	General Contractor		
	\$28,208.61	(\$28,208.61)	\$0.00	Project Totals for 90006-0250000 - Mountainview - IT Wireless Access Points		
	90006-0300000 - Rio Vista - IT Wireless Access Points					
Convergeone, Inc	\$16,229.56	(\$16,229.56)	\$0.00			
G&Y General Contractors, Inc.	\$4,422.00	(\$4,422.00)	\$0.00			
	\$20,651.56	(\$20,651.56)	\$0.00	Project Totals for 90006-0300000 - Rio Vista - IT Wireless Access Points		
		90006-0350000	- Rosedell - IT Wi	reless Access Points		
Convergeone, Inc	\$19,131.79	(\$19,131.79)	\$0.00	Technology Costs		

Encumbrances, Expenses and Current Liabilities

VENDOR	ENCUMBRANCE	EXPENDITURE	BALANCE	DESCRIPTION
G&Y General Contractors, Inc.	\$5,782.00	(\$5,782.00)	\$0.00	General Contractor
	\$24,913.79	(\$24,913.79)	\$0.00	Project Totals for 90006-0350000 - Rosedell - IT Wireless Access Points
		90006-0400000 -	Santa Clarita - IT \	Wireless Access Points
Convergeone, Inc	\$19,131.79	(\$19,131.79)	\$0.00	
G&Y General Contractors, Inc.	\$6,262.00	(\$6,262.00)	\$0.00	General Contractor
Our Ocheral Contractors, me.	\$25,393.79	(\$25,393.79)	\$0.00	
				T Wireless Access Points
Convergeone, Inc	\$18,164.38	(\$18,164.38)	\$0.00	
	\$18,164.38	(\$18,164.38)	\$0.00	Project Totals for 90006-0450000 - Charles Helmers - IT Wireless Access Points
	9	90006-0550000	James Foster - IT	Wireless Access Points
Convergeone, Inc	\$15,262.15	(\$15,262.15)	\$0.00	Technology Costs
G&Y General Contractors, Inc.	\$5,782.00	(\$5,782.00)	\$0.00	General Contractor
	\$21,044.15	(\$21,044.15)	****	Project Totals for 90006-0550000 - James Foster - IT Wireless Access Points
Convergeone, Inc	\$16,229.56	90006-0650000 - I (\$16,229.56)	Plum Canyon - IT	Wireless Access Points Technology Costs
G&Y General Contractors, Inc.	\$5,782.00	(\$5,782.00)	\$0.00	
	\$22,011.56	(\$22,011.56)	\$0.00	Project Totals for 90006-0650000 - Plum Canyon - IT Wireless Access Points
		90006-0700000 -	- North Park - IT W	/ireless Access Points
Convergeone, Inc	\$17,196.97	(\$17,196.97)	\$0.00	Technology Costs
G&Y General Contractors, Inc.	\$5,782.00	(\$5,782.00)	\$0.00	General Contractor
	\$22,978.97	(\$22,978.97)	\$0.00	Project Totals for 90006-0700000 - North Park - IT Wireless Access Points
		90006-0750000 -	· Bridgeport - IT W	/ireless Access Points
Convergeone, Inc	\$20,099.20	(\$20,099.20)	\$0.00	Technology Costs
	\$20,099.20	(\$20,099.20)	\$0.00	Project Totals for 90006-0750000 - Bridgeport - IT Wireless Access Points
		90007-010	00000 - Cedarcree	k - Landscaping
SGH Architects, Inc.	\$53,820.00	\$0.00	\$53,820.00	Architect Fees
Verde Design Inc	\$4,027.50	(\$4,027.50)	\$0.00	Landscape Designer
	\$57,847.50	(\$4,027.50)	\$53,820.00	
		90007-07	50000 - Bridgepor	t - Landscaping

\$0.00 | Contracted Services

\$0.00 Plan Check Fees

\$217.09

\$4,950.00

(\$217.09)

(\$4,950.00)

ARC Document Solutions, Llc

Division Of The State Architect

		•	ances, Expenses and (
VENDOR	ENCUMBRANCE	EXPENDITURE	BALANCE	DESCRIPTION		
HMC Architects, Inc	\$49,660.00	(\$25,665.63)	\$23,994.37	Architect Fees		
Signal Multimedia	\$1,736.60	(\$1,736.60)	\$0.00	Advertising		
Verde Design Inc	\$54,909.77	(\$54,909.77)	\$0.00	Landscape Designer		
	\$111,473.46	(\$87,479.09)	\$23,994.37	Project Totals for 90007-0750000 - Bridgeport - Landscaping		
	9100)1-0000000 - Distri	ict Wide - Sec Sys	. Upgrade - Ext. Door Locks		
ARC Document Solutions, Llc	\$305.45	(\$305.45)	\$0.00			
Kratos Public Safety & Security	\$9,661.54	(\$9,661.54)	\$0.00	Security Door Locks		
Redrock Security & Cabling, Inc.	\$55,434.21	(\$22,166.03)	\$33,268.18	•		
Traka USA, LLC	\$5,608.65	(\$5,608.65)	\$0.00	Key Cabinet/Locker System Installer		
	\$71,009.85	(\$37,741.67)	\$33,268.18	Project Totals for 91001-0000000 - District Wide - Sec Sys. Upgrade - Ext. Door Locks		
	91001-0000811 - BR (Holding) - Sec. Sys. Upgrade - Ext. Door Locks					
Traka USA, LLC	\$0.00	\$0.00	\$0.00	Key Cabinet/Locker System Installer		
	\$0.00	\$0.00	\$0.00	Project Totals for 91001-0000811 - BR (Holding) - Sec. Sys. Upgrade - Ext. Door Locks		
Access Hardware Supply Inc	9100 \$4,399.16	1		. Upgrade - Ext. Door Locks		
Access Hardware Supply Inc		(\$4,399.16)	\$0.00 \$0.00	Materials and Supplies Security Door Locks		
Redrock Security & Cabling, Inc.	\$86,090.96 \$231,057.71	(\$86,090.96) \$0.00	\$231,057.71	Security Door Locks Security Door Locks		
, ,	\$5,608.62			•		
Traka USA, LLC	\$327,156.45	(\$5,608.62) (\$96,098.74)	\$0.00 \$231,057.71	Key Cabinet/Locker System Installer Project Totals for 91001-0100000 - Cedarcreek - Sec. Sys. Upgrade - Ext. Door Locks		
	ψ021,100.40	(\$30,030.14)	Ψ201,007.71	Troject rotals for 51001 0100000 Cedarcteck Coo. 673. Opgrade Ext. 2001 Econs		
		1	-	Jpgrade - Ext. Door Locks		
ARC Document Solutions, Llc	\$5.16	(\$5.16)	\$0.00	Contracted Services		
Redrock Security & Cabling, Inc.	\$60,605.00	(\$60,605.00)	\$0.00	Security Door Locks		
Signal Multimedia	\$215.96	(\$215.96)	\$0.00	Advertising		
Traka USA, LLC	\$0.00	\$0.00	\$0.00	•		
	\$60,826.12	(\$60,826.12)	\$0.00	Project Totals for 91001-0150000 - Emblem - Sec. Sys. Upgrade - Ext. Door Locks		
	910	01-0200000 - High	nlands - Sec. Sys.	Upgrade - Ext. Door Locks		
Access Hardware Supply Inc	\$1,167.58	(\$1,167.58)	\$0.00	Materials and Supplies		
Integrated Security & Communications	\$13,856.66	(\$13,856.66)	\$0.00	Security Door Locks		
Redrock Security & Cabling, Inc.	\$98,930.27	(\$4,312.50)	\$94,617.77	Security Door Locks		
Traka USA, LLC	\$5,608.62	(\$5,608.62)	\$0.00	Key Cabinet/Locker System Installer		
Tutela, Inc.	\$71,611.52	(\$71,611.52)	\$0.00	Security Door Locks		

91001-0250000 - Mountainview - Sec. Sys. Upgrade - Ext. Door Locks

	, 10				
ARC Document Solutions, Llc	\$92.18	(\$92.18)	\$0.00	Contracted Services	

Encumbrances, Expenses and Current Liabilities

VENDOR	ENCUMBRANCE	EXPENDITURE	BALANCE	DESCRIPTION
Dan Lyman Construction, Inc.	\$556,658.72	(\$556,658.72)	\$0.00	Door and Door Lock Installer
Golden State Labor Compliance	\$3,035.00	(\$3,035.00)	\$0.00	Contracted Services
Mariscal Painting	\$12,500.00	(\$12,500.00)	\$0.00	Painting Contractor
Signal Multimedia	\$1,105.00	(\$1,105.00)	\$0.00	Advertising
Traka USA, LLC	\$5,608.62	(\$5,608.62)	\$0.00	Key Cabinet/Locker System Installer
	\$578,999.52	(\$578,999.52)	\$0.00	Project Totals for 91001-0250000 - Mountainview - Sec. Sys. Upgrade - Ext. Door Locks

91001-0300000 - Rio Vista - Sec. Sys. Upgrade - Ext. Door Locks

Access Hardware Supply Inc	\$4,750.12	(\$4,750.12)	\$0.00	Materials and Supplies
Redrock Security & Cabling, Inc.	\$228,238.44	(\$130,171.35)	\$98,067.09	Security Door Locks
Traka USA, LLC	\$5,608.62	(\$5,608.62)	\$0.00	Key Cabinet/Locker System Installer
	\$238,597.18	(\$140,530.09)	\$98,067.09	Project Totals for 91001-0300000 - Rio Vista - Sec. Sys. Upgrade - Ext. Door Locks

91001-0350000 - Rosedell - Sec. Sys. Upgrade - Ext. Door Locks

Access Hardware Supply Inc	\$3,326.47	(\$3,326.47)	\$0.00	Materials and Supplies
Redrock Security & Cabling, Inc.	\$105,799.42	(\$105,799.42)	\$0.00	Security Door Locks
Traka USA, LLC	\$5,608.62	(\$5,608.62)	\$0.00	Key Cabinet/Locker System Installer
	\$114,734.51	(\$114,734.51)	\$0.00	Project Totals for 91001-0350000 - Rosedell - Sec. Sys. Upgrade - Ext. Door Locks

91001-0400000 - Santa Clarita - Sec. Sys. Upgrade - Ext Door Locks

ARC Document Solutions, Llc	\$5.16	(\$5.16)	\$0.00	Contracted Services
Redrock Security & Cabling, Inc.	\$319,278.69	(\$258,063.88)	\$61,214.81	Security Door Locks
Traka USA, LLC	\$5,608.62	(\$5,608.62)	\$0.00	Key Cabinet/Locker System Installer
	\$324,892.47	(\$263,677.66)	\$61,214.81	Project Totals for 91001-0400000 - Santa Clarita - Sec. Sys. Upgrade - Ext Door Locks

91001-0450000 - Charles Helmers - Sec Sys Upgrade - Ext Door Locks

Redrock Security & Cabling, Inc.	\$265,461.01	(\$215,403.96)	\$50,057.05	Security Door Locks
Traka USA, LLC	\$5,608.62	(\$5,608.62)	\$0.00	Key Cabinet/Locker System Installer
	\$271,069.63	(\$221,012.58)	\$50,057.05	Project Totals for 91001-0450000 - Charles Helmers - Sec Sys Upgrade - Ext Door Locks

91001-0500000 - Skyblue Mesa - Sec. Sys. Upgrade - Ext. Door Locks

		•		_
Access Hardware Supply Inc	\$3,312.34	(\$3,312.34)	\$0.00	Materials and Supplies
Kratos Public Safety & Security	\$136,047.75	(\$136,047.75)	\$0.00	Security Door Locks
Traka USA, LLC	\$0.00	\$0.00	\$0.00	Key Cabinet/Locker System Installer
	\$139,360.09	(\$139,360.09)	\$0.00	Project Totals for 91001-0500000 - Skyblue Mesa - Sec. Sys. Upgrade - Ext. Door Locks

91001-0550000 - James Foster - Sec. Sys. Upgrade - Ext. Door Locks

Access Hardware Supply Inc	\$1,167.58	(\$1,167.58)	\$0.00	Materials and Supplies
Kratos Public Safety & Security	\$152,311.23	(\$152,311.23)	\$0.00	Security Door Locks
Redrock Security & Cabling, Inc.	\$72,772.91	(\$468.75)	\$72,304.16	Security Door Locks

Encumbrances, Expenses and Current Liabilities

VENDOR	ENCUMBRANCE	EXPENDITURE	BALANCE	DESCRIPTION
Traka USA, LLC	\$5,608.62	(\$5,608.62)	\$0.00	Key Cabinet/Locker System Installer
	\$231,860.34	(\$159,556.18)	\$72,304.16	Project Totals for 91001-0550000 - James Foster - Sec. Sys. Upgrade - Ext. Door Locks

91001-0650000 - Plum Canyon - Sec. Sys. Upgrade - Ext. Door Locks

Redrock Security & Cabling, Inc.	\$294,142.46	(\$238,634.74)	\$55,507.72	Security Door Locks
Traka USA, LLC	\$5,608.62	(\$5,608.62)	\$0.00	Key Cabinet/Locker System Installer
	\$299,751.08	(\$244,243.36)	\$55,507.72	Project Totals for 91001-0650000 - Plum Canyon - Sec. Sys. Upgrade - Ext. Door Locks

91001-0700000 - North Park - Sec. Sys. Upgrade - Ext. Door Locks

			•	
Kratos Public Safety & Security	\$185,065.12	(\$185,065.12)	\$0.00	Security Door Locks
Redrock Security & Cabling, Inc.	\$66,382.30	\$0.00	\$66,382.30	Security Door Locks
Signal Multimedia	\$215.96	(\$215.96)	\$0.00	Advertising
Traka USA, LLC	\$5,608.62	(\$5,608.62)	\$0.00	Key Cabinet/Locker System Installer
	\$257,272.00	(\$190,889.70)	\$66,382.30	Project Totals for 91001-0700000 - North Park - Sec. Sys. Upgrade - Ext. Door Locks

91001-0750000 - Bridgeport - Sec. Sys. Upgrade - Ext. Door Locks

ARC Document Solutions, Llc	\$5.16	(\$5.16)	\$0.00	Contracted Services
Redrock Security & Cabling, Inc.	\$289,976.79	(\$194,349.26)	\$95,627.53	Security Door Locks
Signal Multimedia	\$215.96	(\$215.96)	\$0.00	Advertising
Traka USA, LLC	\$5,608.62	(\$5,608.62)	\$0.00	Key Cabinet/Locker System Installer
	\$295,806.53	(\$200,179.00)	\$95,627.53	Project Totals for 91001-0750000 - Bridgeport - Sec. Sys. Upgrade - Ext. Door Locks

91001-0800000 - Tesoro - Sec. Sys. Upgrade - Ext. Door Locks

				· •
Redrock Security & Cabling, Inc.	\$192,064.84	(\$192,064.84)	\$0.00	Security Door Locks
Santa Clarita Elevators	\$2,300.00	(\$2,300.00)	\$0.00	Elevator Costs
Signal Multimedia	\$215.96	(\$215.96)	\$0.00	Advertising
Traka USA, LLC	\$0.00	\$0.00	\$0.00	Key Cabinet/Locker System Installer
	\$194,580.80	(\$194,580.80)	\$0.00	Project Totals for 91001-0800000 - Tesoro - Sec. Sys. Upgrade - Ext. Door Locks

91001-0850000 - West Creek - Sec. Sys. Upgrade - Ext. Door Locks

ARC Document Solutions, Llc	\$5.15	(\$5.15)	\$0.00	Contracted Services
Redrock Security & Cabling, Inc.	\$110,516.00	(\$110,516.00)	\$0.00	Security Door Locks
Signal Multimedia	\$215.96	(\$215.96)	\$0.00	Advertising
Traka USA, LLC	\$0.00	\$0.00	\$0.00	Key Cabinet/Locker System Installer
	\$110,737.11	(\$110,737.11)	\$0.00	Project Totals for 91001-0850000 - West Creek - Sec. Sys. Upgrade - Ext. Door Locks

91002-0000000 - District Office - New Phone System

Bowie, Arneson, Wiles & Giannone	\$1,665.00	(\$1,665.00)	\$0.00	Legal/Auditors
Sigmanet, Inc	\$110,819.22	(\$110,819.22)	\$0.00	Technology Costs
	\$112,484.22	(\$112,484.22)	\$0.00	Project Totals for 91002-0000000 - District Office - New Phone System

		Eliculibre	ances, Expenses and	Current Liabilities
VENDOR	ENCUMBRANCE	EXPENDITURE	BALANCE	DESCRIPTION
	91	002-0000007 - Ma	nintenance/Operat	ions - New Phone System
Sigmanet, Inc	\$5,370.64	(\$5,370.64)	\$0.00	Technology Costs
	\$5,370.64	(\$5,370.64)	\$0.00	Project Totals for 91002-0000007 - Maintenance/Operations - New Phone System
		91002-01000	00 - Cedarcreek - I	New Phone System
Sigmanet, Inc	\$17,904.95	(\$17,904.95)	\$0.00	Technology Costs
	\$17,904.95	(\$17,904.95)	\$0.00	Project Totals for 91002-0100000 - Cedarcreek - New Phone System
		91002-0150	000 - Emblem - Ne	ew Phone System
Sigmanet, Inc	\$21,829.92	(\$21,829.92)	\$0.00	Technology Costs
	\$21,829.92	(\$21,829.92)	\$0.00	Project Totals for 91002-0150000 - Emblem - New Phone System
)00 - Highlands - N	lew Phone System
Sigmanet, Inc	\$17,872.43	(\$17,872.43)	\$0.00	· ·
	\$17,872.43	(\$17,872.43)	\$0.00	Project Totals for 91002-0200000 - Highlands - New Phone System
				New Phone System
Sigmanet, Inc	\$22,446.65	(\$22,446.65)	\$0.00	Technology Costs
	\$22,446.65	(\$22,446.65)	\$0.00	Project Totals for 91002-0250000 - Mountainview - New Phone System
		91002-0300	000 - Rio Vista - N	ew Phone System
Sigmanet, Inc	\$24,294.82	(\$24,294.82)	\$0.00	Technology Costs
	\$24,294.82	(\$24,294.82)	\$0.00	Project Totals for 91002-0300000 - Rio Vista - New Phone System
		91002-0350	000 - Rosedell - N	ew Phone System
Sigmanet, Inc	\$20,081.40	(\$20,081.40)	\$0.00	Technology Costs
	\$20,081.40	(\$20,081.40)	\$0.00	Project Totals for 91002-0350000 - Rosedell - New Phone System
		91002-040000	0 - Santa Clarita -	New Phone System
Sigmanet, Inc	\$19,990.98	(\$19,990.98)	\$0.00	Technology Costs
	\$19,990.98	(\$19,990.98)	\$0.00	Project Totals for 91002-0400000 - Santa Clarita - New Phone System
		91002-0450000	- Charles Helmers	s - New Phone System
Sigmanet, Inc	\$21,449.52	(\$21,449.52)	\$0.00	
	\$21,449.52	(\$21,449.52)	\$0.00	Project Totals for 91002-0450000 - Charles Helmers - New Phone System
		91002-050000	0 - Skyblue Mesa	- New Phone System
Sigmanet, Inc	\$17,595.75	(\$17,595.75)	\$0.00	Technology Costs
	\$17,595.75	(\$17,595.75)	\$0.00	Project Totals for 91002-0500000 - Skyblue Mesa - New Phone System
· · · · · · · · · · · · · · · · · · ·	·		· · · · · · · · · · · · · · · · · · ·	

		Encumbra	nces, Expenses and	Current Liabilities
VENDOR	ENCUMBRANCE	EXPENDITURE	BALANCE	DESCRIPTION
		91002-0550000) - James Foster -	New Phone System
Sigmanet, Inc	\$17,612.01	(\$17,612.01)	\$0.00	Technology Costs
	\$17,612.01	(\$17,612.01)	\$0.00	Project Totals for 91002-0550000 - James Foster - New Phone System
		91002-0650000) - Plum Canyon -	New Phone System
Sigmanet, Inc	\$18,852.30	(\$18,852.30)	\$0.00	Technology Costs
	\$18,852.30	(\$18,852.30)	\$0.00	Project Totals for 91002-0650000 - Plum Canyon - New Phone System
		91002-070000	00 - North Park - N	New Phone System
Sigmanet, Inc	\$21,217.55	(\$21,217.55)	\$0.00	Technology Costs
	\$21,217.55	(\$21,217.55)	\$0.00	Project Totals for 91002-0700000 - North Park - New Phone System
		91002-075000	00 - Bridgeport - N	New Phone System
Sigmanet, Inc	\$21,950.04	(\$21,950.04)	\$0.00	Technology Costs
	\$21,950.04	(\$21,950.04)	\$0.00	Project Totals for 91002-0750000 - Bridgeport - New Phone System
	4/7		0000 - Tesoro - Ne	,
Sigmanet, Inc	\$17,966.06	(\$17,966.06)		Technology Costs
	\$17,966.06	(\$17,966.06)	\$0.00	Project Totals for 91002-0800000 - Tesoro - New Phone System
		91002-085000	00 - West Creek - I	New Phone System
Sigmanet, Inc	\$21,095.33	(\$21,095.33)	\$0.00	Technology Costs
	\$21,095.33	(\$21,095.33)	\$0.00	Project Totals for 91002-0850000 - West Creek - New Phone System
	91003	3-0550000 - James	Foster - Lobby R	temodel/Single Point of Entry
ARC Document Solutions, Llc	\$1,308.67	(\$1,308.67)	\$0.00	Contracted Services
Blinds & Shutters Of All Kinds, Inc.	\$1,817.77	(\$1,817.77)	\$0.00	Blinds and Shutters
CDW Government, Inc.	\$1,786.87	(\$1,786.87)	(\$0.00)	Technology Costs
Dept. of General Services	\$8,117.29	(\$8,117.29)	\$0.00	DSA Fees
Division Of The State Architect	\$4,100.00	(\$4,100.00)	\$0.00	Plan Check Fees
Gonzalez Goodale Architects	\$18,358.00	(\$18,358.00)	\$0.00	Architect Fees
Home Depot Credit Services	\$146.73	(\$146.73)	\$0.00	Materials and Supplies
Office Depot	\$2,170.08	(\$2,170.08)	\$0.00	Materials and Supplies
Plumbing Authority	\$2,871.00	(\$2,871.00)	\$0.00	Plumbing Costs
Pyrotection Specialists, Inc.	\$1,250.00	(\$1,250.00)	\$0.00	Fire Protection
Redrock Security & Cabling, Inc.	\$1,916.72	(\$1,916.72)	\$0.00	Security Door Locks
Signal Multimedia	\$1,137.40	(\$1,137.40)	\$0.00	Advertising
Spec Compliance Service	\$3,575.00	(\$3,575.00)	\$0.00	DSA Inspector

\$0.00 Construction Costs

Construction Costs

\$0.00

\$26,770.00

\$564,328.70

(\$26,770.00)

(\$564,328.70)

T. Figg Casework Installations

The Nazerian Group

			•	
VENDOR	ENCUMBRANCE	EXPENDITURE	BALANCE	DESCRIPTION
	\$639,654.23	(\$639,654.23)	\$0.00	Project Totals for 91003-0550000 - James Foster - Lobby Remodel/Single Point of Entry
	9100	03-0700000 - North	n Park - Lobby Re	model/Single Point of Entry
Karnak Developments, Inc	\$42,817.82	(\$42,817.82)	\$0.00	Construction Costs
Rachlin Partners, Inc.	\$2,745.00	(\$2,745.00)	\$0.00	Architect Fees
	\$45,562.82	(\$45,562.82)	\$0.00	Project Totals for 91003-0700000 - North Park - Lobby Remodel/Single Point of Entry
	9100	3-0750000 - Bridge	eport - Lobby Rer	nodel - Single Point of Entry
Karnak Developments, Inc	\$46,256.04	(\$46,256.04)	\$0.00	Construction Costs
Rachlin Partners, Inc.	\$2,745.00	(\$2,745.00)	\$0.00	Architect Fees
	\$49,001.04	(\$49,001.04)	\$0.00	Project Totals for 91003-0750000 - Bridgeport - Lobby Remodel - Single Point of Entry
		91004-0650000 - F	Plum Canvon - Pa	rking Lot Control Gates
Carter Fence Company Inc.	\$8,450.00	(\$8,450.00)		Fencing Costs
Carron I cross Company mer	\$8,450.00	(\$8,450.00)		Project Totals for 91004-0650000 - Plum Canyon - Parking Lot Control Gates
	73,10000	(40,10000)	*****	
		04005 040	0000 Cadararaa	le Cita Fancina
		91003-010	0000 - Cedarcree	k - Site Fencing
Division Of The State Architect	\$0.00	\$0.00		Plan Check Fees
Division Of The State Architect	\$0.00 \$0.00		\$0.00	
Division Of The State Architect		\$0.00 \$0.00	\$0.00	Plan Check Fees Project Totals for 91005-0100000 - Cedarcreek - Site Fencing
		\$0.00 \$0.00	\$0.00 \$0.00 00000 - Highlands	Plan Check Fees Project Totals for 91005-0100000 - Cedarcreek - Site Fencing
	\$0.00	\$0.00 \$0.00 91005-02	\$0.00 \$0.00 00000 - Highlands \$18,980.00	Plan Check Fees Project Totals for 91005-0100000 - Cedarcreek - Site Fencing S - Site Fencing
	\$0.00 \$18,980.00	\$0.00 \$0.00 91005-02 \$0.00 \$0.00	\$0.00 \$0.00 00000 - Highlands \$18,980.00	Plan Check Fees Project Totals for 91005-0100000 - Cedarcreek - Site Fencing S - Site Fencing Fencing Costs Project Totals for 91005-0200000 - Highlands - Site Fencing
Carter Fence Company Inc.	\$0.00 \$18,980.00	\$0.00 \$0.00 91005-02 \$0.00 \$0.00	\$0.00 \$0.00 00000 - Highlands \$18,980.00 \$18,980.00	Plan Check Fees Project Totals for 91005-0100000 - Cedarcreek - Site Fencing S - Site Fencing Fencing Costs Project Totals for 91005-0200000 - Highlands - Site Fencing
Carter Fence Company Inc.	\$18,980.00 \$18,980.00	\$0.00 \$0.00 91005-020 \$0.00 \$0.00	\$0.00 \$0.00 00000 - Highlands \$18,980.00 \$18,980.00 000 - Mountainvie	Plan Check Fees Project Totals for 91005-0100000 - Cedarcreek - Site Fencing S - Site Fencing Fencing Costs Project Totals for 91005-0200000 - Highlands - Site Fencing ew - Site Fencing
Carter Fence Company Inc.	\$18,980.00 \$18,980.00 \$18,980.00	\$0.00 \$0.00 \$1005-02 \$0.00 \$0.00 \$1005-0250 (\$29,481.00) (\$29,481.00)	\$0.00 \$0.00 00000 - Highlands \$18,980.00 \$18,980.00 000 - Mountainvie	Plan Check Fees Project Totals for 91005-0100000 - Cedarcreek - Site Fencing S - Site Fencing Fencing Costs Project Totals for 91005-0200000 - Highlands - Site Fencing ew - Site Fencing Fencing Costs Project Totals for 91005-0250000 - Mountainview - Site Fencing
Carter Fence Company Inc. Magnum Fence And Security, Inc.	\$18,980.00 \$18,980.00 \$18,980.00	\$0.00 \$0.00 \$1005-02 \$0.00 \$0.00 \$1005-0250 (\$29,481.00) (\$29,481.00)	\$0.00 \$0.00 00000 - Highlands \$18,980.00 \$18,980.00 000 - Mountainvid \$0.00 \$0.00	Plan Check Fees Project Totals for 91005-0100000 - Cedarcreek - Site Fencing S - Site Fencing Fencing Costs Project Totals for 91005-0200000 - Highlands - Site Fencing ew - Site Fencing Fencing Costs Project Totals for 91005-0250000 - Mountainview - Site Fencing - Site Fencing
Carter Fence Company Inc. Magnum Fence And Security, Inc. ARC Document Solutions, LIc	\$18,980.00 \$18,980.00 \$18,980.00 \$29,481.00 \$29,481.00	\$0.00 \$0.00 \$0.00 \$0.00 \$0.00 \$1005-0250 (\$29,481.00) (\$29,481.00) \$91005-03	\$0.00 \$0.00 00000 - Highlands \$18,980.00 \$18,980.00 000 - Mountainvid \$0.00 \$0.00	Plan Check Fees Project Totals for 91005-0100000 - Cedarcreek - Site Fencing S - Site Fencing Fencing Costs Project Totals for 91005-0200000 - Highlands - Site Fencing ew - Site Fencing Fencing Costs Project Totals for 91005-0250000 - Mountainview - Site Fencing - Site Fencing
Carter Fence Company Inc. Magnum Fence And Security, Inc. ARC Document Solutions, LIc California Fencing, Inc	\$18,980.00 \$18,980.00 \$18,980.00 \$29,481.00 \$29,481.00	\$0.00 \$0.00 \$0.00 \$0.00 \$0.00 \$1005-0250 (\$29,481.00) (\$29,481.00) \$1005-03 (\$20.00)	\$0.00 \$0.00 00000 - Highlands \$18,980.00 \$18,980.00 000 - Mountainvid \$0.00 \$0.00 \$0.00	Plan Check Fees Project Totals for 91005-0100000 - Cedarcreek - Site Fencing S - Site Fencing Fencing Costs Project Totals for 91005-0200000 - Highlands - Site Fencing ew - Site Fencing Fencing Costs Project Totals for 91005-0250000 - Mountainview - Site Fencing - Site Fencing Contracted Services
Carter Fence Company Inc. Magnum Fence And Security, Inc. ARC Document Solutions, LIc California Fencing, Inc	\$18,980.00 \$18,980.00 \$18,980.00 \$29,481.00 \$29,481.00 \$20.00 \$72,633.00	\$0.00 \$0.00 \$0.00 \$0.00 \$0.00 \$1005-0250 (\$29,481.00) (\$29,481.00) (\$20,40) (\$20.00) (\$20.00)	\$0.00 \$0.00 \$0.00 \$18,980.00 \$18,980.00 \$0.00 \$0.00 \$0.00 \$0.00 \$0.00 \$0.00 \$0.00	Plan Check Fees Project Totals for 91005-0100000 - Cedarcreek - Site Fencing S - Site Fencing Fencing Costs Project Totals for 91005-0200000 - Highlands - Site Fencing ew - Site Fencing Fencing Costs Project Totals for 91005-0250000 - Mountainview - Site Fencing - Site Fencing Contracted Services Fence Installer
Carter Fence Company Inc. Magnum Fence And Security, Inc. ARC Document Solutions, LIc California Fencing, Inc	\$18,980.00 \$18,980.00 \$18,980.00 \$29,481.00 \$29,481.00 \$20.00 \$72,633.00 \$1,678.60	\$0.00 \$0.00 \$0.00 \$0.00 \$0.00 \$1005-0250 (\$29,481.00) (\$29,481.00) (\$29,481.00) (\$20.00) (\$72,633.00) (\$1,678.60) (\$74,331.60)	\$0.00 \$0.00 \$0.00 \$18,980.00 \$18,980.00 \$0.00 \$0.00 \$0.00 \$0.00 \$0.00 \$0.00 \$0.00	Plan Check Fees Project Totals for 91005-0100000 - Cedarcreek - Site Fencing S - Site Fencing Fencing Costs Project Totals for 91005-0200000 - Highlands - Site Fencing ew - Site Fencing Fencing Costs Project Totals for 91005-0250000 - Mountainview - Site Fencing - Site Fencing Contracted Services Fence Installer Advertising Project Totals for 91005-0300000 - Rio Vista - Site Fencing
Carter Fence Company Inc. Magnum Fence And Security, Inc. ARC Document Solutions, LIc California Fencing, Inc Signal Multimedia	\$18,980.00 \$18,980.00 \$18,980.00 \$29,481.00 \$29,481.00 \$20.00 \$72,633.00 \$1,678.60	\$0.00 \$0.00 \$0.00 \$0.00 \$0.00 \$1005-0250 (\$29,481.00) (\$29,481.00) (\$29,481.00) (\$20.00) (\$72,633.00) (\$1,678.60) (\$74,331.60)	\$0.00 \$0.00 \$0.00 \$18,980.00 \$18,980.00 \$0.00 \$0.00 \$0.00 \$0.00 \$0.00 \$0.00 \$0.00	Plan Check Fees Project Totals for 91005-0100000 - Cedarcreek - Site Fencing S - Site Fencing Fencing Costs Project Totals for 91005-0200000 - Highlands - Site Fencing ew - Site Fencing Fencing Costs Project Totals for 91005-0250000 - Mountainview - Site Fencing - Site Fencing Contracted Services Fence Installer Advertising Project Totals for 91005-0300000 - Rio Vista - Site Fencing

91006-0400000 - Santa Clarita - Fire Alarm Replacement

Encumbrances, Expenses and Current Liabilities						
VENDOR	ENCUMBRANCE	EXPENDITURE	BALANCE	DESCRIPTION		
Gonzalez Goodale Architects	\$41,670.72	(\$13,422.78)	\$28,247.94	Architect Fees		
	\$41,670.72	(\$13,422.78)	\$28,247.94	Project Totals for 91006-0400000 - Santa Clarita - Fire Alarm Replacement		
				le Point of Entry Fence		
Division Of The State Architect	\$2,970.00	(\$2,970.00)	\$0.00			
	\$2,970.00	(\$2,970.00)	\$0.00	Project Totals for 91007-0100000 - Cedarcreek - Single Point of Entry Fence		
91007-0200000 - Highlands - Single Point of Entry Fence						
Magnum Fence And Security, Inc.	\$10,797.00	(\$10,797.00)	\$0.00			
	\$10,797.00	(\$10,797.00)	\$0.00	Project Totals for 91007-0200000 - Highlands - Single Point of Entry Fence		
		91007-0400000 - 9	Santa Clarita - Sing	gle Point of Entry Fence		
Magnum Fence And Security, Inc.	\$53,000.00	(\$53,000.00)	\$0.00	Fencing Costs		
Newhall-Valencia Lock & Key	\$989.00	(\$989.00)	\$0.00	Security Costs		
	\$53,989.00	(\$53,989.00)	\$0.00	Project Totals for 91007-0400000 - Santa Clarita - Single Point of Entry Fence		
		91007-0800000) - Tesoro - Single	Point of Entry Fence		
Blinds & Shutters Of All Kinds, Inc.	\$328.90	(\$328.90)	\$0.00	Blinds and Shutters		
Floor Connection, Inc.	\$0.00	\$0.00	\$0.00	Flooring Costs		
Karnak Developments, Inc	\$15,653.05	(\$15,653.05)	\$0.00	Construction Costs		
Mariscal Painting	\$0.00	\$0.00	\$0.00	Painting Contractor		
Office Depot	\$0.00	\$0.00	\$0.00	Materials and Supplies		
Rachlin Partners, Inc.	\$0.00	\$0.00	\$0.00	Architect Fees		
T. Figg Casework Installations	\$0.00	\$0.00	\$0.00	Construction Costs		
The Nazerian Group	\$18,975.00	(\$18,975.00)	\$0.00	Construction Costs		

91009-0250000 - Mountainview - Communication System/PA

\$0.00 Blinds & Shutters

\$0.00 Project Totals for 91007-0800000 - Tesoro - Single Point of Entry Fence

\$0.00

(\$34,956.95)

\$0.00

\$34,956.95

Convergeone, Inc	\$26,211.08	(\$26,211.08)	\$0.00	Technology Costs
G&Y General Contractors, Inc.	\$1,610.00	(\$1,610.00)	\$0.00	General Contractor
	\$27,821.08	(\$27,821.08)	\$0.00	Project Totals for 91009-0250000 - Mountainview - Communication System/PA

91009-0450000 - Charles Helmers - Communication System/PA

Convergeone, Inc	\$19,320.40	(\$8,176.28)	\$11,144.12	Technology Costs
G&Y General Contractors, Inc.	\$15,415.00	(\$15,415.00)	\$0.00	General Contractor
	\$34,735.40	(\$23,591.28)	\$11,144.12	Project Totals for 91009-0450000 - Charles Helmers - Communication System/PA

91009-0500000 - Communication System/PA - Skyblue Mesa

Pacificom \$1,989.38 (\$1,989.38) \$0.00 Technology Costs	Pacificom
---	-----------

Vertical V, Inc.

	Encumbrances, Expenses and Current Liabilities					
VENDOR	ENCUMBRANCE	EXPENDITURE	BALANCE	DESCRIPTION		
	\$1,989.38	(\$1,989.38)	\$0.00	Project Totals for 91009-0500000 - Communication System/PA - Skyblue Mesa		
91009-0550000 - Communication System/PA - James Foster						
Convergeone, Inc	\$27,522.66	(\$27,522.66)	\$0.00	Technology Costs		
Redrock Security & Cabling, Inc.	\$250.00	(\$250.00)	\$0.00	Security Door Locks		
	\$27,772.66	(\$27,772.66)	\$0.00	Project Totals for 91009-0550000 - Communication System/PA - James Foster		
		91011	-0300000 - Rio Vis	ta - Seismic		
HMC Architects, Inc	\$34,788.00	(\$15,653.15)	\$19,134.85	Architect Fees		
	\$34,788.00	(\$15,653.15)	\$19,134.85	Project Totals for 91011-0300000 - Rio Vista - Seismic		
92001-0000000 - District Office - Switch Replace/Connectivity (IT)						
Allconnected Inc	\$375,700.17	(\$375,700.17)	\$0.00	Technology Costs		
Bowie, Arneson, Wiles & Giannone	\$922.50	(\$922.50)	\$0.00	Legal/Auditors		
	\$376,622.67	(\$376,622.67)	\$0.00	Project Totals for 92001-0000000 - District Office - Switch Replace/Connectivity (IT)		
92001-0000007 - M & O - Switch Replace/Connectivity (IT)						
Allconnected Inc	\$25,407.13	(\$25,407.13)	\$0.00	Technology Costs		
	\$25,407.13	(\$25,407.13)	\$0.00	Project Totals for 92001-0000007 - M & O - Switch Replace/Connectivity (IT)		
	92	2001-0100000 - Ce	darcreek - Switch	Replace/Connectivity (IT)		
Allconnected Inc	\$109,726.43	(\$109,726.43)	\$0.00	Technology Costs		
	\$109,726.43	(\$109,726.43)	\$0.00	Project Totals for 92001-0100000 - Cedarcreek - Switch Replace/Connectivity (IT)		
		92001-0150000 - E	mblem - Switch R	eplace/Connectivity (IT)		
Allconnected Inc	\$180,339.20	(\$180,339.20)	\$0.00	Technology Costs		
	\$180,339.20	(\$180,339.20)	\$0.00	Project Totals for 92001-0150000 - Emblem - Switch Replace/Connectivity (IT)		
	9)2001-0200000 - Hi	ghlands - Switch l	Replace/Connectivity (IT)		
Allconnected Inc	\$137,451.23	(\$137,451.23)	\$0.00	Technology Costs		
	\$137,451.23	(\$137,451.23)	\$0.00	Project Totals for 92001-0200000 - Highlands - Switch Replace/Connectivity (IT)		
	92001-0250000 - Mountainview - Switch Replace/Connectivity (IT)					
Allconnected Inc	\$141,658.24	(\$141,658.24)	\$0.00	Technology Costs		
	\$141,658.24	(\$141,658.24)	\$0.00	Project Totals for 92001-0250000 - Mountainview - Switch Replace/Connectivity (IT)		
	•	92001-0300000 - R	io Vista - Switch F	Replace/Connectivity (IT)		
Allconnected Inc	\$126,299.79	(\$126,299.79)		Technology Costs		

\$126,299.79

(\$126,299.79)

\$0.00 Project Totals for 92001-0300000 - Rio Vista - Switch Replace/Connectivity (IT)

		Encumbrance	es, Expenses and (Current Liabilities		
VENDOR	ENCUMBRANCE E	XPENDITURE	BALANCE	DESCRIPTION		
	920	01-0350000 - Rose	edell - Switch R	Replace/Connectivity (IT)		
Allconnected Inc	\$135,424.86	(\$135,424.86)	\$0.00	Technology Costs		
	\$135,424.86	(\$135,424.86)	\$0.00	Project Totals for 92001-0350000 - Rosedell - Switch Replace/Connectivity (IT)		
	92001	-0400000 - Santa	Clarita - Switch	n Replace/Connectivity (IT)		
Allconnected Inc	\$108,816.84	(\$108,816.84)		Technology Costs		
	\$108,816.84	(\$108,816.84)	\$0.00	Project Totals for 92001-0400000 - Santa Clarita - Switch Replace/Connectivity (IT)		
92001-0450000 - Charles Helmers - Switch Replace/Connectivity (IT)						
Allconnected Inc	\$148,614.58	(\$148,614.58)	\$0.00	Technology Costs		
	\$148,614.58	(\$148,614.58)	\$0.00	Project Totals for 92001-0450000 - Charles Helmers - Switch Replace/Connectivity (IT)		
92001-0500000 - Skyblue Mesa - Switch Replace/Connectivity (IT)						
Allconnected Inc	\$123,769.57	(\$123,769.57)	\$0.00	Technology Costs		
	\$123,769.57	(\$123,769.57)	\$0.00	Project Totals for 92001-0500000 - Skyblue Mesa - Switch Replace/Connectivity (IT)		
				h Replace/Connectivity (IT)		
Allconnected Inc	\$127,834.20	(\$127,834.20)		Technology Costs		
	\$127,834.20	(\$127,834.20)	\$0.00	Project Totals for 92001-0550000 - James Foster - Switch Replace/Connectivity (IT)		
	92001	-0650000 - Plum C	Canyon - Switch	h Replace/Connectivity (IT)		
Allconnected Inc	\$128,118.97	(\$128,118.97)	\$0.00	Technology Costs		
	\$128,118.97	(\$128,118.97)	\$0.00	Project Totals for 92001-0650000 - Plum Canyon - Switch Replace/Connectivity (IT)		
	9200	1-0700000 - North	Park - Switch	Replace/Connectivity (IT)		
Allconnected Inc	\$126,705.51	(\$126,705.51)	\$0.00	Technology Costs		
	\$126,705.51	(\$126,705.51)	\$0.00	Project Totals for 92001-0700000 - North Park - Switch Replace/Connectivity (IT)		
	9200	1-0750000 - Bridg	eport - Switch	Replace/Connectivity (IT)		
Allconnected Inc	\$138,722.30	(\$138,722.30)	\$0.00	Technology Costs		
	\$138,722.30	(\$138,722.30)	\$0.00	Project Totals for 92001-0750000 - Bridgeport - Switch Replace/Connectivity (IT)		
	920	001-0800000 - Tes	soro - Switch Re	eplace/Connectivity (IT)		
Allconnected Inc	\$122,148.93	(\$122,148.93)	\$0.00			
	\$122,148.93	(\$122,148.93)	\$0.00	Project Totals for 92001-0800000 - Tesoro - Switch Replace/Connectivity (IT)		
	9200 ⁻	1-0850000 - West	Creek - Switch	Replace/Connectivity (IT)		

\$0.00 | Technology Costs

\$200,977.61

\$200,977.61

(\$200,977.61)

(\$200,977.61)

Allconnected Inc

\$0.00 Project Totals for 92001-0850000 - West Creek - Switch Replace/Connectivity (IT)

Encumbrances, Expenses and Current Liabilities							
VENDOR	ENCUMBRANCE	EXPENDITURE	BALANCE	DESCRIPTION			
		92002-02	00000 - Highlands	- Site Drainage			
Carter Fence Company Inc.	\$2,950.00	(\$2,950.00)	\$0.00	Fencing Costs			
PSOMAS	\$20,225.00	(\$20,225.00)	\$0.00	Contracted Services			
R.C. Becker & Son, Inc.	\$108,896.25	(\$108,896.25)	\$0.00	Land Improvements			
Signal Multimedia	\$947.48	(\$947.48)	\$0.00	Advertising			
	\$133,018.73	(\$133,018.73)	\$0.00	Project Totals for 92002-0200000 - Highlands - Site Drainage			
		92002-04500	000 - Charles Helm	ers - Site Drainage			
R.C. Becker & Son, Inc.	\$57,805.54	(\$57,805.54)	(\$0.00)	Land Improvements			
	\$57,805.54	(\$57,805.54)	(\$0.00)	Project Totals for 92002-0450000 - Charles Helmers - Site Drainage			
[92004-0100000 - Cedarcreek - Survey Underground Utilities						
PSOMAS	\$38,500.00	(\$38,500.00)	\$0.00				
	\$38,500.00	(\$38,500.00)	\$0.00	Project Totals for 92004-0100000 - Cedarcreek - Survey Underground Utilities			
		92006-0	750000 - Bridgepo				
American Building Automation, Inc.	\$71,653.00	(\$71,653.00)	\$0.00				
	\$71,653.00	(\$71,653.00)	\$0.00	Project Totals for 92006-0750000 - Bridgeport - HVAC EMS			
		9200	8-0300000 - Rio Vi	ista - HVAC			
Pacific Mechanical Service, Inc.	\$24,600.00	\$0.00	\$24,600.00	HVAC			
Sigler Wholesale Distributors	\$45,726.06	(\$45,726.06)	\$0.00	HVAC Supplies			
	\$70,326.06	(\$45,726.06)	\$24,600.00	Project Totals for 92008-0300000 - Rio Vista - HVAC			
		92021-0000000	- District Office - I	nteractive Flat Panels			
Bowie, Arneson, Wiles & Giannone	\$8,733.60	(\$8,733.60)	\$0.00	Legal/Auditors			
CDW Government, Inc.	\$362.96	(\$362.96)	\$0.00	Technology Costs			
Collaboration Solutions, Inc	\$1,526.00	(\$1,526.00)	\$0.00	Technology Costs			
ELB US Inc.	\$22,049.42	(\$22,049.42)	\$0.00	Technology Costs			
Signal Multimedia	\$1,422.00	(\$1,422.00)	\$0.00	Advertising			
	\$34,093.98	(\$34,093.98)	\$0.00	Project Totals for 92021-0000000 - District Office - Interactive Flat Panels			
	92021-0100000 - Cedarcreek - Interactive Flat Panels						
CDW Government, Inc.	\$604.95	(\$604.95)	\$0.00	Technology Costs			
Collaboration Solutions, Inc	\$6,104.00	(\$6,104.00)	\$0.00	Technology Costs			
ELB US Inc.	\$152,636.15	(\$152,636.15)	\$0.00	Technology Costs			
	\$159,345.10	(\$159,345.10)	\$0.00	Project Totals for 92021-0100000 - Cedarcreek - Interactive Flat Panels			
	ψ103,343.10	(#103,543.10)	\$0.00	1 TOJOUT TOTALS TO SEAL TO TOUGOU - DECINITION - INTERACTIVE FIRST AND S			

92021-0150000 - Emblem - Interactive Flat Panels

Encumbrances, Expenses and Current Liabilities							
VENDOR	ENCUMBRANCE	EXPENDITURE	BALANCE	DESCRIPTION			
CDW Government, Inc.	\$1,374.40	(\$1,374.40)	\$0.00	Technology Costs			
Collaboration Solutions, Inc	\$10,376.80	(\$10,376.80)	\$0.00				
ELB US Inc.	\$265,829.00	(\$265,829.00)	\$0.00	Technology Costs			
	\$277,580.20	(\$277,580.20)	\$0.00	Project Totals for 92021-0150000 - Emblem - Interactive Flat Panels			
92021-0200000 - Highlands - Interactive Flat Panels							
CDW Government, Inc.	\$574.70	(\$574.70)	\$0.00	Technology Costs			
Collaboration Solutions, Inc	\$5,798.80	(\$5,798.80)	\$0.00	Technology Costs			
ELB US Inc.	\$134,182.75	(\$134,182.75)	\$0.00	Technology Costs			
	\$140,556.25	(\$140,556.25)	\$0.00	Project Totals for 92021-0200000 - Highlands - Interactive Flat Panels			
	92021-0250000 - Mountainview - Interactive Flat Panels						
CDW Government, Inc.	\$937.67	(\$937.67)	\$0.00	Technology Costs			
Collaboration Solutions, Inc	\$9,461.20	(\$9,461.20)	\$0.00	Technology Costs			
ELB US Inc.	\$249,421.75	(\$249,421.75)	\$0.00	Technology Costs			
	\$259,820.62	(\$259,820.62)	\$0.00	Project Totals for 92021-0250000 - Mountainview - Interactive Flat Panels			
		92021-03000	00 - Rio Vista - Inte	eractive Flat Panels			
CDW Government, Inc.	\$756.19	(\$756.19)	\$0.00	Technology Costs			
Collaboration Solutions, Inc	\$7,630.00	(\$7,630.00)	\$0.00	Technology Costs			
ELB US Inc.	\$181,881.00	(\$181,881.00)	\$0.00	Technology Costs			
	\$190,267.19	(\$190,267.19)	\$0.00	Project Totals for 92021-0300000 - Rio Vista - Interactive Flat Panels			
		92021-03500	00 - Rosedell - Inte	eractive Flat Panels			
CDW Government, Inc.	\$967.92	(\$967.92)	\$0.00				
Collaboration Solutions, Inc	\$9,766.40	(\$9,766.40)	\$0.00	Technology Costs			
ELB US Inc.	\$239,485.53	(\$239,485.53)	\$0.00	Technology Costs			
	\$250,219.85	(\$250,219.85)	\$0.00	Project Totals for 92021-0350000 - Rosedell - Interactive Flat Panels			
92021-0400000 - Santa Clarita - Interactive Flat Panels							
CDW Government, Inc.	\$695.69	(\$695.69)	\$0.00				
Collaboration Solutions, Inc	\$7,019.60	(\$7,019.60)	\$0.00	Technology Costs			
ELB US Inc.	\$185,531.75	(\$185,531.75)	\$0.00	Technology Costs			
	\$193,247.04	(\$193,247.04)	\$0.00	Project Totals for 92021-0400000 - Santa Clarita - Interactive Flat Panels			

92021-0450000 - Charles Helmers - Interactive Flat Panels

CDW Government, Inc.	\$907.43	(\$907.43)	\$0.00	Technology Costs
Collaboration Solutions, Inc	\$9,156.00	(\$9,156.00)	\$0.00	Technology Costs
ELB US Inc.	\$229,678.00	(\$229,678.00)	\$0.00	Technology Costs
	\$239,741.43	(\$239,741.43)	\$0.00	Project Totals for 92021-0450000 - Charles Helmers - Interactive Flat Panels

Encumbrances, Expenses and Current Liabilities

	Encumbrances, Expenses and Current Liabilities						
VENDOR	ENCUMBRANCE	EXPENDITURE	BALANCE	DESCRIPTION			
		92021-0500000	- Skyblue Mesa - I	nteractive Flat Panels			
CDW Government, Inc.	\$756.19	(\$756.19)	\$0.00	Technology Costs			
Collaboration Solutions, Inc	\$7,630.00	(\$7,630.00)	\$0.00	Technology Costs			
ELB US Inc.	\$163,985.00	(\$163,985.00)	\$0.00	Technology Costs			
	\$172,371.19	(\$172,371.19)	\$0.00	Project Totals for 92021-0500000 - Skyblue Mesa - Interactive Flat Panels			
	92021-0550000 - James Foster - Interactive Flat Panels						
CDW Government, Inc.	\$725.94	(\$725.94)	\$0.00	Technology Costs			
Collaboration Solutions, Inc	\$7,324.80	(\$7,324.80)	\$0.00				
ELB US Inc.	\$186,782.00	(\$186,782.00)	·	· ·			
	\$194,832.74	(\$194,832.74)		Project Totals for 92021-0550000 - James Foster - Interactive Flat Panels			
		02024 0650000	Dium Convon II	nterpetive Flet Penele			
CDW Comment Inc	\$700.44			nteractive Flat Panels			
CDW Government, Inc.	\$786.44	(\$786.44)		Technology Costs			
Collaboration Solutions, Inc	\$7,935.20	(\$7,935.20)	\$0.00	Technology Costs			
ELB US Inc.	\$189,480.00	(\$189,480.00)	\$0.00	Technology Costs			
	\$198,201.64	(\$198,201.64)	\$0.00	Project Totals for 92021-0650000 - Plum Canyon - Interactive Flat Panels			
		92021-070000	0 - North Park - Int	teractive Flat Panels			
CDW Government, Inc.	\$937.67	(\$937.67)	\$0.00	Technology Costs			
Collaboration Solutions, Inc	\$9,461.20	(\$9,461.20)	\$0.00	Technology Costs			
ELB US Inc.	\$222,079.00	(\$222,079.00)	\$0.00	Technology Costs			
	\$232,477.87	(\$232,477.87)	\$0.00	Project Totals for 92021-0700000 - North Park - Interactive Flat Panels			
		92021-075000	0 - Bridgeport - Int	teractive Flat Panels			
CDW Government, Inc.	\$1,058.66	(\$1,058.66)	\$0.00	Technology Costs			
Collaboration Solutions, Inc	\$10,682.00	(\$10,682.00)	\$0.00	Technology Costs			
ELB US Inc.	\$259,915.76	(\$259,915.76)	\$0.00	Technology Costs			
	\$271,656.42	(\$271,656.42)	\$0.00	Project Totals for 92021-0750000 - Bridgeport - Interactive Flat Panels			
		92021-08000	000 - Tesoro - Inter	ractive Flat Panels			
CDW Government, Inc.	\$725.94	(\$725.94)	\$0.00	Technology Costs			
Collaboration Solutions, Inc	\$7,324.80	(\$7,324.80)	\$0.00	Technology Costs			
ELB US Inc.	\$182,081.00	(\$182,081.00)	\$0.00	Technology Costs			
	\$190,131.74	(\$190,131.74)	\$0.00	Project Totals for 92021-0800000 - Tesoro - Interactive Flat Panels			
		92021-0850000) - West Creek - In	teractive Flat Panels			
CDW Government, Inc.	\$1,028.42	(\$1,028.42)	\$0.00				
Collaboration Solutions, Inc	\$10,376.80	(\$10,376.80)	\$0.00	Technology Costs			
	7.2,2.200	(+15,515.66)	+3.00				

\$0.00 Technology Costs

\$284,220.00

(\$284,220.00)

ELB US Inc.

	Encumbrances, Expenses and Current Liabilities						
VENDOR	ENCUMBRANCE	EXPENDITURE	BALANCE	DESCRIPTION			
	\$295,625.22	(\$295,625.22)	\$0.00	Project Totals for 92021-0850000 - West Creek - Interactive Flat Panels			
	9202	2-0000000 - Distri	ct Office New Ser	vers & Power Upgrade for IT			
Sigmanet, Inc	\$216,159.39	(\$216,159.39)	\$0.00	Technology Costs			
	\$216,159.39	(\$216,159.39)	\$0.00	Project Totals for 92022-0000000 - District Office New Servers & Power Upgrade for IT			
93001-0000000 - HVAC Zone Upgrade for District Office 2nd Floor							
Pacific Mechanical Service, Inc.	\$10,850.00	(\$10,850.00)	\$0.00	HVAC			
	\$10,850.00	(\$10,850.00)	\$0.00	Project Totals for 93001-0000000 - HVAC Zone Upgrade for District Office 2nd Floor			
93002-0200000 - Highlands - Activity & Turf Areas							
ABC Playground Safety (JTD)	\$700.00	\$0.00	\$700.00	Playground Safety Testing			
Dave Bang Associates, Inc. Of California	\$64,741.66	\$0.00	\$64,741.66	Playground Equipment			
	\$65,441.66	\$0.00	\$65,441.66	Project Totals for 93002-0200000 - Highlands - Activity & Turf Areas			
	93002-0300000 - Rio Vista - Activity & Turf Areas						
ABC Playground Safety (JTD)	\$900.00	\$0.00	\$900.00	Playground Safety Testing			
Dave Bang Associates, Inc. Of California	\$89,279.56	\$0.00	\$89,279.56	Playground Equipment			
	\$90,179.56	\$0.00	\$90,179.56	Project Totals for 93002-0300000 - Rio Vista - Activity & Turf Areas			
		93002-0400000	- Santa Clarita - A	Activity & Turf Areas			
ABC Playground Safety (JTD)	\$900.00	(\$900.00)	\$0.00	Playground Safety Testing			
Dave Bang Associates, Inc. Of California	\$131,985.83	(\$131,985.83)	\$0.00	Playground Equipment			
	\$132,885.83	(\$132,885.83)	\$0.00	Project Totals for 93002-0400000 - Santa Clarita - Activity & Turf Areas			
		93002-0550000	- James Foster -	Activity & Turf Areas			
ABC Playground Safety (JTD)	\$700.00	(\$700.00)	\$0.00	Playground Safety Testing			
Dave Bang Associates, Inc. Of California	\$47,314.08	(\$47,314.08)	\$0.00	Playground Equipment			
	\$48,014.08	(\$48,014.08)	\$0.00	Project Totals for 93002-0550000 - James Foster - Activity & Turf Areas			
		93002-070000	0 - North Park - A	ctivity & Turf Areas			
ABC Playground Safety (JTD)	\$1,600.00	(\$900.00)	\$700.00	Playground Safety Testing			
Dave Bang Associates, Inc. Of California	\$164,331.33	(\$100,410.58)	\$63,920.75	Playground Equipment			
	\$165,931.33	(\$101,310.58)	\$64,620.75	Project Totals for 93002-0700000 - North Park - Activity & Turf Areas			
		93002-075000	0 - Bridgeport - A	ctivity & Turf Areas			
ABC Playground Safety (JTD)	\$900.00	\$0.00	<u>_ </u>	Playground Safety Testing			
Dave Bang Associates, Inc. Of California	\$97,527.87	\$0.00	\$97,527.87	Playground Equipment			
	\$98,427.87	\$0.00	\$98,427.87	Project Totals for 93002-0750000 - Bridgeport - Activity & Turf Areas			

Encumbrances, Expenses and Current Liabilities								
VENDOR	ENCUMBRANCE	EXPENDITURE	BALANCE	DESCRIPTION				
	93003-0250000 - Mountainview - Asphalt Concrete Pavement - Play C							
Mission Paving and Sealing, Inc	\$22,172.00	(\$22,172.00)	\$0.00	Paving & Sealing				
	\$22,172.00	(\$22,172.00)	\$0.00	Project Totals for 93003-0250000 - Mountainview - Asphalt Concrete Pavement - Play C				
93003-0300000 - Rio Vista - Asphalt/Concrete Pavement - Play Court								
Mission Paving and Sealing, Inc	\$20,655.00	(\$20,655.00)	\$0.00	Paving & Sealing				
	\$20,655.00	(\$20,655.00)	\$0.00	Project Totals for 93003-0300000 - Rio Vista - Asphalt/Concrete Pavement - Play Court				
93003-0400000 - Santa Clarita - Asphalt/Concrete Pavement - Play C								
Dave Bang Associates, Inc. Of California	\$0.00	\$0.00	\$0.00	75 11				
Gonzalez Goodale Architects	\$93,600.00	\$0.00	\$93,600.00	Architect Fees				
	\$93,600.00	\$0.00	\$93,600.00	Project Totals for 93003-0400000 - Santa Clarita - Asphalt/Concrete Pavement - Play C				
Mission Paving and Sealing, Inc	93003 \$13,665.00	3-0450000 - Charle (\$13,665.00)		alt/Concrete Pavement - Play				
wission Faving and Seating, inc	\$13,665.00	(\$13,665.00)		Project Totals for 93003-0450000 - Charles Helmers - Asphalt/Concrete Pavement - Play				
Mission Paving and Sealing, Inc	\$18,500.00 \$18,500.00	(\$18,500.00) (\$18,500.00)	\$0.00 \$0.00	Project Totals for 93003-0750000 - Bridgeport - Asphalt/Concrete Pavement - Play Cour				
				- Shade Structure				
Nv5 West, Inc	\$8,875.50	\$0.00	\$8,875.50					
	\$8,875.50	\$0.00	\$8,875.50	Project Totals for 93004-0100000 - Cedarcreek - Shade Structure				
		93004-0450000	- Charles Helme	rs - Shade Structure				
Nv5 West, Inc	\$9,689.00	\$0.00	\$9,689.00	Other Construction Costs				
	\$9,689.00	\$0.00	\$9,689.00	Project Totals for 93004-0450000 - Charles Helmers - Shade Structure				
		93004-0750	000 - Bridgeport -	- Shade Structure				
ARC Document Solutions, Llc	\$403.30	(\$403.30)	\$0.00	Contracted Services				
GHM Construction & Engineering	\$14,973.00	(\$14,973.00)	\$0.00	General Contractor				
Greenshine New Energy	\$22,228.78	(\$22,228.78)	\$0.00	Solar Light Poles Providers				
HMC Architects, Inc	\$0.00	\$0.00	\$0.00	Architect Fees				
Mark Beall & Associates	\$2,790.00	(\$2,790.00)	\$0.00	Landscape Architecture				
Nv5 West, Inc	\$29,411.50	(\$4,854.00)	\$24,557.50	Other Construction Costs				
Shade Structures	\$89,790.00	(\$89,790.00)	\$0.00	Shade Structure Contractor				
The Nazerian Group	\$18,584.00	(\$18,584.00)	\$0.00					
Valley Pest Control	\$2,500.00	(\$2,500.00)	\$0.00	Pest Control				

VENDOR	ENCUMBRANCE	EXPENDITURE	BALANCE	DESCRIPTION
	\$180,680.58	(\$156,123.08)	\$24,557.50	Project Totals for 93004-0750000 - Bridgeport - Shade Structure
				lew Flex Classroom
California Geological Survey	\$1,800.00	(\$1,800.00)	\$0.00	Other Construction Costs
Division Of The State Architect	\$6,930.00	(\$6,930.00)	\$0.00	Plan Check Fees
HMC Architects, Inc	\$54,234.25	(\$344.25)	\$53,890.00	Architect Fees
JTS Modular Inc	\$590,000.00	(\$233,282.00)	\$356,718.00	Portable/Modular Building Designer/Builder
each Group Inc.	\$5,150.00	\$0.00	\$5,150.00	DSA In-plant Inspector
Nv5 West, Inc	\$25,366.50	\$0.00	\$25,366.50	Other Construction Costs
RMA Group	\$12,650.00	(\$12,650.00)	\$0.00	Geotechnical Services Consultant
SGH Architects, Inc.	\$53,820.00	\$0.00	\$53,820.00	Architect Fees
	\$749,950.75	(\$255,006.25)	\$494,944.50	Project Totals for 93006-0100000 - Cedarcreek - New Flex Classroom
ARC Document Solutions, Llc	\$1,435.98	93006-020000	0 - Highlands - N	ew Flex Classroom Contracted Services
	\$3,600.00	(\$3,600.00)	\$0.00	Other Construction Costs
California Geological Survey Division Of The State Architect	\$9,110.00	(\$9,110.00)	\$0.00	Plan Check Fees
Fire Ace Inc	\$175.00	(\$9,110.00)	\$0.00	Fire Protection
HMC Architects, Inc	\$11,805.75	· /	\$0.00	Architect Fees
JTS Modular Inc	\$11,803.73	(\$11,805.75) \$0.00	\$0.00	Portable/Modular Building Designer/Builder
Koury Engineering & Testing	\$10,600.00	(\$10,600.00)	\$0.00	Testing & Surveys
Leach Group Inc.	\$0.00	\$0.00	\$0.00	DSA In-plant Inspector
Nv5 West, Inc	\$0.00	\$0.00	\$0.00	Other Construction Costs
110 11631, 1116	· ·	· ·	\$0.00	CEQA Consultant
Discoworks Inc	\$5,077,00 L			
Placeworks, Inc.	\$5,077.00 \$38,500.00	(\$5,077.00)	· · · · · · · · · · · · · · · · · · ·	
PSOMAS	\$38,500.00	(\$38,500.00)	\$0.00	Contracted Services
PSOMAS Signal Multimedia	\$38,500.00 \$1,687.60	(\$38,500.00) (\$1,687.60)	\$0.00 \$0.00	Contracted Services Advertising
PSOMAS Signal Multimedia	\$38,500.00 \$1,687.60 \$1,669.60	(\$38,500.00) (\$1,687.60) (\$1,669.60)	\$0.00 \$0.00 \$0.00	Contracted Services Advertising Advertising
PSOMAS Signal Multimedia	\$38,500.00 \$1,687.60	(\$38,500.00) (\$1,687.60)	\$0.00 \$0.00	Contracted Services Advertising
PSOMAS Signal Multimedia The Signal	\$38,500.00 \$1,687.60 \$1,669.60 \$83,660.93	(\$38,500.00) (\$1,687.60) (\$1,669.60) (\$83,660.93) 93006-0250000	\$0.00 \$0.00 \$0.00 \$0.00	Contracted Services Advertising Advertising Project Totals for 93006-0200000 - Highlands - New Flex Classroom New Flex Classroom
PSOMAS Signal Multimedia The Signal Gonzalez Goodale Architects	\$38,500.00 \$1,687.60 \$1,669.60 \$83,660.93	(\$38,500.00) (\$1,687.60) (\$1,669.60) (\$83,660.93) 93006-0250000 (\$1,518.75)	\$0.00 \$0.00 \$0.00 \$0.00 - Mountainview -	Contracted Services Advertising Advertising Project Totals for 93006-0200000 - Highlands - New Flex Classroom New Flex Classroom Architect Fees
PSOMAS Signal Multimedia The Signal Gonzalez Goodale Architects Koury Engineering & Testing	\$38,500.00 \$1,687.60 \$1,669.60 \$83,660.93 \$1,518.75 \$10,600.00	(\$38,500.00) (\$1,687.60) (\$1,669.60) (\$83,660.93) 93006-0250000 (\$1,518.75) (\$10,600.00)	\$0.00 \$0.00 \$0.00 \$0.00 - Mountainview - \$0.00 \$0.00	Contracted Services Advertising Advertising Project Totals for 93006-0200000 - Highlands - New Flex Classroom New Flex Classroom Architect Fees Testing & Surveys
PSOMAS Signal Multimedia The Signal Gonzalez Goodale Architects	\$38,500.00 \$1,687.60 \$1,669.60 \$83,660.93	(\$38,500.00) (\$1,687.60) (\$1,669.60) (\$83,660.93) 93006-0250000 (\$1,518.75)	\$0.00 \$0.00 \$0.00 \$0.00 - Mountainview -	Contracted Services Advertising Advertising Project Totals for 93006-0200000 - Highlands - New Flex Classroom New Flex Classroom Architect Fees
PSOMAS Signal Multimedia The Signal Gonzalez Goodale Architects Coury Engineering & Testing	\$38,500.00 \$1,687.60 \$1,669.60 \$83,660.93 \$1,518.75 \$10,600.00	(\$38,500.00) (\$1,687.60) (\$1,669.60) (\$83,660.93) 93006-0250000 (\$1,518.75) (\$10,600.00)	\$0.00 \$0.00 \$0.00 \$0.00 - Mountainview - \$0.00 \$0.00	Contracted Services Advertising Advertising Project Totals for 93006-0200000 - Highlands - New Flex Classroom New Flex Classroom Architect Fees Testing & Surveys

\$0.00 | Contracted Services

\$0.00 Project Totals for 93006-0300000 - Rio Vista - New Flex Classroom

\$42,000.00

\$42,000.00

(\$42,000.00)

(\$42,000.00)

PSOMAS

	Encumbrances, Expenses and Gurrent Elabinues				
VENDOR	ENCUMBRANCE	EXPENDITURE	BALANCE	DESCRIPTION	
		93006-03500	000 - Rosedell - Ne	ew Flex Classroom	
ARC Document Solutions, Llc	\$91.37	(\$91.37)	\$0.00	Contracted Services	
HMC Architects, Inc	\$303.75	(\$303.75)	\$0.00	Architect Fees	
PSOMAS	\$38,500.00	(\$38,500.00)	\$0.00	Contracted Services	
	\$38,895.12	(\$38,895.12)	\$0.00	Project Totals for 93006-0350000 - Rosedell - New Flex Classroom	
93006-0400000 - Santa Clarita - New Flex Classroom					
Gonzalez Goodale Architects	\$2,025.00	(\$2,025.00)	\$0.00	Architect Fees	
Koury Engineering & Testing	\$7,733.34	(\$7,733.34)	\$0.00	Testing & Surveys	
Placeworks, Inc.	\$3,048.50	(\$3,048.50)	\$0.00	CEQA Consultant	
PSOMAS	\$38,500.00	(\$38,500.00)	\$0.00	Contracted Services	
Verde Design Inc	\$0.00	\$0.00	\$0.00	Landscape Designer	
	\$51,306.84	(\$51,306.84)	\$0.00	Project Totals for 93006-0400000 - Santa Clarita - New Flex Classroom	
		93006-0450000 -	Charles Helmers	- New Flex Classroom	
PSOMAS	\$39,000.00	(\$39,000.00)	\$0.00	Contracted Services	
	\$39,000.00	(\$39,000.00)	\$0.00	Project Totals for 93006-0450000 - Charles Helmers - New Flex Classroom	
		93006-0500000	- Skyblue Mesa -	New Flex Classroom	
PSOMAS	\$35,500.00	(\$35,500.00)	\$0.00		
	\$35,500.00	(\$35,500.00)	\$0.00	Project Totals for 93006-0500000 - Skyblue Mesa - New Flex Classroom	
		93006-070000	00 - North Park - N	lew Flex Classroom	
PSOMAS	\$42,000.00	(\$42,000.00)	\$0.00	Contracted Services	
	\$42,000.00	(\$42,000.00)	\$0.00	Project Totals for 93006-0700000 - North Park - New Flex Classroom	
		93006-075000	00 - Bridgeport - N	lew Flex Classroom	
PSOMAS	\$39,000.00	(\$39,000.00)	\$0.00	Contracted Services	
	\$39,000.00	(\$39,000.00)	\$0.00	Project Totals for 93006-0750000 - Bridgeport - New Flex Classroom	
93006-0800000 - Tesoro - New Flex Classroom					
PSOMAS	\$36,000.00	(\$36,000.00)	\$0.00	Contracted Services	
	\$36,000.00	(\$36,000.00)	\$0.00	Project Totals for 93006-0800000 - Tesoro - New Flex Classroom	
	9300	08-0200000 - High	lands - Asphalt C	oncrete Pavement (Parking)	
Mission Paving and Sealing, Inc	\$52,518.00	\$0.00		Paving & Sealing	
	\$52,518.00	\$0.00	\$52,518.00	Project Totals for 93008-0200000 - Highlands - Asphalt Concrete Pavement (Parking)	

93008-0250000 - Mountainview - Asphalt Concrete Pavement (Parking)

Encumbrances, Expenses and Current Liabilities

VENDOR	ENCUMBRANCE	EXPENDITURE	BALANCE	DESCRIPTION
Mission Paving and Sealing, Inc	\$24,996.00	(\$24,996.00)	\$0.00	Paving & Sealing
	\$24,996.00	(\$24,996.00)	\$0.00	Project Totals for 93008-0250000 - Mountainview - Asphalt Concrete Pavement (Parking)

93008-0300000 - Rio Vista - Asphalt Concrete Pavement (Parking)

Mission Paving and Sealing, Inc	\$13,770.00	(\$13,770.00)	\$0.00	Paving & Sealing
	\$13,770.00	(\$13,770.00)	\$0.00	Project Totals for 93008-0300000 - Rio Vista - Asphalt Concrete Pavement (Parking)

93008-0400000 - Santa Clarita - Asphalt Concrete Pavement (Parking

Golden State Labor Compliance	\$5,070.00	(\$5,070.00)	\$0.00	Contracted Services
Knowland Construction Services	\$7,522.50	(\$7,522.50)	\$0.00	DSA Inspector
Nv5 West, Inc	\$5,344.00	(\$1,019.00)	\$4,325.00	Other Construction Costs
PSOMAS	\$18,744.00	(\$18,744.00)	\$0.00	Contracted Services
R.C. Becker & Son, Inc.	\$319,356.94	(\$253,176.37)	\$66,180.57	Land Improvements
	\$356,037.44	(\$285,531.87)	\$70,505.57	Project Totals for 93008-0400000 - Santa Clarita - Asphalt Concrete Pavement (Parking

93008-0450000 - Charles Helmers - Asphalt Concrete Pavement (Parki

Mission Paving and Sealing, Inc	\$9,110.00	(\$9,110.00)	\$0.00	Paving & Sealing
	\$9,110.00	(\$9,110.00)	\$0.00	Project Totals for 93008-0450000 - Charles Helmers - Asphalt Concrete Pavement (Parki

93009-0070000 - Maintenance & Operations - Roof Replacement

Affordable Inspections	\$975.00	(\$975.00)	\$0.00	Inspection Costs
National Roofing Consultants, Inc.	\$5,450.00	(\$5,450.00)	\$0.00	Roofing Consultants
Rey-Crest Construction	\$94,100.00	(\$94,100.00)	\$0.00	Roofing & Waterproofing Installer
	\$100,525.00	(\$100,525.00)	\$0.00	Project Totals for 93009-0070000 - Maintenance & Operations - Roof Replacement

93009-0250000 - Mountainview - Roof Replacement

				·
Affordable Inspections	\$8,550.00	(\$8,550.00)	\$0.00	Inspection Costs
ARC Document Solutions, Llc	\$22.94	(\$22.94)	\$0.00	Contracted Services
Golden State Labor Compliance	\$6,121.50	(\$6,121.50)	\$0.00	Contracted Services
National Roofing Consultants, Inc.	\$26,825.00	(\$26,825.00)	\$0.00	Roofing Consultants
Pacific Mechanical Service, Inc.	\$8,000.00	(\$8,000.00)	\$0.00	HVAC
Pacific Single Ply Inc.	\$995,623.00	(\$995,623.00)	\$0.00	Roofing Contractor
Plumbing Authority	\$822.00	(\$822.00)	\$0.00	Plumbing Costs
Signal Multimedia	\$2,785.40	(\$2,785.40)	\$0.00	Advertising
	\$1,048,749.84	(\$1,048,749.84)	\$0.00	Project Totals for 93009-0250000 - Mountainview - Roof Replacement

93013-0200000 - Highlands - Flooring

-				
Floor Connection, Inc.	\$25,133.50	(\$17,278.78)	\$7,854.72	Flooring Costs
	\$25,133.50	(\$17,278.78)	\$7,854.72	Project Totals for 93013-0200000 - Highlands - Flooring

		Encumbra	nces, Expenses and (Current Liabilities
VENDOR	ENCUMBRANCE	EXPENDITURE	BALANCE	DESCRIPTION
		93013-04	100000 - Santa Cla	arita - Flooring
Floor Connection, Inc.	\$41,648.27	(\$35,998.62)	\$5,649.65	Flooring Costs
·	\$41,648.27	(\$35,998.62)	\$5,649.65	Project Totals for 93013-0400000 - Santa Clarita - Flooring
	020	042 0450000 Ch	orlog Holmore I II	oper/Lower Pods Flooring
Floor Composition Inc.	\$28,217.40		-	
Floor Connection, Inc. Reliable Floor Covering, Inc.	\$28,217.40	(\$28,217.40)	\$0.00	<u> </u>
Reliable Floor Covering, Inc.	\$27,282.00 \$55,499.40	(\$27,282.00) (\$55,499.40)	\$0.00	Project Totals for 93013-0450000 - Charles Helmers - Upper/Lower Pods Flooring
	\$55,499.40	(\$55,499.40)	\$0.00	Project Totals for 95015-0450000 - Charles Heiliters - Opper/Lower Pous Flooring
		93013-05	00000 - Skyblue N	llesa - Flooring
Floor Connection, Inc.	\$32,872.45	(\$32,872.45)	\$0.00	Flooring Costs
	\$32,872.45	(\$32,872.45)	\$0.00	Project Totals for 93013-0500000 - Skyblue Mesa - Flooring
		93013-05	50000 - James Fo	ester - Flooring
Floor Connection, Inc.	\$6,270.68	\$0.00	\$6,270.68	
,	\$6,270.68	\$0.00	\$6,270.68	Project Totals for 93013-0550000 - James Foster - Flooring
Floor Connection Inc.	\$172,502.57		7700000 - North Pa	
Floor Connection, Inc.	\$172,502.57 \$172,502.57	(\$111,775.67) (\$111,775.67)	, ,	Project Totals for 93013-0700000 - North Park - Flooring
		93013-075000	00 - Bridgeport - E	Building A Flooring
Floor Connection, Inc.	\$170,679.60	(\$160,264.36)	\$10,415.24	•
Reliable Floor Covering, Inc.	\$47,292.00	(\$47,292.00)	\$0.00	Flooring Costs
	\$217,971.60	(\$207,556.36)	\$10,415.24	Project Totals for 93013-0750000 - Bridgeport - Building A Flooring
	9301	5-0070000 - Maint	enance & Operat	ions - Interior/Exterior Paint
Cali Painting Inc.	\$31,800.00	(\$31,800.00)	\$0.00	Painting Contractor
	\$31,800.00	(\$31,800.00)	\$0.00	Project Totals for 93015-0070000 - Maintenance & Operations - Interior/Exterior Paint
		93015-035000	00 - Rosedell - Inte	erior/Exterior Paint
Cali Painting Inc.	\$47,200.00	(\$47,200.00)	\$0.00	Painting Contractor
Prime Painting Contractors, Inc.	\$14,890.00	(\$14,890.00)	\$0.00	Painting Contractor
	\$62,090.00	(\$62,090.00)	\$0.00	Project Totals for 93015-0350000 - Rosedell - Interior/Exterior Paint
		93015-0400000	- Santa Clarita - I	nterior/Exterior Paint
Cali Painting Inc.	\$23,800.00	(\$23,800.00)	\$0.00	Painting Contractor
Mariscal Painting	\$4,200.00	(\$4,200.00)	\$0.00	
Prime Painting Contractors, Inc.	\$13,800.00	(\$13,800.00)	\$0.00	Painting Contractor
		. ,		

Encumbrances, Expenses and Current Liabilities						
VENDOR	ENCUMBRANCE	EXPENDITURE	BALANCE	DESCRIPTION		
	\$41,800.00	(\$41,800.00)	\$0.00	Project Totals for 93015-0400000 - Santa Clarita - Interior/Exterior Paint		
93015-0500000 - Skyblue Mesa - Interior/Exterior Paint						
Prime Painting Contractors, Inc.	\$53,000.00	(\$53,000.00)	\$0.00	Painting Contractor		
	\$53,000.00	(\$53,000.00)	\$0.00	Project Totals for 93015-0500000 - Skyblue Mesa - Interior/Exterior Paint		
93015-0550000 - James Foster - Interior/Exterior Paint						
Mariscal Painting	\$54,600.00	(\$54,600.00)	\$0.00	Painting Contractor		
	\$54,600.00	(\$54,600.00)	\$0.00	Project Totals for 93015-0550000 - James Foster - Interior/Exterior Paint		
		93015-070000	00 - North Park - In	terior/Exterior Paint		
Dave Bang Associates, Inc. Of California	\$12,750.00	\$0.00	\$12,750.00	70		
Mariscal Painting	\$700.00	\$0.00	\$700.00	Painting Contractor		
	\$13,450.00	\$0.00	\$13,450.00	Project Totals for 93015-0700000 - North Park - Interior/Exterior Paint		
		93015-075000	00 - Bridgeport - In	terior/Exterior Paint		
ARC Document Solutions, Llc	\$82.52	(\$82.52)	\$0.00	Contracted Services		
Mariscal Painting	\$8,300.00	(\$8,300.00)	\$0.00	Painting Contractor		
Signal Multimedia	\$1,646.20	(\$1,646.20)	\$0.00	Advertising		
US National Corp	\$111,000.00	\$0.00	\$111,000.00	Painting Contractor		
	\$121,028.72	(\$10,028.72)	\$111,000.00	Project Totals for 93015-0750000 - Bridgeport - Interior/Exterior Paint		
	93031	-0250000 - Mount	ainview - Replace	Exterior Door Locks & Hardw		
Dan Lyman Construction, Inc.	\$102,500.00	(\$102,500.00)	\$0.00	Door and Door Lock Installer		
	\$102,500.00	(\$102,500.00)	\$0.00	Project Totals for 93031-0250000 - Mountainview - Replace Exterior Door Locks & Hardw		
93033-0700000 - North Park - Vinyl Wall Fabric replacement						
Excel Acoustics	\$27,533.00	(\$27,533.00)	\$0.00			
	\$27,533.00	(\$27,533.00)	\$0.00	Project Totals for 93033-0700000 - North Park - Vinyl Wall Fabric replacement		
93035-0350000 - Rosedell - Classroom Building Addition						
HMC Architects, Inc	\$644,998.00	(\$17,701.04)	\$627,296.96	Architect Fees		
	\$644,998.00	(\$17,701.04)	\$627,296.96	Project Totals for 93035-0350000 - Rosedell - Classroom Building Addition		
	93	035-0450000 - Cha	arles Helmers - Cla	assroom Building Addition		
ARC Document Solutions, Llc	\$245.28	(\$245.28)	\$0.00	Contracted Services		
Placeworks, Inc.	\$7,321.00	\$0.00	\$7,321.00	CEQA Consultant		

\$372,839.72

Architect Fees

\$380,160.72 Project Totals for 93035-0450000 - Charles Helmers - Classroom Building Addition

(\$39,663.80)

(\$39,909.08)

\$412,503.52

\$420,069.80

SGH Architects, Inc.

Encumbrances, Expenses and Current Liabilities

ENCUMBRANCE	EXPENDITURE	BALANCE	DESCRIPTION				
9	3035-0650000 - PI	um Canyon - Clas	sroom Building Addition				
ARC Document Solutions, Llc \$2,206.11 (\$2,206.11) \$0.00 Contracted Services							
\$6,607.03	\$0.00	\$6,607.03	Playground Equipment				
\$10,000.00	(\$4,440.00)	\$5,560.00	Scheduling Services				
\$3,554.00	(\$3,554.00)	\$0.00	Contracted Services				
\$377,184.20	(\$136,285.26)	\$240,898.94	Architect Fees				
\$39,440.00	(\$39,440.00)	\$0.00	DSA Inspector				
\$1,194.00	\$0.00	\$1,194.00	Testing & Surveys				
\$63,497.00	(\$10,888.75)	\$52,608.25	Other Construction Costs				
\$100.00	(\$100.00)	\$0.00	Fire Protection				
\$19,836.00	(\$5,244.00)	\$14,592.00	Commissioning Consultant				
\$9,985,800.00	(\$942,497.11)	\$9,043,302.89	General Contractor				
\$10,509,418.34	(\$1,144,655.23)	\$9,364,763.11	Project Totals for 93035-0650000 - Plum Canyon - Classroom Building Addition				
	\$2,206.11 \$6,607.03 \$10,000.00 \$3,554.00 \$377,184.20 \$39,440.00 \$1,194.00 \$63,497.00 \$100.00 \$19,836.00 \$9,985,800.00	93035-0650000 - Pl \$2,206.11	93035-0650000 - Plum Canyon - Clas \$2,206.11				

93036-0200000 - Highlands - Modernize Existing Permanent Buildings

HMC Architects, Inc	\$340,600.00	\$0.00	\$340,600.00	Architect Fees
	\$340,600.00	\$0.00	\$340,600.00	Project Totals for 93036-0200000 - Highlands - Modernize Existing Permanent Buildings

93038-0100000 - Cedarcreek - New Multipurpose Building

ARC Document Solutions, Llc	\$129.29	(\$129.29)	\$0.00	Contracted Services
California Geological Survey	\$5,400.00	(\$5,400.00)	\$0.00	Other Construction Costs
County Of Los Angeles	\$1,530.00	(\$1,530.00)	\$0.00	Permits & Fees
Division Of The State Architect	\$112,360.00	(\$112,360.00)	\$0.00	Plan Check Fees
Fire Ace Inc	\$350.00	(\$350.00)	\$0.00	Fire Protection
Placeworks, Inc.	\$8,220.00	(\$6,097.00)	\$2,123.00	CEQA Consultant
PSOMAS	\$1,800.00	\$0.00	\$1,800.00	Contracted Services
RMA Geoscience	\$0.00	\$0.00	\$0.00	Geotechnical Costs
RMA Group	\$26,785.00	(\$26,785.00)	\$0.00	Geotechnical Services Consultant
SGH Architects, Inc.	\$480,720.00	(\$179,306.25)	\$301,413.75	Architect Fees
	\$637,294.29	(\$331,957.54)	\$305,336.75	Project Totals for 93038-0100000 - Cedarcreek - New Multipurpose Building

98301-0000000 - Charles Helmers - HVAC/Roof/Fire Alarm

Balfour Beatty Construction	\$3,406,300.41	(\$3,406,300.41)	\$0.00	Construction Costs
Bowie, Arneson, Wiles & Giannone	\$13,497.75	(\$13,497.75)	\$0.00	Legal/Auditors
Ca Department Of Education	\$1,680.00	(\$1,680.00)	\$0.00	Plan Check Fees
Carmichael-Kemp	\$272,236.11	(\$272,236.11)	\$0.00	Architect Fees
Division Of The State Architect	\$27,895.80	(\$27,895.80)	\$0.00	Plan Check Fees
Machado Environmental	\$0.00	\$0.00	\$0.00	Environmental Costs
McCarthy Inspection Services, Inc	\$82,041.33	(\$82,041.33)	(\$0.00)	DSA Inspector
Nv5 West, Inc	\$5,168.50	(\$5,168.50)	\$0.00	Other Construction Costs

VENDOR	ENCUMBRANCE	EXPENDITURE	BALANCE	DESCRIPTION
Office Depot	\$0.00	\$0.00	\$0.00	Materials and Supplies
Reliable Floor Covering, Inc.	\$0.00	\$0.00	\$0.00	Flooring Costs
Santa Clarita Valley School Food Service	\$0.00	\$0.00	\$0.00	Contracted Services
	\$3,808,819.90	(\$3,808,819.90)	\$0.00	Project Totals for 98301-0000000 - Charles Helmers - HVAC/Roof/Fire Alarm

Salaries & Benefits - Measure EE Staff

CALPERS	\$35,112.01	(\$35,112.01)	\$0.00	District Support Costs
Keenan & Associates	\$349.92	(\$349.92)	\$0.00	District Support Costs
Metropolitan Life Ins. Co.	\$487.37	(\$487.37)	\$0.00	District Support Costs
SIRMA III	\$13,619.31	(\$13,619.31)	\$0.00	District Support Costs
Standard Insurance Co	\$3,146.56	(\$3,146.56)	\$0.00	District Support Costs
State of California	\$112.96	(\$112.96)	\$0.00	District Support Costs
S.U.S.D.	\$1,243,734.92	(\$1,243,734.92)	\$0.00	District Support Costs
	\$1,296,563.05	(\$1,296,563.05)	\$0.00	Project Totals for Salaries & Benefits - Measure EE Staff

\$35,301,373.25	(\$21,888,833.43)	\$13,412,539.82	District Grand Totals for Saugus Union School District (for selected data)